Specialized Purchasing Consultants 1491 East Side River Road Dummer, NH 03588 (800)750-1538



FY22 Annual Report

With FY23 Projections

Michele Grant RSU 12 - Sheepscot Valley 665 Patricktown Road Suite 2 Somerville, ME 04348



Specialized Purchasing Consultants Inc. Serving Maine, New Hampshire & Vermont since 1988

September 2022

Michele Grant RSU 12 - Sheepscot Valley 665 Patricktown Road Suite 2 Somerville, ME 04348

Dear Michele:

Specialized Purchasing Consultants is pleased to present your FY22 Annual Report, taking a look at where we are in recovering from the pandemic restrictions and changes, and looking ahead to continued cost savings and recommendations to maintain your equipment and ensure your vendors are giving the best service possible.

The past few years were unprecedented with the restrictions brought on by the pandemic, and this year was no exception. Because of the delays brought on by the pandemic we chose to submit our copier bid in February rather than wait until March/April. This proved to be a good move for many reasons.

The industry continues to experience major backorder issues on equipment, something we've not had to deal with in years past. Bidding early meant boards could approve results and orders could be placed early. We were also able to lock in new service and supply pricing for existing equipment while orders were delayed so as not to disrupt budgets already established for the new fiscal year based on upgrading equipment.

Even after our bids were received and awarded, though, one major vendor wanted to increase their pricing because of the increased inflation rate that took place after the bid process. We were able to negotiate with them and hold the pricing we received back in February. Again, starting the bid process early proved to be a positive move.

Finally, while the industry experienced an over 9% inflation rate, SPC was able to continue to hold down service and supply costs for all of our clients because of SPC's allowable CPC increase cap of 5%.

As always, we are grateful for your continued confidence in the services SPC provides and in our efforts to secure better pricing on equipment, service and supplies than can be obtained independently. We look forward to working with you another year and into the future.

Sincerely,

Skip Tilton President

"Protecting Your Copier Interests"

Skip Tilton President

Corporate Office: 1491 East Side River Road Dummer, NH 03588 (800) 750-1538

VISIT US ON THE WEB: www.spccopypro.com

TABLE OF CONTENTS

Meet Your Team
SPC Timeline
Equipment Health Status \ldots
Compare Present vs Proposed
Non Contracted Devices
Bar Chart - Annual Black Volume By Location
Bar Chart - Annual Black Volume Overall
Average Student to Copy Usage - Black
Industry Average Copies per Student - Black
Bar Chart - Annual Color Volume By Location
Bar Chart - Annual Color Volume Overall
Average Student to Copy Usage - Color
Industry Average Copies per Student - Color
Color-to-Total Volume Comparison
Equipment Usage & Recommendations.
SPC Service & Supply Cost Savings
Projected Equipment Cost by Building Black
SPC Upgrades for 2022
Projected Equipment Cost by Building Color
Service & Supply Usage Profile by Vendor Black
Service & Supply Usage Profile by Vendor Color
Leased/Owned Equipment Details
Leased Equipment
Owned Equipment
STARDoc User Names
Benefits of Partnering With SPC - Clients
Benefits of Partnering With SPC - Vendors
STARDoc Features
New Vendor Categories
Warranty & Relief Fund

MEET YOUR TEAM

Skip Tilton, President Billie Jo Tilton, Vice President



As co-founders of SPC, we are very proud of our team of professionals. The concept of group purchasing to save millions has grown since 1988 into providing over 16 different managerial services that increase reliability and extend the life of your equipment. However, none of this would have been possible without the loyalty of our clients, many of whom we have assisted for more than 20 years! Together, we have realized the lowest prices possible while improving the quality of your service and equipment. We have also been able to find ways to increase your equipment reliability, monitor and track usage variations throughout the year, and keep your costs under control.



Alex Webster Operations, Marketing & IT Manager

Alex is involved in every aspect of SPC. He actively seeks to improve the cooperative bid process and is continually seeking to improve the buying power in New England. Alex organizes and prepares the bids for new and existing clients, tabulates the results, and presents them to our clients. He also maintains our office equipment and utilizes the latest technology to maintain STARDoc and FM Audit so our clients always have access to valuable information on their equipment.

Pam Weed **Client-Vendor Relations**

Pam helps maintain a good relationship between clients and vendors, overseeing warranty complaints and replacements, equipment upgrades and changes, end-of-year meter collection and billing, and Annual Reports. Pam also assists with marketing SPC services.

Heidi assists with bookkeeping and billing for both

clients and vendors, processing payments, contact





Kelly is a valuable asset to the SPC Finance Department. Her versatility in managing various aspects of accounting, lease documentation, and service and supply contracts benefits her team and the clients she works with.



Sue Pennev Administrative & Finance Manager

Sue coordinates and oversees all billing, leases, and contracts. Her decades of financial expertise benefit the Billing Team by her attention to detail and ability to prioritize to ensure accuracy and timeliness of all finance projects.

information updates, and other office support.

Heidi Tilton

Office Support

Robert Dutil Information Technology

Bob keeps SPC running by maintaining and updating database processes as well as assisting in updates to SPC's STARDoc website and the creation of code to create the many reports SPC generates to give you the accurate information of your usage.





Jamin Tilton **Operations Support**

Jamin plays a vital role in ensuring equipment surveys, installations, and trades go smoothly, coordinating with clients and vendors and maintaining a schedule that is beneficial for all. Jamin also assists Alex in many technical areas such as maintaining STARDoc and FM Audit as well as with computer maintenance.



SPC TIMELINE

1988 Specialized Purchasing Consultants opens its doors

• Began offering equipment at the sales representative's cost with continued cooperative buying power obtaining competitive rates on leases, equipment, and Service & Supply contracts.

1999 Improved Annual Report

- · Revised Annual Report format to include new charts and tables for more expansive usage and budget detail.
- Established Student Ratios.

2001 Meter Collection

• Began collecting meter reads directly from client and submitting to vendors via spreadsheet, providing more accurate and consistent billing.

2002 Bond Counsel Review

 Added Bond Counsel Review to ensure any and all funding sources provided legal documentation to meet State statutes and regulations.

2003 Bond Counsel Review of Contracts and Warranties

- Service & Supply Contracts revised to reflect SPC's commitment to managing a client's account for five years while allowing the client a 30-day cancel option.
- Warranty revised to protect equipment, guaranteeing service or replacement at no charge, even if a vendor goes out of business.

2012 STARDoc and Simplified Billing Developed and Implemented

- Live Floor Plans: Allows IT administrators to move devices around on their own floor plans.
- STARDoc: Helps project out the end-of-year costs and potential overages.
- Simplified Billing: Designed to eliminate hundreds of invoices and condenses it down to 2 or 3 a year.

2013 STARDoc - Daily Tracking

• Meters gathered daily to track usage

2014 STARDoc - Monthly Audits

· Users can see a monthly snapshot of current usage and estimated projections

2015 STARDoc - Mapping Options and Asset Management

- Allows mapping of other IT devices (Wireless Access Points, IP Cameras, Projectors, VoIP Phones, etc.)
- IT Asset Management tracks all IT purchases, warranty expirations, etc.

SPC TIMELINE (Continued)

2018 STARDoc - Improved Pinpointing of Budget and Communications

- Improved pinpointing of machines projected to go over budget
- Facilitate communication with your vendor's service manager
- Request service history on any given printer or copier

2019 STARDoc – Service Histories, Chromebook Bid

- · Mandatory annual fleet service history: Provides data on the overall reliability of the fleet.
- SPC's Chromebook bid allowed organizations to piggyback off our cooperative pricing. Many schools like SAU 67 Bow and SAU 57 Salem benefited from this pricing.
- Five-Year Fleet Management (FYFM): Projecting out five-year costs for all equipment based on current and past usage.

2020 Mock Bids - Warranty and Relief Fund

- Mock Bids: allows us to show where a client's pricing would come in without having to go out to bid. This allows them to buy off an existing bid, thus saving time and money.
- Warranty and Relief Fund: Due to the pandemic, there are serious upheavals in the industry. In an effort to cushion our clients, this fund was established. For more information, see the last page of the Annual Report.

2021 Vendor Services and Warranty Relief Equipment

- Vendor Bid Portal allows vendors to electronically submit bids, ensuring accuracy and saving time when calculating bid results for presentation.
- Premier Vendors Classification notes which vendors are not only cooperative to SPC bids but who demonstrate willingness to support SPC's processes before, during, and after the bid.
- Warranty Relief Equipment Base: Premier Vendors will have access to SPC-traded high-quality, low-meter machines. For more information, see the last page of the Annual Report.

2022 Vendor Bid

- Put bid out in February instead of late spring.
- This early bidding saved clients thousands due to inflation and price increases that took place after bid pricing was locked in, preventing higher rates to our clients.
- This also allowed for early ordering to accommodate backorders.
- We were also able to lock in bid rates for existing equipment until new equipment could be installed after the start of the new fiscal year.

2023 SPC Roadmap

• STARDoc Upgrade: Process is in place to give STARDoc a more modern facelift.

EQUIPMENT HEALTH STATUS

Total Number of Machines		35
Total Black Photocopiers & MFPs:	19	
Total Color Photocopiers & MFPs:	6	
Total Black Network Printers:	10	
Total Color Network Printers:	0	
Total Removed From Service:	0	
# of Units Not in Use for FY22		1
# of Units OFF Warranty**		0
# of Units Approaching End of Warranty		0
# of Units Overused		0
# of Units Underused		0
Contract Commencement Date	08/01/2019	
All Warranties and Service Contracts Expire	06/30/2025	
# of Annual Payments Left on Lease	2	

**NOTE: When a machine goes off warranty, it does not mean that the service contract expires. It simply means that if a replacement machine becomes necessary, it may not be at "no charge."

Dear Michele,

Despite increased inflation and a continued backlog of orders – unprecedented in SPC history – SPC managed to maintain the buying power we established three decades ago and keep equipment and service & supply pricing lower than anything found in the industry.

Because equipment continues to be backordered, SPC will again put our equipment bid out to our vendors in February of 2023 rather than wait until April or May. This allows SPC to lock in low pricing before increases take effect, for vendors to get orders placed early, and for client budgets to be planned for the new fiscal year.

Your last lease payment will be made on 8/1/2024. We recommend you consider an equipment upgrade commencing on August 2, 2024 with your first lease payment being due 8/1/2025. We believe your current service & supply pricing can be lowered and it could result in a savings of color costs alone of about \$6,420.35 over a five-year period.

A specific concern is your Color usage. Currently, your district averages 258 copies per student while the industry average is 243 (See pages 13 & 14). This is 6% higher than the industry. In 2020 & 2021, SPC aggressively started to add PaperCut in an effort to successfully bring color usage under control. We are able to do this without adding to your overall budget (See page 31).

We can discuss this and other concerns at our meeting. Sincerely,

Skip

E 665 P So Five-Year Basis begi Copi	1 12 – Sheepscot Valley Belinda Waterhouse Patricktown Road Suite 2 omerville, ME 04348 inning with the 2019/2020 Fiscal Year ies-per-Year: 2,691,592 ed Recommendations as of 7/1/2019				
PRESENT SITUATION	PROPOSED SITUATION				
1) Guarantees on Photocopiers One Year	1) Guarantees for both New, Recons & Used Photo'sFive+ Years				
2) Annual Price Ceilings Left One Year 2) 5% or CPI Annual Ceilings, whichever is less Five+ Years					
3) High Volume Console Units with 3 Million plus11	3) High Volume Console Units with 3 Million plus18				
4) Units to be Traded 37	4) Replaced 32 New				
5) Photocopiers20	5) Photocopiers20 with Secure Print/Confidential Mailbox				
6) Color Photocopiers6	6) Color Photocopiers 6				
7) MFP's 5	7) MFP's 5				
8) Printers 12	8) Printers7				
Total number of Units 37	Total number of Units32 closing out 5 due to consolidation				
9) Duplex's 36	9) Duplex's 32				
10) Finisher's 19	10) Finisher's 20				

Overall Description of Equipment Fleet:

Presently, you have <u>Three different Manufacturers & Twelve different Models</u> of Low end Network Printers. The new arrangement will shift to one manufacturer with one Vendor servicing everything. This will greatly reduce cost and improve reliability. In addition, we will implement google cloud print on all devices that will continue to cut back on your overall printing.

Capital:

Presently, you have one municipal lease that will be paid off on July 1st, 2019. With the new arrangement, you will again have one 'municipal' master lease at 3.95% interest. Your first of five annual lease payments will be due on August 1st 2019.

Service & Supplies:

Considering all your consumable cost centers including service you are averaging **\$0.004270 for black and \$0.048862 for Color**. The new contract will come in at a CPC of **\$0.003478 for Black and \$0.04329 for Color**.

Vendor Packages:

SPC will bring you multiple different vendor combinations, matching up the best technology available to meet your needs. We would like to highlight the most qualified bids combination for your School District.

	Cost Center	Present	<u>A-Copi (All New)</u>	<u>A-Copi (5 Payments, All New)</u>
1.	Service & Supplies Color Photo only	\$8,680.79	\$7,690.81	\$7,690.81
2.	Service & Supplies Black Photo only	\$10,733.65	\$8,743.47	\$8,743.47
3.	Annual Muni Lease	\$36,164.74	\$29,020.05	\$36,876.22
4.	Forced Upgrades (#8 Owned Units)	\$6,900.00	\$00.00	<u>\$00.00</u>
	Totals	\$62,479.18	\$45,524.98	\$53,310.50

The successful bidders will have a blanket servicing contract that includes all consumables excluding only staples and paper for all of the equipment that is under their factory authorized ability to service. They will provide one easy 'Cost per Copy' billing plan done twice a year in July & January with a reconciliation invoice in June. Your service contract will be fixed through **June 30th 2020.** A contract extension has been negotiated for four more years, which will have an annual price ceiling of five percent or CPI, whichever is less. You however, only commit funds for one-year at a time to the servicing vendor. And even this scenario allows you to upgrade, lowering the service costs, if it is to your advantage to go out to bid at any time. SPC will set up both the service- supply contracts and the warranty cards with the successful bidding vendors.

Security package: Hard Drive Wipes are included in these prices.

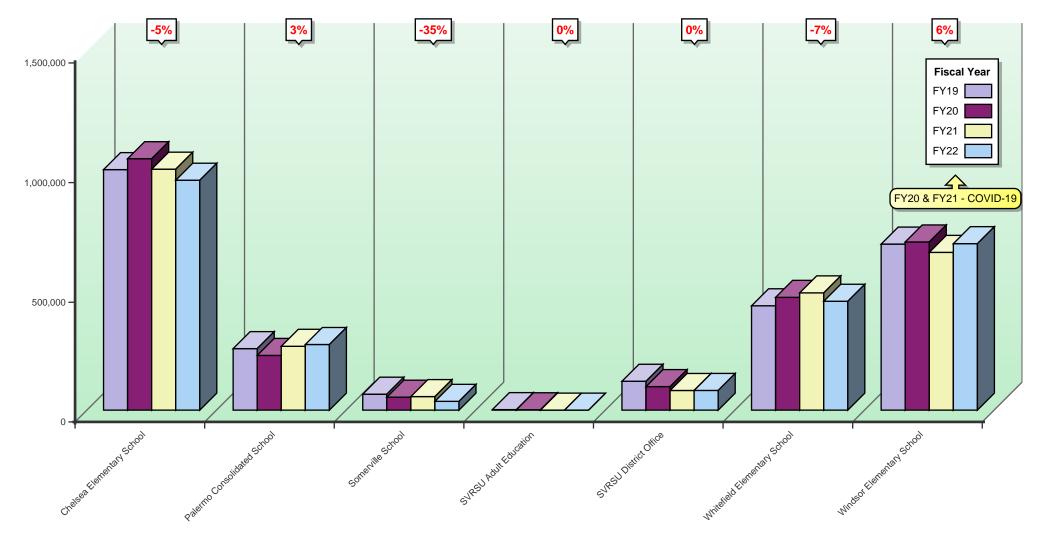
NON-CONTRACTED DEVICES

Make - Model	Serial Number	IP Address	Last Update
CANON TS3300 series	KMSH88873	10.30.0.215	2022-08-10 09:14:41

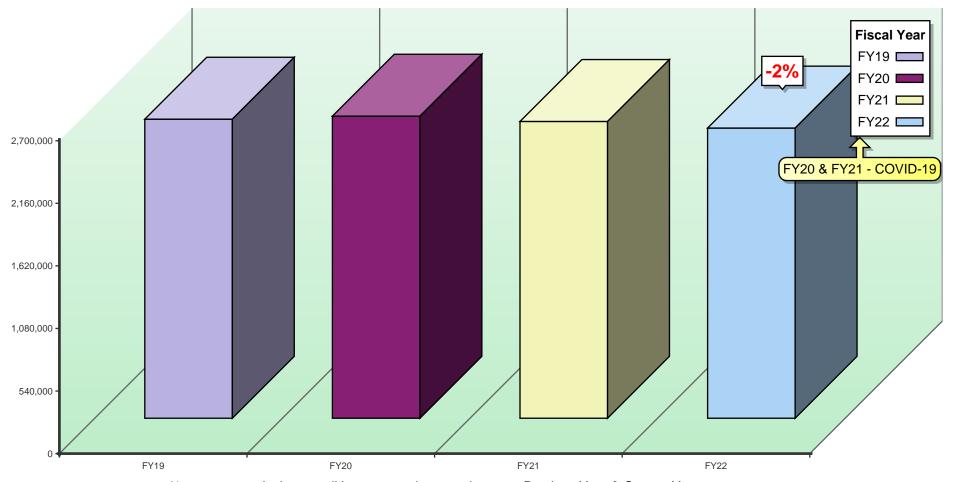
With your next upgrade, we highly recommend you incorporate these machines into your next contract. Depending on volume, this could result in significant cost savings. For example, in buying supplies on your own and having your in-house IT staff service them, a color laser device color cost can average as much as 25 cents per print, while our bids are coming in at less than 5 cents per print.

In addition, not including the usage on these machines can throw off your usage ratios shown on the next few pages, which can also affect your future budget planning.

ANNUAL BLACK VOLUME BY LOCATION



ANNUAL BLACK VOLUME OVERALL



% amount equals the overall increase or decrease between Previous Year & Current Year

AVERAGE STUDENT-TO-COPY USAGE - BLACK

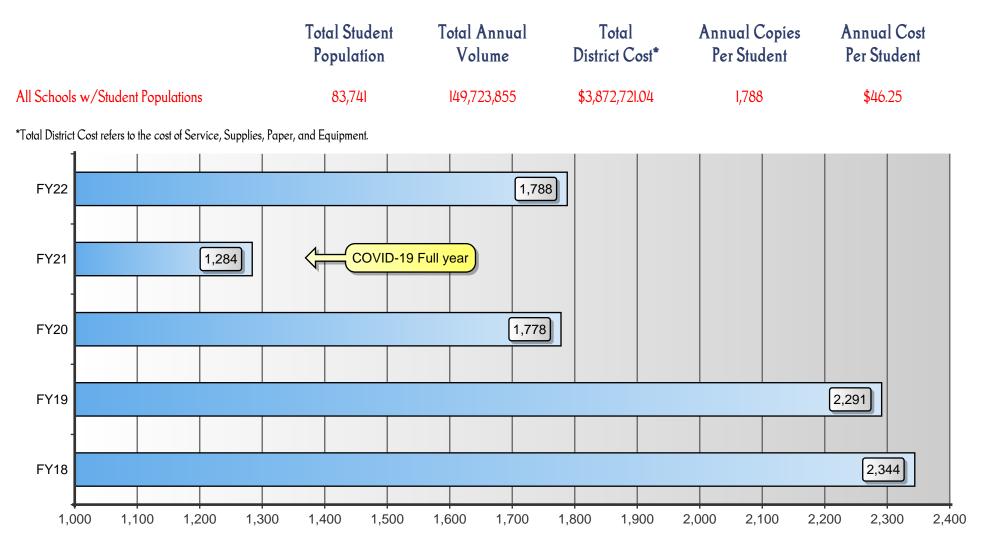
Using the projected costs by building as the basis, this table represents the projected average usage and cost per student for each building.

Building	Student Population	Annual Black Volume	Total School Cost*	Average Annual Black Prints Per Student	Average Annual Black Cost Per Student
Chelsea Elementary School	279	960,679	\$20,540.03	3,443	\$73.62
Palermo Consolidated School	130	274,201	\$5,906.30	2,109	\$45.43
Somerville School	14	36,668	\$783.31	2,619	\$55.95
SVRSU District Office	0	82,254	\$1,974.18	0	\$0.00
Whitefield Elementary School	166	454,890	\$9,933.63	2,740	\$59.84
Windsor Elementary School	308	695,593	\$14,996.77	2,258	\$48.69
Totals	897	2,504,285	\$54,134.21	2,792	\$60.35

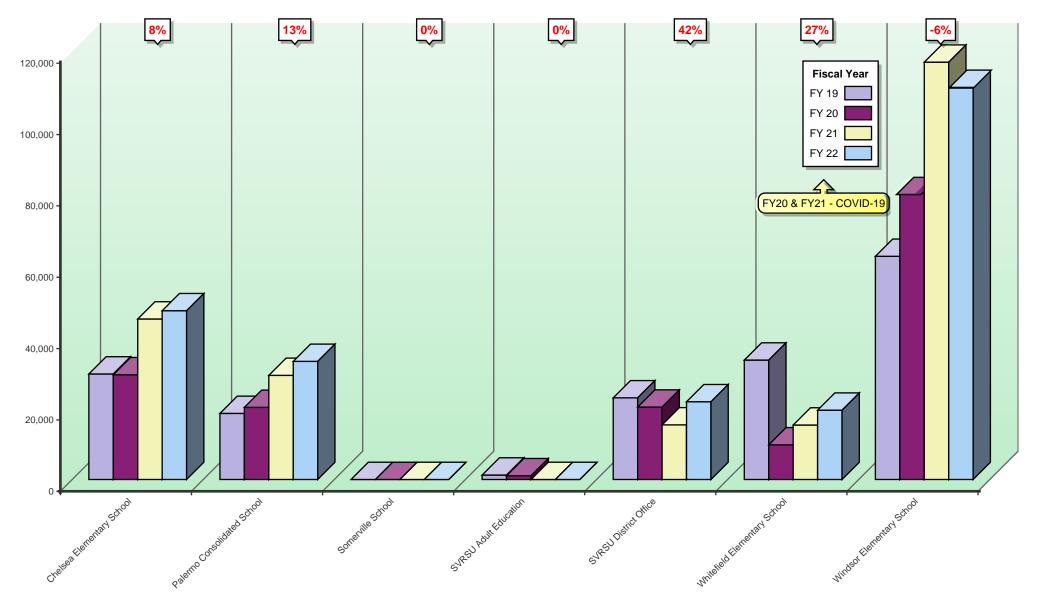
*Total School Cost refers to the cost of Service & Supplies, Paper, and Equipment. See Projected Equipment Costs by Building table later in this report.

INDUSTRY AVERAGE COPIES PER STUDENT - BLACK

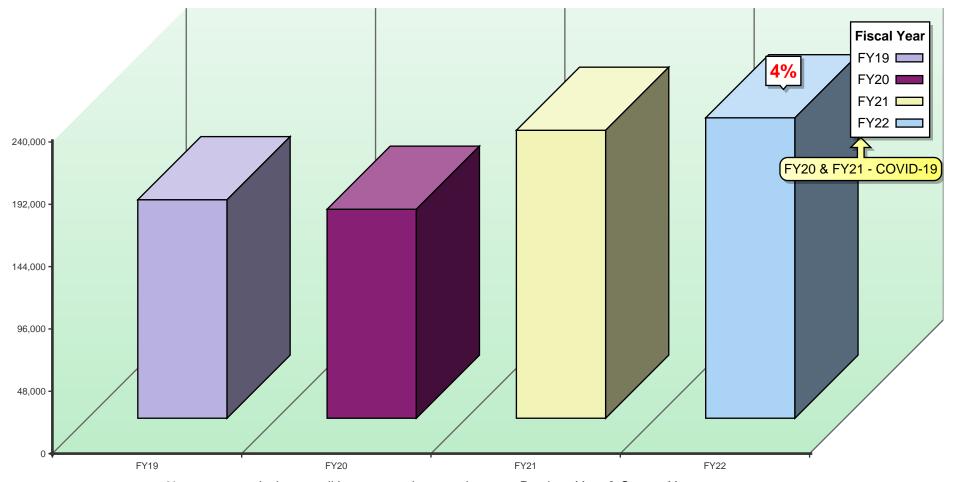
This is an SPC comparison contrasting your district with other client school districts throughout the states of Maine, New Hampshire, and Vermont. By comparing to the Average Student to Copy Usage, this will help you to set up future budgets if student populations increase or decrease within the district or if you plan to build an addition or a new school.



ANNUAL COLOR VOLUME BY LOCATION



ANNUAL COLOR VOLUME OVERALL



% amount equals the overall increase or decrease between Previous Year & Current Year

AVERAGE STUDENT-TO-COPY USAGE - COLOR

Using the projected costs by building as the basis, this table represents the projected average usage and cost per student for each building.

Building	Student Population	Annual Color Volume	Total School Cost*	Average Annual Color Prints Per Student	Average Annual Color Cost Per Student
Chelsea Elementary School	279	47,308	\$2,213.07	170	\$7.93
Palermo Consolidated School	130	33,112	\$1,548.98	255	\$11.92
Somerville School	14	0	\$0.00	0	\$0.00
SVRSU District Office	0	21,790	\$1,019.34	0	\$0.00
Whitefield Elementary School	166	19,434	\$909.12	117	\$5.48
Windsor Elementary School	308	109,720	\$5,132.70	356	\$16.66
Totals	897	231,364	\$10,823.21	258	\$12.07

*Total School Cost refers only to Service & Supplies as Paper and Equipment are included in the previous table for black prints.

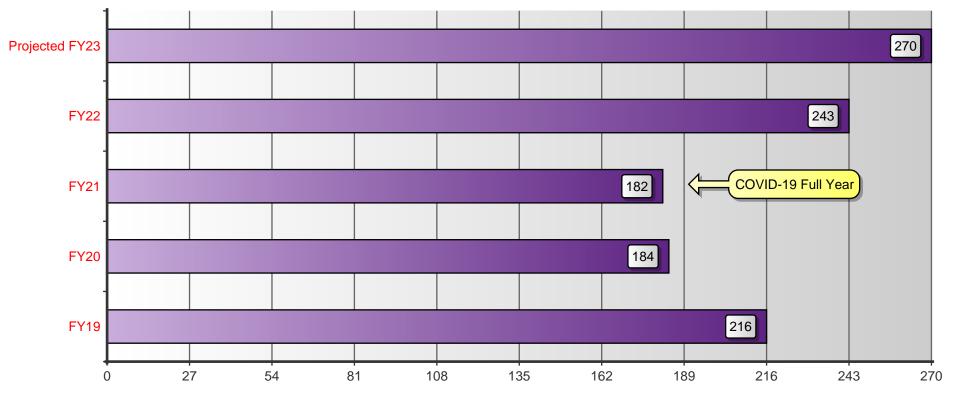
Note: STARDoc tool will flag any future high color usage. See page 43 of STARDoc Features. Current industry ratio averages 243 color prints per student per year. Your color volume this year averages 258 per student. Please contact our SPC technical team to provide training to your staff if your usage is too high.

INDUSTRY AVERAGE COPIES PER STUDENT - COLOR

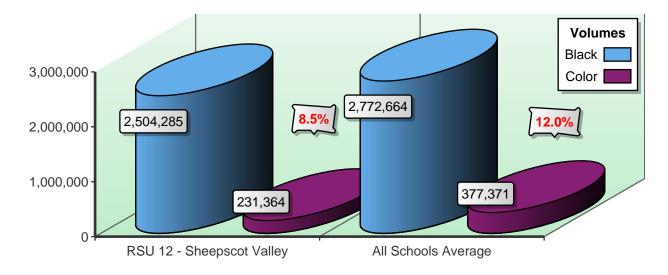
This is an SPC comparison contrasting your district with other client school districts throughout the states of Maine, New Hampshire, and Vermont. By comparing to the Average Student to Copy Usage, this will help you to set up future budgets if student populations increase or decrease within the district or if you plan to build an addition or a new school.

	Total Student	Total Annual	Total	Annual Copies	Annual Cost
	Population	Volume	District Cost*	Per Student	Per Student
All Schools w/Student Populations	83,741	20,378,027	\$929,875.30	243	\$II.IO

*Total District Cost refers to the cost of Service, Supplies, and Paper. Equipment is calculated only into the Black Volume.



COLOR-TO-TOTAL VOLUME COMPARISON



SPC Analysis

Despite the significant drop in color usage over the past two years, color usage has not only recovered, it has soared. FY22 increased average color usage by 33% over FY21. Obviously, some color printing is necessary, but if it is not properly monitored it could negatively impact your entire printing budget. The best time to financially achieve the color control goal is when you do your next upgrade. For that recommendation, please review the Equipment Health Status page.

SOLUTION: SPC has incorporated into our bids Right-Sized Print Management software that pinpoints the problematic locations and implements tailor-made software that controls your color printing. Instead of forcing the entire organization to change all printing habits, SPC focuses only on problematic locations.

EQUIPMENT USAGE & RECOMMENDATIONS

The usage analysis shown here provides an overview of the usage of each piece of equipment currently under contract and monitored by SPC.

M.L. M. 1.1 / C 1					Date of Last Upgrade: 08/02/2015
Make-Model / Speed Serial Number / Vendor ID Life Expectancy / Model Intro Date Equipment Type / Vendor	07/01/2021 Meter	06/30/2022 Meter	FY22 Annual Volume	Cost/Copy Annual Cost	Recommendations
Chelsea Elementary School					
Adult Ed					
Toshiba e-Studio 3515AC / 35 PPM CNEJ49683 / 9041	1,922	10,779	8,857	\$0.00329 \$29.14	None at this time.
750,000 / 01/2018 Color Photocopier / A-COPI	2,341	4,062	1,721	\$0.04455 \$76.67	
Cafeteria Office					
HP Laser Jet Pro M404dn / 40 PPM PHBB305357 / 8933	2,669	3,085	416	\$0.01094 \$4.55	None at this time.
750,000 / 07/2019 Black Network Printer / A-COPI	0	0	0	\$0.00000 \$0.00	
Downstairs Conf. Room					
Toshiba E-Studio 4518A / 45 PPM CZDJ50874 / 9036	30,356	35,007	4,651	\$0.00329 \$15.30	None at this time.
1,000,000 / 01/2018 Black Photocopier / A-COPI	0	0	0	\$0.00000 \$0.00	

Make-Model / Speed FY22 Serial Number / Vendor ID Life Expectancy / Model Intro Date 07/01/2021 06/30/2022 Annual Cost/Copy Equipment Type / Vendor Meter Meter Volume Annual Cost Recommendations Grades 3-5 Wing Work Room Toshiba E-Studio 6518A / 65 PPM 672,031 1,002,164 330,133 \$0.00329 None at this time. C2DJI5458 / 9042 \$1,086.14 4,000,000 / 01/2018 0 0 0 \$0.00000 Black Photocopier / A-COPI \$0.00 Grades K-2 Wing Work Room Toshiba E-Studio 6518A / 65 PPM 786,169 1,160,965 374,796 \$0.00329 None at this time. C2DJI5480 / 9043 \$1,233.08 4,000,000 / 01/2018 0 0 0 \$0.00000 Black Photocopier / A-COPI \$0.00 Library HP Laser Jet Pro M404dn / 40 PPM 9,815 10,649 834 \$0.01094 None at this time. PHBB305370 / 8931 \$9.12 750,000 / 07/2019 0 0 \$0.00000 0 Black Network Printer / A-COPI \$0.00 Main Office HP Laser Jet Pro M404dn / 40 PPM 970 \$0.01094 None at this time. 0 970 PHBB305360 / 8949 \$10.61 750,000 / 07/2019 0 0 0 \$0.00000 Black Network Printer / A-COPI \$0.00

Make-Model / Speed					RSU 12 - Sneepscot
Serial Number / Vendor ID			FY22		
Life Expectancy / Model Intro Date	07/01/2021	06/30/2022	Annual	Cost/Copy	
Equipment Type / Vendor	Meter	Meter	Volume	Annual Cost	Recommendations
Room 202 Hallway					
Toshiba E-Studio 6518A / 65 PPM	402,170	591,173	189,003	\$0.00329	None at this time.
C2DJI5487 / 9044				\$621.82	
4,000,000 / 01/2018	0	0	0	\$0.00000	
Black Photocopier / A-COPI				\$0.00	
Work Room					
Toshiba E-Studio 5516AC / 55 PPM	132,669	183,688	51,019	\$0.00329	None at this time.
CIJH10385 / 8961	,	,	,	\$167.85	
3,000,000 / 01/2018	71,768	117,355	45,587	\$0.04455	
Color Photocopier / A-COPI				\$2,030.90	
		Subtotal Black	960,679	\$3,177.62	
		Subtotal Color	47,308	\$2,107 <i>.</i> 57	

					R5012-	Sneepsco
Make-Model / Speed Serial Number / Vendor ID Life Expectancy / Model Intro Date Equipment Type / Vendor	07/01/2021 Meter	06/30/2022 Meter	FY22 Annual Volume	Cost/Copy Annual Cost	Recommendations	
Palermo Consolidated School						
Classroom 7						
HP Laser Jet Pro M404dn / 40 PPM PHBB305372 / 8932	5,301	8,371	3,070	\$0.01094 \$33.59	None at this time.	
750,000 / 07/2019	0	0	0	\$0.00000		
Black Network Printer/A-COPI				\$0.00		
Grades 5-8 Closet						
Toshiba E-Studio 4518A / 45 PPM	122,859	205,226	82,367	\$0.00329	None at this time.	
CZDJ50789 / 9039 1,000,000 / 01/2018	0	0	0	\$270.99 \$0.00000		
Black Photocopier / A-COPI				\$0.00		
Grades K-4 Hall						
Toshiba E-Studio 6518A / 65 PPM	223,995	340,467	116,472	\$0.00329	None at this time.	
C2DJI5488 / 9031	2			\$383.19		
4,000,000 / 01/2018 Black Photocopier / A-COPI	0	0	0	\$0.00000 \$0.00		
				φ0.00		
Main Office Hall						
Toshiba E-Studio 5516AC / 55 PPM C1JH10634 / 8962	126,447	195,742	69,295	\$0.00329 \$227.98	None at this time.	
3,000,000 / 01/2018	46,988	80,100	33,112	\$0.04455		
Color Photocopier / A-COPI				\$1,475.14		

Make-Model / Speed Serial Number / Vendor ID Life Expectancy / Model Intro Date Equipment Type / Vendor	07/01/2021 Meter	06/30/2022 Meter	FY22 Annual Volume	Cost/Copy Annual Cost	Recommendations
Room 5 Computer Lab					
Toshiba E-Studio 478 / 50 PPM 70189193054LX / 9026	6,270	9,267	2,997	\$0.01094 \$32.79	None at this time.
3,000,000 / 01/2018	0	0	0	\$0.00000	
Black Laser MFP / A-COPI				\$0.00	
		Subtotal Black	274,201	\$948.53	
		Subtotal Color	33,112	\$1,475.14	

07/01/2021 Meter	06/30/2022	FY22 Annual	aa	
1 - 1 - 1 - 1 - 1 - 1 - 1 - 1 - 1 - 1 -	06/30/2022	Annual	aa	
Meter		<i>i</i> miluui	Cost/Copy	
	Meter	Volume	Annual Cost	Recommendations
105,056	141,724	36,668	\$0.00329	None at this time.
			\$120.64	
0	0	0	\$0.00000	
			\$0.00	
	Subtotal Black	36,668	\$120.64	
	Subtotal Color	0	\$0.00	
	105,056 0	105,056 141,724	105,056 141,724 36,668 0 0 0 Subtotal Black 36,668	105,056 141,724 36,668 \$0.00329 \$120.64 0 0 0 \$0.00000 \$0.00 Subtotal Black 36,668 \$120.64

					R5012-	Sneepsco
Make-Model / Speed Serial Number / Vendor ID Life Expectancy / Model Intro Date Equipment Type / Vendor	07/01/2021 Meter	06/30/2022 Meter	FY22 Annual Volume	Cost/Copy Annual Cost	Recommendations	
SVRSU District Office						
Main Office						
Toshiba E-Studio 5516AC / 55 PPM C1JH10639 / 8889	78,647	104,222	25,575	\$0.00329 \$84.14	None at this time.	
3,000,000 / 01/2018 Color Photocopier/A-COPI	35,028	56,818	21,790	\$0.04455 \$970.74		
Main Office - MICR						
HP Laser Jet Pro M404dn / 40 PPM PHB5B95511 / 8926	28,959	42,961	14,002	\$0.01094 \$153.18	None at this time.	
750,000 / 07/2019 Black Network Printer / A-COPI	0	0	0	\$0.00000 \$0.00		
Pre K						
Toshiba E-Studio 6518A / 65 PPM C2EJ16104 / 9055	18,635	37,471	18,836	\$0.00329 \$61.97	None at this time.	
4,000,000 / 01/2018 Black Photocopier / A-COPI	0	0	0	\$0.00000 \$0.00		
Room 1						
HP Laser Jet Pro M402dne / 40 PPM PHB5B95554 / 8925	25,221	38,216	12,995	\$0.01094 \$142.17	None at this time.	
750,000 / 04/2017 Black Network Printer / A-COPI	0	0	0	\$0.00000 \$0.00		

Make-Model / Speed Serial Number / Vendor ID Life Expectancy / Model Intro Date Equipment Type / Vendor	07/01/2021 Meter	06/30/2022 Meter	FY22 Annual Volume	Cost/Copy Annual Cost	RSU 12 - Sheepscot
Room 1					
Toshiba E-Studio 4518A / 45 PPM CZDJ49712 / 9034	20,705	31,551	10,846	\$0.00329 \$35.68	None at this time.
1,000,000 / 01/2018	0	0	0	\$0.00000	
Black Photocopier / A-COPI				\$0.00	
		Subtotal Black	82,254	\$477.14	
		Subtotal Color	21,790	\$970.74	

					R50 12	- Sneepscot
Make-Model / Speed Serial Number / Vendor ID Life Expectancy / Model Intro Date Equipment Type / Vendor	07/01/2021 Meter	06/30/2022 Meter	FY22 Annual Volume	Cost/Copy Annual Cost	Recommendations	
Whitefield Elementary School						
Cateteria Office						
Toshiba E-Studio 478 / 50 PPM 70189193054HN / 9029	7,563	12,676	5,113	\$0.01094 \$55.94	None at this time.	
3,000,000 / 01/2018 Black Laser MFP/A-COPI	0	0	0	\$0.00000 \$0.00		
Library						
Toshiba E-Studio 478 / 50 PPM 70189193054K4 / 9025	29,469	44,993	15,524	\$0.01094 \$169.83	None at this time.	
3,000,000 / 01/2018 Black Laser MFP / A-COPI	0	0	0	\$0.00000 \$0.00		
Main Office						
Toshiba E-Studio 5516AC / 55 PPM C1JH10660 / 8888	51,634	77,045	25,411	\$0.00329 \$83.60	None at this time.	
3,000,000 / 01/2018 Color Photocopier / A-COPI	23,682	43,116	19,434	\$0.04455 \$865.78		
Principal's Office						
HP Laser Jet Pro M404dn / 40 PPM PHBB305275 / 8934	6,869	13,122	6,253	\$0.01094 \$68.41	None at this time.	
750,000 / 07/2019 Black Network Printer / A-COPI	0	0	0	\$0.00000 \$0.00		

Make-Model / Speed					RSU 12 - Sheepscot
Serial Number / Vendor ID			FY22		
Life Expectancy / Model Intro Date	07/01/2021	06/30/2022	Annual	Cost/Copy	
Equipment Type / Vendor	Meter	Meter	Volume	Annual Cost	Recommendations
Teachers' Room					
Toshiba E-Studio 6518A / 65 PPM	442,224	608,335	166,111	\$0.00329	None at this time.
C2EJI6395 / 9033				\$546.51	
4,000,000 / 01/2018	0	0	0	\$0.00000	
Black Photocopier / A-COPI				\$0.00	
Teachers' Room					
Toshiba E-Studio 6518A / 65 PPM	417,308	653,786	236,478	\$0.00329	None at this time.
C2EJI6392 / 9037	,	,	,	\$778.01	
4,000,000 / 01/2018	0	0	0	\$0.00000	
Black Photocopier / A-COPI				\$0.00	
		Subtotal Black	454,890	\$1,702.30	
		Subtotal Color	19,434	\$865.78	

					R50 12 -	Sneepsco
Make-Model / Speed Serial Number / Vendor ID Life Expectancy / Model Intro Date Equipment Type / Vendor	07/01/2021 Meter	06/30/2022 Meter	FY22 Annual Volume	Cost/Copy Annual Cost	Recommendations	
Windsor Elementary School						
Kitchen						
HP Laser Jet Pro M404dn / 40 PPM PHBB305350 / 9201	4,555	6,149	1,594	\$0.01094 \$17.44	None at this time.	
750,000 / 07/2019	0	0	0	\$0.00000		
Black Network Printer/A-COPI				\$0.00		
Main Office						
Toshiba E-Studio 5516AC / 55 PPM	213,432	344,792	131,360	\$0.00329	None at this time.	
CIJH10645 / 8960				\$432.17		
3,000,000 / 01/2018	191,417	301,137	109,720	\$0.04455		
Color Photocopier / A-COPI				\$4,888.03		
Main Office						
HP Laser Jet Pro M404dn / 40 PPM	2,887	5,563	2,676	\$0.01094	None at this time.	
PHBB305043 / 8935 750,000 / 07/2019	0	0	0	\$29.28 \$0.00000		
Black Network Printer / A-COPI	0	0	0	\$0.00000 \$0.00		
block herwork triller / A COTT				ψ0.00		
Media Center Room 305						
Toshiba E-Studio 478 / 50 PPM	21,778	28,975	7,197	\$0.01094	None at this time.	
70189193054M7 / 9028	2	0	2	\$78.74		
3,000,000 / 01/2018 Black Laser MFP / A-COPI	0	0	0	\$0.00000 \$0.00		
DIUCK LUSET I'IFT / A-COTT				ФО.ОО		

Make-Model / Speed FY22 Serial Number / Vendor ID Life Expectancy / Model Intro Date 07/01/2021 06/30/2022 Annual Cost/Copy Equipment Type / Vendor Meter Meter Volume Annual Cost Recommendations Room 103 Teachers Toshiba E-Studio 6518A / 65 PPM 314,710 478,526 163,816 \$0.00329 None at this time. C2DJI5481 / 9070 \$538.95 4,000,000 / 01/2018 0 0 0 \$0.00000 Black Photocopier / A-COPI \$0.00 Room 309 Resource Room Toshiba E-Studio 478 / 50 PPM 14,841 20,464 5,623 \$0.01094 None at this time. 70189193054HD / 9054 \$61.52 3,000,000 / 01/2018 0 0 0 \$0.00000 Black Laser MFP / A-COPI \$0.00 Room 326 Toshiba E-Studio 6518A / 65 PPM 346,733 505,628 158,895 \$0.00329 None at this time. C2EJI6393 / 9069 \$522.76 4,000,000 / 01/2018 0 0 0 \$0.00000 Black Photocopier / A-COPI \$0.00 **Special Education** HP Laser Jet Pro M404dn / 40 PPM 2,201 2,201 \$0.01094 Not in use for FY22. 0 PHBB304672 / 9202 \$0.00 750,000 / 07/2019 0 0 0 \$0.00000 Black Network Printer / A-COPI \$0.00

Make-Model / Speed					K30 12 - Sileepscot
Serial Number / Vendor ID			FY22		
Life Expectancy / Model Intro Date	07/01/2021	06/30/2022	Annual	Cost/Copy	
Equipment Type / Vendor	Meter	Meter	Volume	Annual Cost	Recommendations
Teacher's Room upstairs					
Toshiba E-Studio 6518A / 65 PPM	420,437	644,869	224,432	\$0.00329	None at this time.
C2DJI5456 / 9067				\$738.38	
4,000,000 / 01/2018	0	0	0	\$0.00000	
Black Photocopier / A-COPI				\$0.00	
		Subtotal Black	695,593	\$2,419.24	
		Subtotal Color	109,720	\$4,888.03	
	2		2 50% 205	40.0KE KT	
	Overc	all Black Totals	2,504,285	\$8,845.47	
	Overa	all Color Totals	231,364	\$10,307.27	Your Avg Color CPC is \$0.0446

Estimated color cost savings with your next bid: \$6,420.35 over five years. Our bids are coming in at an average of \$0.039, with our compensation included.

SPC SERVICE & SUPPLY COST SAVINGS

These tables compare your equipment cost per copy for service and supplies (black prints or copies only) before becoming an SPC client on 01/15/1998 with your projected cost per copy for the new fiscal year through SPC. Annual Volume represents actual FY 22 black print usage. The second table represents your annual and five-year cost savings compared to your previous cost per copy rate.

BEFORE SPC

Current Volume	Prior CPC	Average Annual Cost
2,504,285	\$0.01740	\$43,574.56

CURRENTLY WITH SPC

C	Current Volume	Current CPC*	Current Cost	Cost Savings	5 Year Savings
	2,504,285	\$0.00353	\$8,840.13	\$34,734.43	\$173,672.16

*This CPC is an average of your copiers and printers together. Your copier cpc is substantially lower than this average.

Today the Cooperative Buying of SPC has netted annual cost savings, on average, of \$34,734.43 x 24 years as a Client = \$833,626.39 Cost Savings!

Total Proi

PROJECTED EQUIPMENT COSTS BY BUILDING - BLACK

This table represents PROJECTED expenses for BLACK prints or copies by building based on recent activity. Approximate current paper case costs and **averaged** current annual lease payments are figured in to provide budget information for the upcoming fiscal year.

Building	Projected Black Volume	Projected Black Usage Cost	Approximate Paper Cost	Average Annual Equipment Cost	Black Usage Cost
Chelsea Elementary School	960,679	\$3,332.19	\$6,075.33	\$11,132.50	\$20,540.03
Palermo Consolidated School	274,201	\$994.77	\$1,734.05	\$3,177.48	\$5,906.30
Somerville School	36,668	\$126.50	\$231.89	\$424.91	\$783.31
SVRSU District Office	82,254	\$500.83	\$520.17	\$953.17	\$1,974.18
Whitefield Elementary School	454,890	\$ 1,785.57	\$2,876.72	\$5,271.34	\$9,933.63
Windsor Elementary School	695,593	\$2,537.20	\$4,398.93	\$8,060.64	\$14,996.77
TOTALS	2,504,285	\$9,277.07	\$15,837.10	\$29,020.05	\$54,134.21

SPC EQUIPMENT BIDS:

You can experience significant cost savings on equipment and service & supplies if you did an upgrade. See next page for details.

Current bids are coming in between 12% to 22% of Retail compared with the current Salesman's Cost of 50% of Retail.

For Example, a 55-page-per-minute Konica Minolta BizHub C55I with RADF, Duplexing, Finisher, 3-Hole Punch, CIF-Print-Color Scan-Hard Drive for Secure Print and fax board with a Retail Cost of \$37,199 can be purchased for \$4,341... That's 12% of Retail! Our prices are negotiated with and supported directly by the manufacturer.

SPC Upgrades for 2022

		Total Annual	Number of		Vendor	Annual Cost	5 Year Cost	Print Management
Client	Contact	Volume	Machines	Former Vendor	Awarded	Savings	Savings	Software Added*
SAU 36 - White Mountains Regional SD	Kris Franklin	2,884,577	46	Visual Edge-OSV	Symquest	\$11,704.62	\$58,523.10	STARDoc Only
SAU 61 - Farmington	Brian Cisneros	2,857,215	42	Same	KMBS	\$7,383.00	\$36,915.00	PaperCut & STARDoc
SAU 66 - Hopkinton	Michael Flynn	2,460,750	78	Global-Conway	KMBS	\$29,956.00	\$149,780.00	PaperCut & STARDoc
SAU 68 - Lincoln/Woodstock	Debbie O'Connor	815,437	13	Same	KMBS	\$4,302.00	\$21,510.00	PaperCut & STARDoc
SAU 80 - Shaker Regional SD	Debbie Thompson	2,896,042	23	Same	Budget	\$5,550.00	\$27,750.00	PaperCut & STARDoc
SAU 87 - Mascenic	Lizabeth Baker	2,834,149	59	Same	KMBS	\$15,634.00	\$78,170.00	STARDoc Only
Great Bay E-Learning Charter School	Peter Stackhouse	246,262	8	Same	KMBS	\$1,744.00	\$8,720.00	STARDoc Only
MSAD 37 - Harrington Maine	Ron Ramsay	1,776,270	56	Visual Edge-A-Copi	Ricoh	\$6,953.00	\$34,765.00	STARDoc Only
SAU 54 -Rochester NH	Linda Bartlett	11,900,000	215	Same	KMBS	-\$1,920.00	-\$9,600.00	PaperCut & STARDoc
East Millinocket Schools Maine	Luci Milewski	1,113,369	4	Visual Edge-A-Copi	Ricoh	\$6,449.00	\$32,245.00	STARDoc Only
Washington Central UUSD	Mark Kline	4,000,000	68	Canon & Conway	Symquest	\$26,757.00	\$133,785.00	STARDoc Only
RSU 64 - East Corinth	Rhonda Sperrey	2,698,445	28	Visual Edge-A-Copi	Symquest	\$9,304.00	\$46,520.00	PaperCut & STARDoc
RSU 06 - Bonny Eagle	Scott Nason	8,328,355	109	Visual Edge-A-Copi	Symquest	\$21,350.00	\$106,750.00	PaperCut & STARDoc
RSU 14 - Windham Raymond	Bob Hickey	7,539,568	211	Visual Edge-A-Copi	Symquest	\$48,135.00	\$240,675.00	STARDoc Only
Orleans Southwest Supervisory Union VT	David Martin	2,846,049	24	Visual Edge-OSV	National	\$4,390.00	\$21,950.00	PaperCut & STARDoc
				Visual Edge-OSV &				
Essex Westford School District VT	Peter Drescher	10,741,439	265	National	Symquest	\$100,004.00	\$500,020.00	PaperCut & STARDoc
Sullivan County NH	Derek Ferland	911,018	40	Canon	Symquest	\$14,033.00	\$70,165.00	PaperCut & STARDoc
Winooski School District VT	Nicole Mace	1,848,750	87	Canon	Symquest	\$42,364.00	\$211,820.00	PaperCut & STARDoc
Windham Northeast Supervisory Union VT	Andrew Haas	3,000,000	46	Canon	Symquest	\$39,323.00	\$196,615.00	PaperCut & STARDoc
SAU 43 - Newport NH	Ed Emond	1,772,242	10	Visual Edge-OSV	Symquest	\$18,656.00	\$93,280.00	STARDoc Only
Totals		73,469,937	1,432			\$412,071.62	\$2,060,358.10	

* Print Management Software: All Clients have SPC STARDoc but some have chosen to acquire additional support that they did not have previously.

TOTALS	82,468,260	69,686,229	73,469,937	
Total New Clients	14,950,000	41,249,400	17,952,178	<< 8 Clients
Total Existing Clients	67,518,260	28,436,829	55,517,759	<< 12 Clients

2022 Award Evaluation	Manufacturer	Volume	Machines
Symquest	Konica Minolta	43,724,394	910
кмвѕ	Konica Minolta	21,113,813	415
Budget	Konica Minolta	2,896,042	23
Ricoh	Ricoh	2,889,639	60
National	Kyocera	2,846,049	24
TOTALS		73,469,937	1,432

PROJECTED EQUIPMENT COSTS BY BUILDING - COLOR

This table represents PROJECTED expenses for COLOR prints or copies by building based on recent activity. Current paper case costs and averaged annual lease payments are NOT figured in to this table, as they are covered in the black prints report.

Building	Projected Color Volume	Service & Supply Cost
Chelsea Elementary School	47,308	\$2,213.07
Palermo Consolidated School	33,112	\$1,548.98
Somerville School	0	\$0.00
SVRSU District Office	21,790	\$1,019.34
Whitefield Elementary School	19,434	\$909.12
Windsor Elementary School	109,720	\$5,132.70
TOTALS	231,364	\$10,823.21

SERVICE & SUPPLY USAGE PROFILE BY VENDOR - BLACK

This table represents ACTUAL and PROJECTED Service & Supply expenses for BLACK usage broken down by equipment type and vendor. Under SPC's Simplified Billing Program, SPC will invoice you directly for 50% of the Projected Annual Volume in July and January, and then reconcile based on actual usage in June. Although inflation has increased by 9.5% over last year, SPC has capped that increase for FY23 to only 5%. In the 30+ years of SPC's history, this is the first time this cap was necessary, but it clearly benefits the client as we continue to save you money.

Vendor	Equipment Type	FY22 Black Volume	FY22 Black Cost/Copy	FY22 Black S & S Costs	FY23 Black Cost/Copy	FY 23 Projected Black S & S Costs
A-COPI	Black Laser MFP	36,454	\$0.01094	\$398.81	\$0.01149	\$418.86
A-COPI	Black Network Printer	42,810	\$0.01094	\$468.34	\$0.01149	\$491.89
A-COPI	Black Photocopier	2,113,504	\$0.00329	\$6,953.43	\$0.00345	\$7,291.59
A-COPI	Color Photocopier	311,517	\$0.00329	\$1,024.89	\$0.00345	\$1,074.73
TOTALS AND AVERAGES		2,504,285	\$0.00353	\$8,845.47	\$0.00370	\$9,277.07

SERVICE & SUPPLY USAGE PROFILE BY VENDOR - COLOR

This table represents ACTUAL and PROJECTED Service & Supply expenses for COLOR usage broken down by equipment type and vendor. Under SPC's Simplified Billing Program, SPC will invoice you directly for 50% of the Projected Annual Volume in July and January, and then reconcile based on actual usage in June. Although inflation has increased by 9.5% over last year, SPC has capped that increase for FY23 to only 5%. In the 30+ years of SPC's history, this is the first time this cap was necessary, but it clearly benefits the client as we continue to save you money.

Vendor	Equipment Type	FY22 Color Volume	FY22 Color Cost/Copy	FY 22 Color S & S Costs	FY23 Color Cost/Copy	FY23 Projected Color S & S Costs
A-COPI	Color Photocopier	231,364	\$0.04455	\$10,307.27	\$0.04678	\$10,823.21
TOTALS AND AVERAGES		231,364	\$0.04455	\$10,307.27	\$0.04678	\$10,823.21

LEASED/OWNED EQUIPMENT DETAILS

Total Number of Machines Under Contract	35
Number of Machines on Lease	33
Number of Machines Owned	2
Number of Rental/Loaner Machines	0
Lease Company	Norway Savings Bank
Term	5 Annual
Annual Payment usually due on 8/1	\$29,020.05
Lease Start Date	08/01/2019
Lease End Date	08/01/2024
Remaining Payments	2

*The Lease End Date has no bearing on Service & Supply and Warranty Contracts.

LEASED EQUIPMENT

Building

Chelsea Elementary School Palermo Consolidated School Somerville School SVRSU District Office SVRSU District Office **SVRSU** District Office SVRSU District Office SVRSU District Office Whitefield Elementary School Windsor Elementary School

FY22 Photocopier Analysis with FY23 Projections

Room

Adult Ed Cafeteria Office Downstairs Conf. Room Grades 3-5 Wing Work Room Grades K-2 Wing Work Room Library Main Office Room 202 Hallway Work Room Classroom 7 Grades 5-8 Closet Grades K-4 Hall Main Office Hall Room 5 Computer Lab Special Ed Main Office Main Office - MICR Pre K Room I Room I Cafeteria Office Library Main Office Principal's Office Teachers' Room Teachers' Room Main Office Main Office Media Center Room 305 Room 103 Teachers Room 309 Resource Room Room 326 Teacher's Room upstairs

Make/Model

Toshiba e-Studio 3515AC CNEJ49683 HP Laser Jet Pro M404dn PHBB305357 Toshiba E-Studio 4518A CZDJ50874 Toshiba E-Studio 6518A C2DJI5458 Toshiba E-Studio 6518A C2DJI5480 HP Laser Jet Pro M404dn PHBB305370 HP Laser Jet Pro M404dn PHBB305360 Toshiba E-Studio 6518A C2DJI5487 Toshiba E-Studio 5516AC CIJH10385 HP Laser Jet Pro M404dn PHBB305372 Toshiba E-Studio 4518A CZDJ50789 Toshiba E-Studio 6518A C2DJ15488 Toshiba E-Studio 5516AC CIJH10634 Toshiba E-Studio 478 70189193054LX Toshiba E-Studio 6518A C2EJI6II2 Toshiba E-Studio 5516AC CIJH10639 HP Laser Jet Pro M404dn PHB5B95511 Toshiba E-Studio 6518A C2EJ16104 HP Laser Jet Pro M402dne PHB5B95554 Toshiba E-Studio 4518A CZDJ49712 Toshiba E-Studio 478 70189193054HN Toshiba E-Studio 478 70189193054K4 Toshiba E-Studio 5516AC CIJH10660 HP Laser Jet Pro M404dn PHBB305275 Toshiba E-Studio 6518A C2EJI6392 Toshiba E-Studio 6518A C2EJI6395 HP Laser Jet Pro M404dn PHBB305043 Toshiba E-Studio 5516AC CIJH10645 Toshiba E-Studio 478 70189193054M7 Toshiba E-Studio 6518A C2DJI548I Toshiba E-Studio 478 70189193054HD Toshiba E-Studio 6518A C2EJI6393 Toshiba E-Studio 6518A C2D J15456

Serial Number

OWNED EQUIPMENT

Building	Room	Make/Model	Serial Number
Windsor Elementary School	Kitchen	HP Laser Jet Pro M404dn	PHBB305350
Windsor Elementary School	Special Education	HP Laser Jet Pro M404dn	PHBB304672

STARDoc USER NAMES

Name	User Name
Allison Myers	amyers@svrsu.org
Anne Helm	ahelm@svrsu.org
Clarissa Howard	choward@svrsu.org
Deborah Taylor	dtaylor@svrsu.org
Heather Wilson	hwilson@svrsu.org
Howie Tuttle	htuttle@svrsu.org
Mark Deblois	mdeblois@svrsu.org
Michele Grant	mgrant@svrsu.org
Stephanie Oliphant	soliphant@svrsu.org
Susan Dancer	sdancer@svrsu.org
Susan Sawyer	ssawyer@svrsu.org

STARDoc user names are managed by the Account Administrator, usually the IT Director. If there are any changes that need to be made, please notify your Account Administrator or SPC.



Benefits of partnering with SPC

Top Benefits to our CLIENTS:

I. Cooperative Buying

- By definition, is a model that allows a group of buyers with a common interest to pool their buying power in order to negotiate more favorable pricing and better service. SPC's model allows you to pick your preferred vendor!
- SPC's pricing is so strong *we pay for our own fee* by acquiring prices lower than what you can do on your own.
- We will <u>save you money</u> benefiting from the combined purchasing power of 69 clients with almost 4500 devices doing 176 million copies and prints annually. For FY22 we purchased 1,432 machines with over 73 million prints out to bid.
- We will *save you time* by preparing your bid, negotiating with vendors/manufacturers, presenting a total bid analysis, and managing the implementation.
- We will *save you frustration* by managing your contracts for up to five years from the date of installation.

2. Exclusive STARDoc Software

- STARDoc: System for Tracking And Reporting Documents.
- Maps all devices and sets up 'Interactive Live Floor Plans' of all printing devices, showing you a Before and After Upgrade look; provides a visual for all decision makers over the next five years.
- STARDoc studies your printing habits and is able to predict your year-end cost months in advance, before you receive your year-end reconciliation invoice.
- Sets up your next year's budget at the click of a mouse.

3. Simplified Billing Program

- · Removes the confusion out of billing.
- Eliminates variety of invoices from multiple vendors that come monthly and/or quarterly.
- THREE detailed, easy-to-read invoices are sent each year from ONE billing source.
- Reconciles all of your devices at the end of the year; you pay only for what you use; no minimums.

4. Five-Year Equipment Replacement Schedule

- SPC's staff surveys key locations that determine life of existing equipment.
- Specs out new equipment needed: Does not allow vendors to undersize during the bidding process.
- Manages the entire bid process down to the install.

5. Annual Report

- A crucial document that extends the life of your equipment, often getting 8 to 10 years of guaranteed performance! Flags copying trends within your organization such as overusage.
- You get an overview of your current equipment situation, reports associated with copying and printing costs and, if needed, recommendations for addressing situations posing a problem.

6. Vendor Neutral

- SPC does not recommend just one brand; we suggest what's best for you with serviceability in mind.
- We present you with the bid results and offer recommendations, yet the decision is yours to make.

SPC has been serving their clients since 1988, saving millions of dollars along the way.

Based on current actual volumes and CPCs, SPC has generated <mark>Annual Savings of almost \$1.5 million</mark> for all of our clients. That translates into Savings of <mark>more than \$7 million over five years!</mark>



SPC Values Our Vendors

Overall Benefits to Our Vendors

- · Opportunities brought to vendor Over 1,400 units purchased in FY22 running over 73 million prints
- SPC is well respected in the industry
- · SPC values our vendors and speaks highly of them to our clients
- National Contracts that are all negotiated with the manufacturers at your disposal

Vendor Benefits Pre-Bid & During the Bid Process:

- Sharing of previous bid results that help you to negotiate with your manufacturers
- On-Site Survey of client requirements including mapping all devices
- Writing of the *Five-Year Equipment Replacement Schedule* (Bid Specs)
- Vendor Bid Portal: Greatly reduces bid input time; reduces time from bid submission to bid presentation to the clients in our cooperative
- · Control of Bid Specs (Not allowing any vendor to underbid or offer discontinued equipment)
- Selling of vendors' 'Value Add' directly to our clients after the bids are in; Client has the right to pay more than low bid, if desired

Vendor Benefits Before & During Installation

- Digital Needs Analysis: Matching up the machine to installation site
- · Schedule and coordinate Vendor meeting with Client
- · Cover the cost of ESP surge protectors, electrical wiring, computer interface and any unexpected costs
- Manage and audit installation
- · Capture final meter reads and close books on old devices & contracts

Vendor Ongoing Support

- Yearly meter reads
- Simplified Billing: SPC manages billing and payment directly with Client and Vendor
- STARDoc: System for Tracking And Reporting Documents... Manages the budget
- · Annual Reports that flag machines that are being overused and underused thus improving reliability
- Mediating warranty issues in sensitive locations

Why do some vendors hesitate to bid?

- Vendors worry that bidding will reduce their margins
- If word gets out on pricing, they feel that their other customers will call and ask for similar prices
- Lose control of their account as winning bidder may beat their pricing
- SPC bids are designed to keep specs equal for all, no chance of providing a lesser piece of equipment

SPC managed over 4,500 Photocopiers and Printers last year. Our relationship with our vendors has never been stronger!



STARDoc Features

Cost Projection by Department or Building

- Allows you to formulate next year's budget as early as December
- Allows you to see the projected usage bill in advance
- Tabulate total budgets and total costs district-wide
- Volume or cost pages allow you to pinpoint specific machines on the floorplans
- Timeline allows you to track historical volume and costs to compare current budget with past years

Map your devices on Floorplans

- Identifies detailed information (IP address, serial number, vendor ID, CPC, consumed volume, toner and service alerts)
- Device Information tab allows easy access to the printer/copier web interface
- Asset Management (Servers, Wireless Access Points, IP Cameras, Projectors, Apple TVs)

Floorplan Administration

- Allows IT and Business Manager to move devices around on floorplan
- Paper trail of device locations after summer break
- Shows Previous Devices, Present Equipment, and Proposed Equipment

Contacts Page

- Control Access and Permissions to STARDoc
- Toggle Email All (Toner Alerts, Service Alerts, Monthly Audits)

Device Listing Page

- Centralized location for detailed information of District's assets
- Exportable device listing to Excel or PDF
- Non-Reporting Device listing for devices that haven't reported for more than two weeks
- Tracks additional non-contracted devices
- IP Addresses and MAC addresses imported automatically
- Strikethrough on machines that have been removed

Monthly Audits

- Monthly Cost Snapshot
- Shows number of devices not reporting to help improve projections accuracy

Last Sync Date

· Shows the last time FM Audit synced for equipment

Over-Budget Report

- Request service history on any machine right through STARDoc.
- Catch overused equipment early, before equipment begins to break down due to overuse.

Five-Year Fleet Management (FYFM)

- Interactive tool that examines printing habits
- Flags potential problem areas
- Helps identify equipment with high color usage

	Berlin Middle/High School Marston School SAU 03	
Color	Color Color	
	0 200 0 X X X X X X X X X X X X X X X X	
187%	90% 36% 47%	
Go to Live Floorplan	Go to Live Floorplan Go to Live Floorplan Go to Live Floorplan	
Over Budget	×	
	Room: Library	
	Make & Model: Canon IR C5550i	
	Serial Number: 2JH05622	
	IP Address: 172.16.9.106	
	Projected Amount Over Budget: \$1,338	
• • • • •	This building's average color prints per student is 469 The industry average for color prints per student is 182	

NEW VENDOR CATEGORIES

In the past we had two vendor categories: Cooperative and Uncooperative. In 2021 we added a third category:

Premier: defined as consistently providing ...

- Quality bids to SPC
- · Quality service with a four-hour or less average response time
- Reliable equipment and competitive pricing
- · Support to SPC and our mutual clients to resolve concerns
- Current Premier Vendors
 - Budget Document Technologies
 - Konica Minolta Business Solutions
 - National 1927
 - Ricoh USA
 - SymQuest Group

Cooperative: defined as ...

• Providing bids as required but lacking in one or more areas listed above, or they have yet to provide a history of strong support

Uncooperative: defined as ...

- Rarely submitting bids to SPC
- Encourages SPC clients to breach existing contracts and undermines SPC's bid process

WARRANTY RELIEF FUND

Why is it Needed?

With the recent pandemic, schools and businesses shut down. In FY20 credits owed were around \$389,000. However, your contracts stipulate that any unused service and supplies are to be refunded. While this may seem like good news, what if the vendor is unable or unwilling to repay those funds? Many companies outside of the copier industry are already filing for bankruptcy. SPC's legitimate concern is, what if this hits the copier industry and we can no longer access the funds owed to the client?

Other Concerns:

- · Vendor refuses to honor a Warranty
- · Equipment is no longer under a vendor Warranty
- · Vendor refuses to honor a Service-and-Supply Contract at the agreed-upon pricing.
- · Vendor gets sold to a venture capitalist entity or to a risky new owner with limited cash reserves

Purpose:

Since 1989, SPC's goal is to shelter our clients from Industry upheavals. This fund is to set aside monies that can be used by any client, if a need arises.

Funding Source: Initially, \$200,000 no-interest personal loan. To be paid back from two sources...

- Wholesale Trades... For over 10 years these funds have been set aside for warranty replacement units since the industry would provide the same cash price with or without the trade.
- Equipment Purchases... 2% of the gross will be set aside with each upgrade.

Who Benefits?

All SPC clients...like any insurance fund, by pooling funds from SPC's entire client base, any losses are eliminated.

WARRANTY RELIEF EQUIPMENT BASE

Why is it Needed?

As with credits owed to clients for unused copies, sometimes equipment needs to be replaced or added but there are no funds in the budget. Rather than relying solely on the Warranty Relief Fund, SPC will have an inventory of high-quality, low-meter copiers and printers to use as replacements or additional equipment as needed at a lower cost to the client than a new machine.

Other Concerns:

- · Equipment is no longer under a vendor Warranty
- · Vendor refuses to honor a Warranty
- Equipment is damaged by user and not covered under the Warranty

Purpose:

• To replace or add a machine when needed

Who Benefits?

• All SPC clients...by pooling high-quality equipment from past client upgrades, equipment can be replaced with minimal impact on the client