# Specialized Purchasing Consultants

1491 East Side River Road Dummer, NH 03588 (800)750-1538



FY21 Annual Report

With FY22 Projections

Amanda Bergquist NHSAU 45 - Moultonborough PO Box 419 Moultonborough, NH 03254



# **Specialized Purchasing Consultants Inc.**Serving Maine, New Hampshire & Vermont since 1988

September 2021

Amanda Bergquist NHSAU 45 - Moultonborough PO Box 419 Moultonborough, NH 03254

Skip Tilton President

Corporate Office: 1491 East Side River Road Dummer, NH 03588 (800) 750-1538

VISIT US ON THE WEB: www.spccopypro.com

Dear Amanda:

We at Specialized Purchasing Consultants wish to thank you for your continued confidence in us for the past 2 years. We hope we can continue this relationship for many years to come.

This year's Annual Report provides an overview of last year's reprographic equipment usage and status. We recognize that this was an unusual year and that accurate usage may not be fully reflected. However, it is still good to compare and review to see just how the pandemic has impacted usage. Recommendations have still been made to address any potential problem areas and help to avoid needless down time and improve equipment reliability.

Every year we strive to improve or enhance our services to save our clients time, money, and effort. Hopefully you have been able to benefit from these services, and we hope to continue to offer new services. In fact, one new service is the Client Warranty and Relief Fund. A description of this valuable service is provided in this year's report. We are pleased to continue offering all of our services to you at no additional charge.

We appreciate the opportunity to provide you with the best possible pricing, service, and equipment. We look forward to our meeting. Feel free to share your thoughts and feelings concerning your overall experience with SPC.

Sincerely,

Skip Tilton President

"Protecting Your Copier Interests"

# TABLE OF CONTENTS

Meet Your Team											•						. 1
SPC Timeline							٠										. 2
Equipment Health Status																	. 4
Compare Present vs. Proposed																	. 5
Non Contracted Devices			•												•		. 6
Five-Year Fleet Management (FYFM)			•												•		. 7
Bar Chart - Annual Black Volume By Location .			•												•		. 8
Bar Chart - Annual Black Volume Overall																	. 9
Average Student to Copy Usage - Black																	10
Industry Average Copies per Student - Black																	11
Bar Chart - Annual Color Volume By Location .																	12
Bar Chart - Annual Color Volume Overall																	13
Average Student to Copy Usage - Color			•												•		14
Industry Average Copies per Student - Color			•												•		15
Color-to-Total Volume Comparison			•												•		16
Equipment Usage & Recommendations																	17
Service & Supply Cost Savings																	25
Projected Equipment Cost by Building Black			•												•		26
Projected Equipment Cost by Building Color			•												•		27
Service & Supply Usage Profile by Vendor Black			•												•		28
Service & Supply Usage Profile by Vendor Color			•												•		29
Leased/Owned Equipment Details			•												•		30
STARDoc User Names			•												•		31
Benefits of Partnering With SPC - Clients			•												•		32
Benefits of Partnering With SPC - Vendors			•												•		34
STARDoc Features																	36
New Vendor Categories																	38
Warranty & Rolinf Fund																	30

#### **MEET YOUR TEAM**



#### Skip Tilton, President Billie Jo Tilton, Vice President

As co-founders of SPC, we are very proud of our team of professionals. The concept of group purchasing to save millions has grown since 1988 into providing over 16 different managerial services that increase reliability and extend the life of your equipment. However, none of this would have been possible without the loyalty of our clients, many of whom we have assisted for more than 20 years! Together, we have realized the lowest prices possible while improving the quality of your service and equipment. We have also been able to find ways to increase your equipment reliability, monitor and track usage variations throughout the year, and keep your costs under control.





# Alex Webster Operations, Marketing & IT Manager

Alex is involved in every aspect of SPC. He actively seeks to improve the cooperative bidding process and is continually seeking to improve the buying power in New England. Alex organizes and prepares the bids for new and existing clients, tabulates the bid results and presents them to our clients. He also presents our Annual Reports each year. He keeps our office equipment up to date, ensuring we are always online and using the latest technology to maintain STARDoc and FM Audit so our clients have access to valuable information on their equipment.

#### Pam Weed Client-Vendor Relations

Pam helps maintain a good relationship between clients and vendors, overseeing warranty complaints and replacements, equipment upgrades and changes, end-of-year meter collection and billing, and Annual Reports. Pam also assists with marketing SPC services.





Kelly Fortier
Office Support

Our newest team member, Kelly creates and maintains Service & Supply contracts and Warranties, equipment additions and upgrades, lease documentation, bookkeeping, and other office support.

#### Heidi Tilton Accounting Support

Heidi assists with bookkeeping and billing for both clients and vendors, processing payments, contact information updates, and other office support.





Sue Penney
Accounting Coordinator

Sue rejoins our team to oversee billing, leases, and purchase transactions.

#### Robert Dutil Information Technology

Bob keeps SPC running by maintaining and updating database processes as well as assisting in updates to SPC's STARDoc website and the creation of code to create the many reports SPC generates to give you the accurate information of your usage.





Jamin Tilton Operations Support

Jamin plays a vital role in performing onsite and virtual equipment surveys and installation audits. He assists with STARDoc and FM Audit updates as well.

### **SPC TIMELINE**

### 1988 Specialized Purchasing Consultants opens its doors

• Began offering equipment at the sales representative's cost with continued cooperative buying power obtaining competitive rates on leases, equipment, and Service & Supply contracts.

#### 1999 Improved Annual Report

- Revised Annual Report format to include new charts and tables for more expansive usage and budget detail.
- · Established Student Ratios.

#### 2001 Meter Collection

 Began collecting meter reads directly from client and submitting to vendors via spreadsheet, providing more accurate and consistent billing.

#### 2002 Bond Counsel Review

 Added Bond Counsel Review to ensure any and all funding sources provided legal documentation to meet State statutes and regulations.

#### 2003 Bond Counsel Review of Contracts and Warranties

- Service & Supply Contracts revised to reflect SPC's commitment to managing a client's account for five years while allowing the client a 30-day cancel option.
- Warranty revised to protect equipment, guaranteeing service or replacement at no charge, even if a vendor goes out of business.

### 2012 STARDoc and Simplified Billing Developed and Implemented

- Live Floor Plans: Allows IT administrators to move devices around on their own floor plans.
- STARDoc: Helps project out the end-of-year costs and potential overages.
- Simplified Billing: Designed to eliminate hundreds of invoices and condenses it down to 2 or 3 a year.

#### 2013 STARDoc - Daily Tracking

• Meters gathered daily to track usage

### 2014 STARDoc - Monthly Audits

• Users can see a monthly snapshot of current usage and estimated projections

#### 2015 STARDoc - Mapping Options and Asset Management

- Allows mapping of other IT devices (Wireless Access Points, IP Cameras, Projectors, VolP Phones, etc.)
- IT Asset Management tracks all IT purchases, warranty expirations, etc.

### SPC TIMELINE (Continued)

#### 2018 STARDoc - Improved Pinpointing of Budget and Communications

- · Improved pinpointing of machines projected to go over budget
- Facilitate communication with your vendor's service manager
- Request service history on any given printer or copier

#### 2019 STARDoc – Service Histories, Chromebook Bid

- Mandatory annual fleet service history: Provides data on the overall reliability of the fleet.
- SPC's Chromebook bid allowed organizations to piggyback off our cooperative pricing. Many schools like SAU 67 Bow and SAU 57 - Salem benefited from this pricing.
- Five-Year Fleet Management (FYFM): Projecting out five-year costs for all equipment based on current and past usage.

#### 2020 Mock Bids - Warranty and Relief Fund

- Mock Bids: allows us to show where a client's pricing would come in without having to go out to bid. This allows them to buy off an existing bid, thus saving time and money.
- Warranty and Relief Fund: Due to the pandemic, there are serious upheavals in the industry. In an effort to cushion our clients, this fund was established. For more information, see the last page of the Annual Report.

#### 2020 Chromebook Bid

- Third year in a row, awarding primarily to Y & S Technologies for Lenovo
- Sold 3,379 units to 17 clients for just under \$815k in sales

### 2021 Vendor Services and Warranty Relief Equipment

- Vendor Bid Portal allows vendors to electronically submit bids, ensuring accuracy and saving time when calculating bid
  results for presentation.
- Premier Vendors Classification notes which vendors are not only cooperative to SPC bids but who demonstrate willingness to support SPC's processes before, during, and after the bid.
- Warranty Relief Equipment Base: Premier Vendors will have access to SPC-traded high-quality, low-meter machines. For more information, see the last page of the Annual Report.

#### 2022 SPC Roadmap

- STARDoc Upgrade: Plans are being made to give STARDoc a more modern facelift.
- Internal restructuring to ensure our clients receive the best possible service from SPC.

### **EQUIPMENT HEALTH STATUS**

Total Number of Machines							
Total Black Photocopiers & MFPs:	4						
Total Color Photocopiers & MFPs:	7						
Total Black Network Printers:							
Total Color Network Printers: 2							
Total Removed From Service:	0						
# of Units Not in Use for FY21		0					
# of Units OFF Warranty**		0					
# of Units Approaching End of Warranty		0					
# of Units Overused		0					
# of Units Underused		0					
Contract Commencement Date	07/01/2019						
All Warranties and Service Contracts Expire	06/30/2024						
# of Annual Payments Left on Lease	2						
SPC's FM Audit Print Management Software Loaded	Yes						
Printer Contract Signed	Yes						

<sup>\*\*</sup>NOTE: When a machine goes off warranty, it does not mean that the service contract expires. It simply means that if a replacement machine becomes necessary, it may not be at "no charge."

#### Dear Amanda,

Client budgets have been significantly impacted for the past two years because of the COVID-19 restrictions. Black usage dropped again by a significant average because of the change to working remotely most of the year. Black pre-COVID usage averaged 2,291 copies per student but this year is down to 1,284 copies per student ... your average is 1,931. Color pre-COVID usage averaged 216 copies per student but this year is down to 182 copies per student ... your average is 270.

Your vendor seems to be taking good care of your fleet (see Service History Report). We can review and discuss any concerns you may have at our meeting.

Sincerely,

Skip

#### NHSAU 45 - Moultonborough Patrick Andrew

PO Box 419

#### Moultonborough, NH 03254

Five-Year Basis beginning with the 2019/2020 Fiscal Year

Copies-per-Year: 1,606,358

#### Present vs. Proposed Recommendations as of 7/1/2019

#### PRESENT SITUATION

- 1) Guarantees on Photocopiers...1 Year
- 2) Annual Price Ceilings Left... 1 Year
- 3) High Volume Console Units with 3 Million plus.....5
- 4) Units to be Traded...44
- 5) Photocopiers...6
- 6) Color Photocopiers...0
- 7) MFP's... 1
- 8) Printers....43 with 7 Color Units

Total number of Units...51

- 9) Duplex's...21
- 10) Finisher's...6

- PROPOSED SITUATION
- 1) Guarantees for both New, Recons & Used Photo's...Five+ Years
- 2) 5% or CPI Annual Ceilings, whichever is less...Five+ Years
- 3) High Volume Console Units with 3 Million plus...6
- 4) Replaced... 20 New
- 5) Photocopiers...8 with Secure Print/Confidential Mailbox
- 6) Color Photocopiers...5
- 7) MFP's... 3
- 8) Printers...15 with 2 Color Units

Total number of Units...26 closing out 25 (Right Sizing)

- 9) Duplex's... 22
- 10) Finisher's... **8**

#### Overall Description of Equipment Fleet:

Presently, you have Four different Manufacturers & Twenty-Five different Models that are costing you \$0.025 per black print & \$0.15 for Color with some units not under a CPC agreement. The new arrangement will shift to one manufacturer with one Vendor servicing everything. This will greatly reduce cost and improve reliability. In addition, we will implement google cloud print on all devices that will continue to cut back on your overall printing.

#### Capital:

Presently, you have Two commercial leases with two separate leasing companies that are not coterminous. They will be paid off on July 1st 2019 and the equipment shipped back by SPC. (SPC has calculated the cost of returning leased equipment into the final numbers below.) With the new arrangement, you will have one 'municipal' master lease at 3.75% interest to be assigned to Franklin Savings Bank. Your first of five annual lease payments will be due on August 1'st 2019.

#### Service & Supplies:

Considering all of your consumable cost centers including service you are averaging \$0.007289 for black and \$0.15 for Color. The new contract will come in at a CPC of \$0.004081 for Black and \$0.039332 for Color.

#### **Vendor Packages:**

SPC will bring you multiple different vendor combinations, matching up the best technology available to meet your needs. We would like to highlight the most qualified bid KMBS with Konica Minolta (Best Package) for your School District.

	<u>Cost Center</u>	Present	KMBS with Konica Minolta
1.	Service & Supplies Color Photo only	\$12,865.50	\$3,416.59
2.	Service & Supplies Black Photo only	\$11,235.95	\$6,161.33
3.	Annual Muni Lease	\$13,863.64 > 6 New	\$20,584.74 > 20 New
4.	Potential Upgrades (#14 Owned Printers)	\$4,900.00	\$00.00
	Totals	<del>\$42,865.09</del>	<b>\$30,16</b> 2.66

**Annual Cost Savings** \$12,702.43

The successful bidders will have a blanket servicing contract that includes all consumables excluding only staples and paper for all the equipment that is under their factory authorized ability to service. They will provide one easy 'Cost per Copy' billing plan done twice a year in July & January with a reconciliation invoice in June. Your service contract will be fixed through June 30th, 2020. A contract extension has been negotiated for four more years, which will have an annual price ceiling of five percent or CPI, whichever is less. You however, only commit funds for one-year at a time to the servicing vendor. And even this scenario allows you to upgrade, lowering the service costs, if it is to your advantage to go out to bid at any time. SPC will set up both the service- supply contracts and the warranty cards with the successful bidding vendors.

Security package: Hard Drive Wipes are included in these prices.

<sup>\*</sup> Note that with the last upgrade only 6 New units were purchased while 20 New units are part of the lease. Over 5 years, SPC will save the district \$63,512.15.

## NON-CONTRACTED DEVICES

Make - Model	Serial Number	IP Address	Last Update
KONICA-MINOLTA BIZHUB 3320	A6WP011006375 (CLS-LabBW)	10.0.10.250	2021-09-22 07:19:41

### FIVE-YEAR FLEET MANAGEMENT (FYFM)

We have all heard the saying that Information is Power! Beginning with your next upgrade, FYFM will put you in the driver's seat.

#### Purpose of FYFM:

Interactive Tool you can alter with your printing habits. With the click of one button, it will incorporate both past, present and future usage, flagging any potential problematic areas. 'Right-Sized Print Management' will help to eliminate overused color copiers.

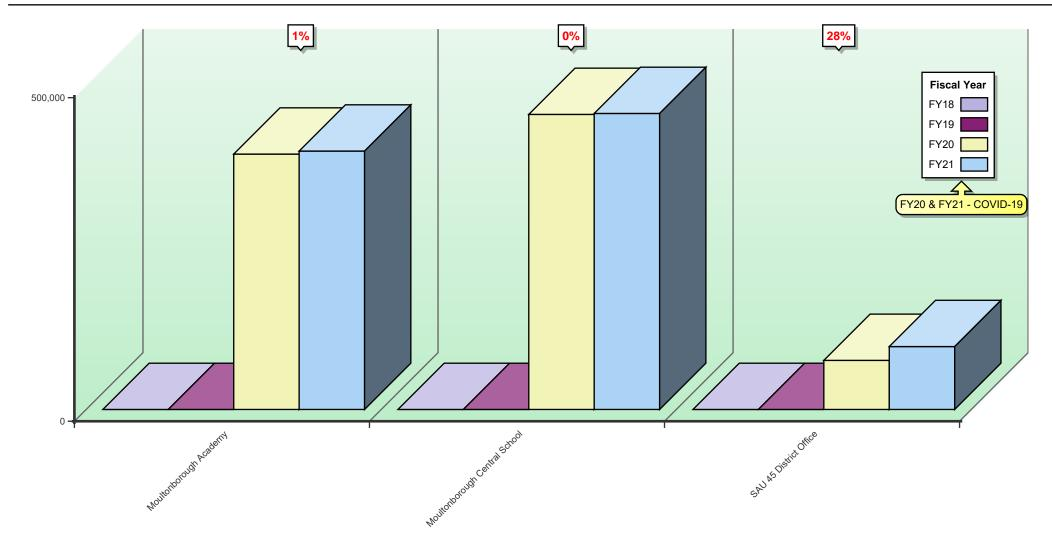
#### Setting up Future Budgets:

Projecting out your cost is crucial in setting up your budgets. With FYFM you will be able to take control of your future cost for the entire life of your fleet of copiers, MFP's and printers. STARDoc currently studies your printing habits and projects out for about eight months. FYFM will be able to project out your cost and volume for the entire life of your fleet, usually five years out.

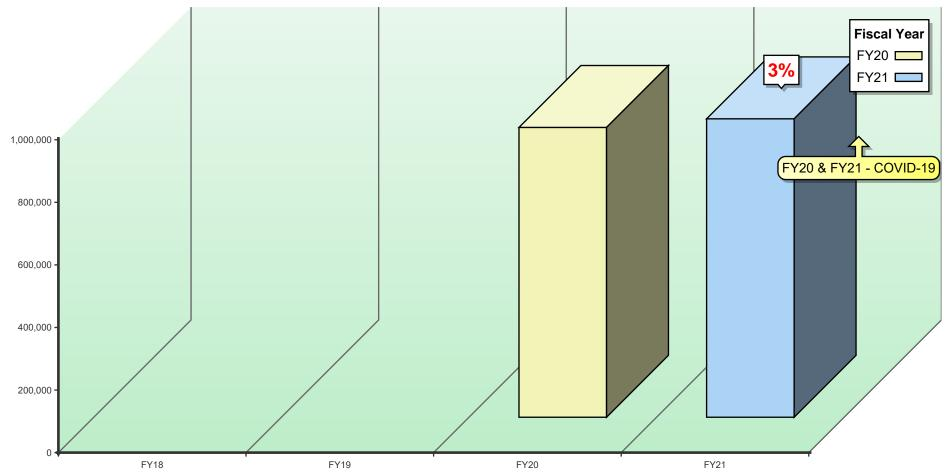
#### Problematic Machines:

How would you know if your equipment is truly malfunctioning and needs to be replaced under warranty? FYFM will compare your service calls to all SPC's clients for like models and speeds. It will provide you with the number of service calls in a fiscal year and the average copies between calls so that you will know if your equipment is running efficiently and/or needs to be replaced under warranty at no charge. In awarding future bids, you will be able to see which company and which manufacturer is operating the best in your geographic area.

## ANNUAL BLACK VOLUME BY LOCATION



## ANNUAL BLACK VOLUME OVERALL



% amount equals the overall increase or decrease between Previous Year & Current Year

### AVERAGE STUDENT-TO-COPY USAGE - BLACK

Using the projected costs by building as the basis, this table represents the projected average usage and cost per student for each building.

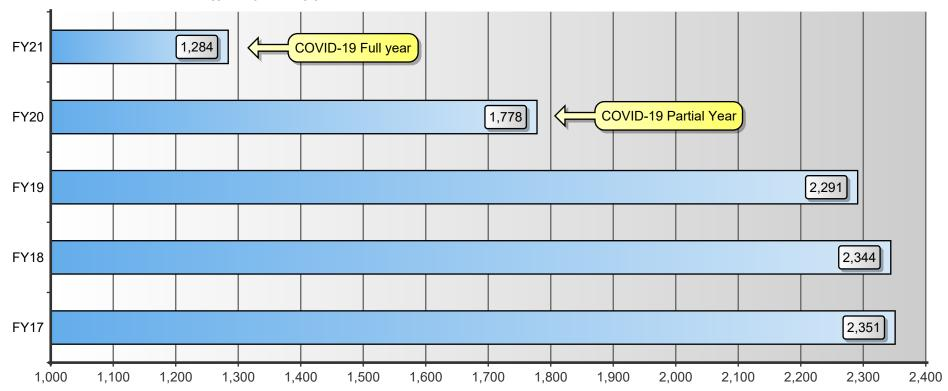
Building	Student Population	Annual Black Volume	Total School Cost*	Average Annual Black Prints Per Student	Average Annual Black Cost Per Student
Moultonborough Academy	303	399,276	\$12,396.97	1,318	\$40.91
Moultonborough Central School	191	457,396	\$14,128.92	2,395	\$73.97
SAU 45 District Office	0	97,174	\$3,107.80	0	\$0.00
Totals	494	953,846	\$29,633.70	1,931	\$59.99

<sup>\*</sup>Total School Cost refers to the cost of Service & Supplies, Paper, and Equipment. See Projected Equipment Costs by Building table later in this report.

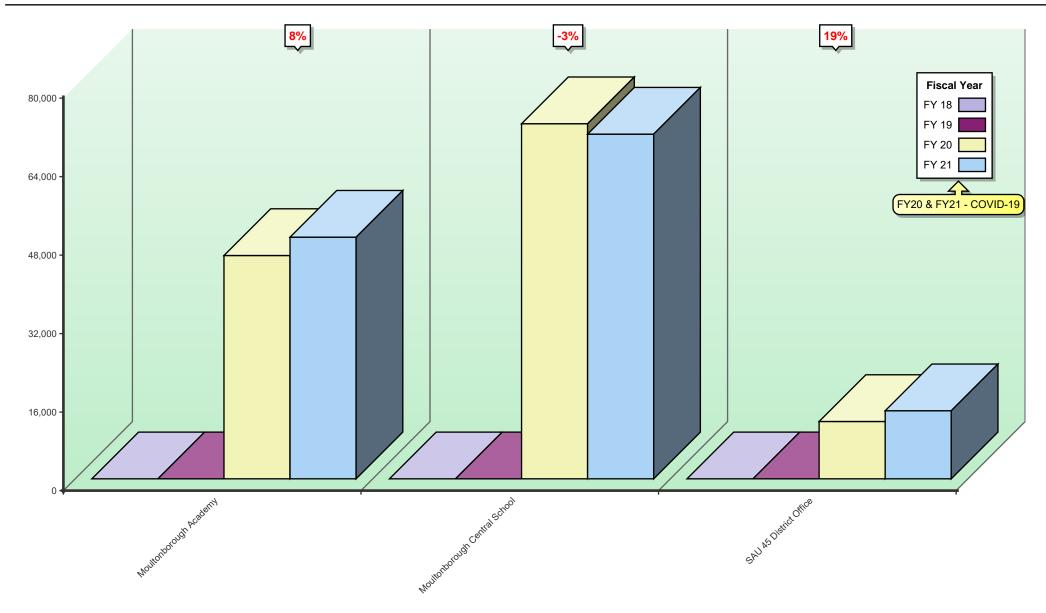
This is an SPC comparison contrasting your district with other client school districts throughout the states of Maine, New Hampshire, and Vermont. By comparing to the Average Student to Copy Usage, this will help you to set up future budgets if student populations increase or decrease within the district or if you plan to build an addition or a new school.

	Total Student Population	Total Annual Volume	Total District Cost*	Annual Copies Per Student	Annual Cost Per Student
All Schools w/Student Populations	74,829	96,111,166	\$2,941,043.66	1,284	\$39.30

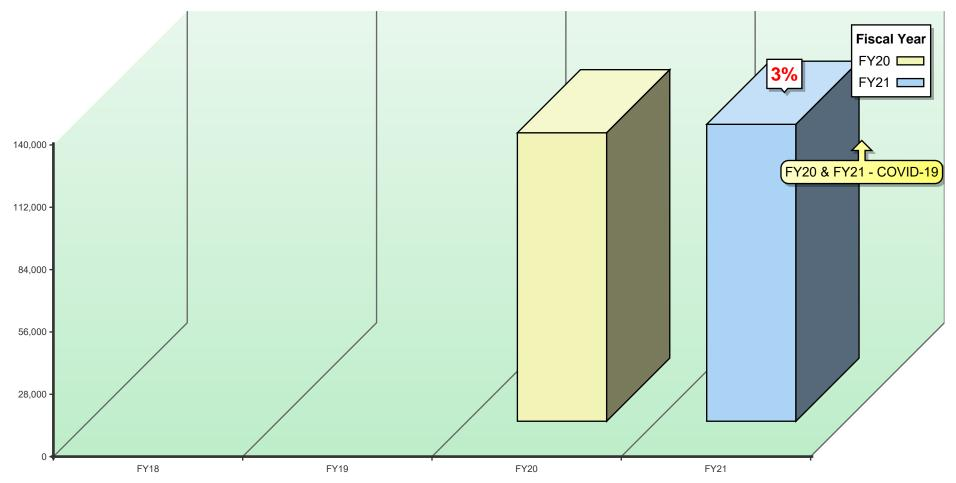
\*Total District Cost refers to the cost of Service, Supplies, Paper, and Equipment.



## ANNUAL COLOR VOLUME BY LOCATION



## ANNUAL COLOR VOLUME OVERALL



% amount equals the overall increase or decrease between Previous Year & Current Year

### AVERAGE STUDENT-TO-COPY USAGE - COLOR

Using the projected costs by building as the basis, this table represents the projected average usage and cost per student for each building.

Building	Student Population	Annual Color Volume	Total School Cost*	Average Annual Color Prints Per Student	Average Annual Color Cost Per Student
Moultonborough Academy	303	49,251	\$1,997.04	163	\$6.59
Moultonborough Central School	191	70,253	\$3,022.05	368	\$15.82
SAU 45 District Office	0	13,873	\$1,134.68	0	\$0.00
Totals	494	133,377	\$6,153.77	270	\$12.46

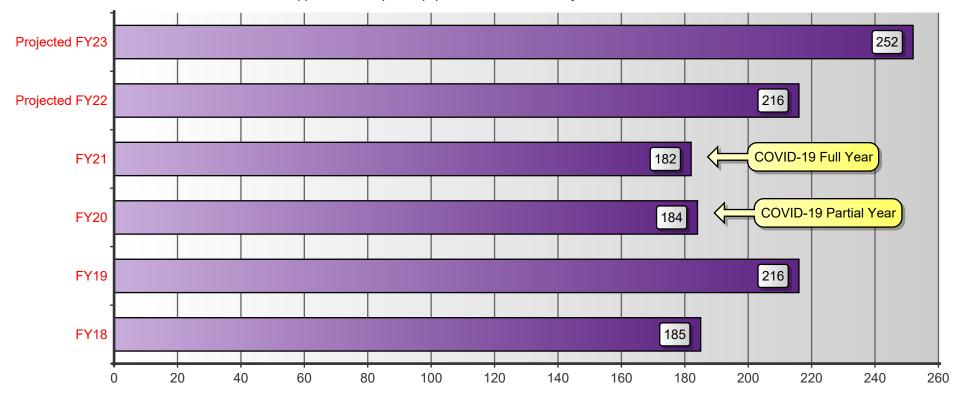
<sup>\*</sup>Total School Cost refers only to Service & Supplies as Paper and Equipment are included in the previous table for black prints.

Note: STARDoc tool will flag any future high color usage. See page 36 of STARDoc Features. Current industry ratio averages 182 color prints per student per year. Your color volume this year averages 270 per student. Please contact our SPC technical team to provide training to your staff if your usage is too high.

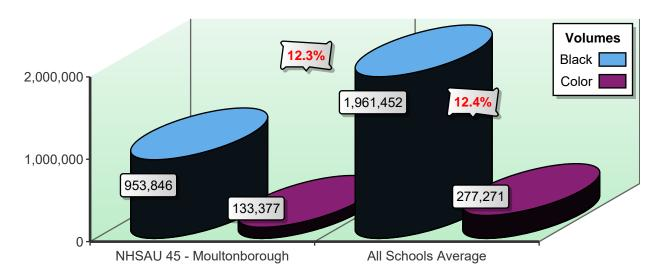
This is an SPC comparison contrasting your district with other client school districts throughout the states of Maine, New Hampshire, and Vermont. By comparing to the Average Student to Copy Usage, this will help you to set up future budgets if student populations increase or decrease within the district or if you plan to build an addition or a new school.

	Total Student Population	Total Annual Volume	Total District Cost*	Annual Copies Per Student	Annual Cost Per Student
All Schools w/Student Populations	74,829	13,586,276	\$651,358.83	182	\$8.70

<sup>\*</sup>Total District Cost refers to the cost of Service, Supplies, and Paper. Equipment is calculated only into the Black Volume.



### COLOR-TO-TOTAL VOLUME COMPARISON



### SPC Analysis

COLOR printing plummeted from FY19 to FY20 by 20%, but overall it only dropped by just over 2% between FY20 and FY21, even though COVID restrictions affected only three months of FY20 while it affected all of FY21. This indicates that once restrictions are lifted, color usage will again significantly increase. Obviously some color printing is necessary, but if it is not monitored properly, it could blow up your entire printing budget. The best time to financially achieve the color control goal is when you do your next upgrade. For that recommendation, please review the Health Status page.

SOLUTION: SPC has incorporated into our bids Right-Sized Print Management software that pinpoints the problematic locations and implements tailor-made software that controls your color printing. Instead of forcing the entire organization to change all printing habits, SPC focuses only on problematic locations.

### EQUIPMENT USAGE & RECOMMENDATIONS

The usage analysis shown here provides an overview of the usage of each piece of equipment currently under contract and monitored by SPC.

Date of Last Upgrade: 07/01/2019

Make-Model / Speed Serial Number / Vendor ID			FY2I		
Life Expectancy / Model Intro Date	07/01/2020	06/30/2021	Annual	Cost/Copy	
Equipment Type / Vendor	Meter Meter	Meter	Volume	Annual Cost	Recommendations
Moultonborough Academy					
Media Center					
Konica Minolta BHC458 / 45 PPM	51,061	121,119	70,058	\$0.00321	None at this time.
A79M0II045422 / 9502 7654				\$224.89	
1,000,000 / 08/2016	34,081	68,279	34,198	\$0.03897	
Color Photocopier / KMBS				\$1,332.70	
Media Center					
HP Laser Jet Enterprise M506dn / 45 PPM	163,704	164,971	1,267	\$0.01630	None at this time.
PHBGRI1262 / 9467 2078		·	·	\$20.65	
1,000,000 / 10/2015	0	0	0	\$0.00000	
Black Network Printer / KMBS				\$0.00	
Music Teacher					
HP Laser Jet Pro M402dn / 40 PPM	3,783	5,283	1,500	\$0.01630	None at this time.
PHBHF65359 / 9467 2082	,	,	,	\$24.45	
1,000,000 / 10/2015	0	0	0	\$0.00000	
Black Network Printer / KMBS				\$0.00	

Make-Model / Speed					11110710 10	Moditoria
Serial Number / Vendor ID			FY2I			
Life Expectancy / Model Intro Date	07/01/2020	06/30/2021	Annual	Cost/Copy		
Equipment Type / Vendor	Meter	Meter	Volume	Annual Cost	Recommendations	
Nurse						
Konica Minolta BH3602P / 35 PPM	950	2,335	1,385	\$0.00615	None at this time.	
AAFK011000266 / 9499 5740				\$8.52		
500,000 / 08/2018	0	0	0	\$0.00000		
Black Network Printer / KMBS				\$0.00		
B. Biol Add a Dr.						
Room BIOI Athletic Director						
Konica Minolta BH3602P / 35 PPM	1,863	3,473	1,610	\$0.00615	None at this time.	
AAFK011000251 / 9499 5739				\$9.90		
500,000 / 08/2018	0	0	0	\$0.00000		
Black Network Printer / KMBS				\$0.00		
Room B123 Main Office						
Konica Minolta BH3602P / 35 PPM	4,829	10,044	5,215	\$0.00615	None at this time.	
AAFK011000260 / 8702 4998	4,029	10,044	J,21J	\$32.07	None di mis iine.	
· · · · · · · · · · · · · · · · · · ·	0	0	0	·		
500,000 / 08/2018	0	0	0	\$0.00000		
Black Network Printer / KMBS				\$0.00		
Room BI23 Main Office						
Konica Minolta BHC558 / 55 PPM	36,493	73,127	36,634	\$0.00321	None at this time.	
A79K011022514 / 9494 4477	30 <sub>1</sub> 4 /3	1 5/121	50,054	\$117.60	Tone of this line.	
3,000,000 / 02/2017	4,354	13,854	9,500	\$0.03897		
Color Photocopier / KMBS	4,554	15,054	7,300	\$370.22		
Coloi i nolocopiei / Ki ibo				φ310.22		

Make-Model / Speed					11110710 10	mountons
Serial Number / Vendor ID	07 (01 /2020	0/ /20 /2021	FY2I	G(G		
Life Expectancy / Model Intro Date	07/01/2020	06/30/2021	Annual	Cost/Copy	D 1 . e	
Equipment Type / Vendor	Meter	Meter	Volume	Annual Cost	Recommendations	
Room C105 Drafting						
Konica Minolta BH3602P / 35 PPM AAFK011000256 / 9499 5738	1,508	2,538	1,030	\$0.00615 \$6.33	None at this time.	
500,000 / 08/2018	0	0	0	\$0.00000		
Black Network Printer / KMBS				\$0.00		
Room D104 Guidance Secretary						
Konica Minolta BH3602P / 35 PPM	2,134	5,158	3,024	\$0.00615	None at this time.	
AAFK011000272 / 9499 5376	,	,	,	\$18.60		
500,000 / 08/2018	0	0	0	\$0.00000		
Black Network Printer / KMBS				\$0.00		
Room DII7 SPED						
Konica Minolta BH4422 / 42 PPM	11,465	28,011	16,546	\$0.00615	None at this time.	
AAFM011000328 / 9494 4459	,	,	,	\$101.76		
1,000,000 / 08/2018	0	0	0	\$0.00000		
Black Laser MFP / KMBS				\$0.00		
Room D128 Business Lab						
Konica Minolta BH3602P / 35 PPM	5,197	9,079	3,882	\$0.00615	None at this time.	
AAFK011000522 / 9499 5737	·	·	•	\$23.87		
500,000 / 08/2018	0	0	0	\$0.00000		
Black Network Printer / KMBS				\$0.00		

### NHSAU 45 - Moultonborough

Make-Model / Speed					NHSAU 45 - Moultonb
Serial Number / Vendor ID Life Expectancy / Model Intro Date Equipment Type / Vendor	07/01/2020 Meter	06/30/2021 Meter	FY21 Annual Volume	Cost/Copy Annual Cost	Recommendations
Room El03					
Konica Minolta BH658 / 65 PPM AA6R011004944 / 9494 4458	134,107	245,765	111,658	\$0.00401 \$447.75	None at this time.
4,000,000 / 05/2017 Black Photocopier / KMBS	0	0	0	\$0.00000 \$0.00	
Room E104					
Konica Minolta BHC3350i / 35 PPM A93E011001219 /	6,565	11,934	5,369	\$0.00401 \$21.53	None at this time.
750,000 / 04/2019 Color Laser MFP / KMBS	7,218	12,771	5,553	\$0.04388 \$243.67	
Teachers' Room					
Konica Minolta BH658 / 65 PPM AA6R011003271 / 9494 4451	132,811	272,909	140,098	\$0.00401 \$561.79	None at this time.
4,000,000 / 05/2017 Black Photocopier / KMBS	0	0	0	\$0.00000 \$0.00	
		Subtotal Black	399,276	\$1,619.71	
		Subtotal Color	49,251	\$1,946.58	

Make-Model / Speed						
Serial Number / Vendor ID			FY2I			
Life Expectancy / Model Intro Date	07/01/2020	06/30/2021	Annual	Cost/Copy		
Equipment Type / Vendor	Meter	Meter	Volume	Annual Cost	Recommendations	
Moultonborough Central School						
Basement						
Konica Minolta BH808 / 80 PPM A8KN011010671 / 9494 4453	195,138	376,566	181,428	\$0.00401 \$727.53	None at this time.	
4,000,000 / 06/2016 Black Photocopier/KMBS	0	0	0	\$0.00000 \$0.00		
Media Center						
Konica Minolta BHC458 / 45 PPM A79M011044431 / 9494 4452	99,733	259,319	159,586	\$0.00321 \$512.27	None at this time.	
1,000,000 / 08/2016 Color Photocopier / KMBS	43,767	86,822	43,055	\$0.03897 \$1,677.85		
Madia Canta						
Konica Minolta BH4702P / 50 PPM	12,238	37,940	25,702	\$0.00615 \$158.07	None at this time.	
2,000,000 / 08/2018 Black Network Printer / KMBS	0	0	0	\$0.00000		
Room RIDS Nursa's Office						
HP Laser Jet Pro M402dn / 40 PPM	7,207	11,443	4,236	\$0.01630 \$69.05	None at this time.	
1,000,000 / 10/2015 Black Network Printer / KMBS	0	0	0	\$0.00000 \$0.00		
4,000,000 / 06/2016 Black Photocopier/KMBS  Media Center Konica Minolta BHC458 / 45 PPM A79M011044431 / 9494 4452 1,000,000 / 08/2016 Color Photocopier / KMBS  Media Center Konica Minolta BH4702P / 50 PPM AAFH011007753 / 9494 4455 2,000,000 / 08/2018 Black Network Printer / KMBS  Room B128 Nurse's Office HP Laser Jet Pro M402dn / 40 PPM PHBHJ36771 / 9467 2077 1,000,000 / 10/2015	99,733 43,767 12,238 0	259,319 86,822 37,940 0	159,586 43,055 25,702 0	\$0.00000 \$0.00 \$0.00321 \$512.27 \$0.03897 \$1,677.85 \$0.00615 \$158.07 \$0.00000 \$0.00	None at this time.	

Make-Model / Speed					MIIOAO 43 - Moditori
Serial Number / Vendor ID			FY2I		
Life Expectancy / Model Intro Date	07/01/2020	06/30/2021	Annual	Cost/Copy	
Equipment Type / Vendor	Meter	Meter	Volume	Annual Cost	Recommendations
	,		•	,	,
Room B132 Main Office					
Konica Minolta BHC558 / 55 PPM	90,973	138,322	47,349	\$0.00321	None at this time.
A79K0II022452 / 9502 7655	70/710	.00,022	11,617	\$151.99	. vene en mie miner
3,000,000 / 02/2017	6,070	15,342	9,272	\$0.03897	
Color Photocopier / KMBS	,	,	,	\$361.33	
·					
Room B132 Principal					
HP Color Laser Jet M452dn / 28 PPM	2,210	2,665	455	\$0.01630	None at this time.
VNB3K11946 / 9467 2081				\$7.42	
500,000 / 10/2015	15,522	16,993	1,471	\$0.12537	
Color Network Printer / KMBS				\$184.42	
Room B207					
HP Laser Jet Pro M402dn / 40 PPM	25,662	25,942	280	\$0.01630	None at this time.
PHBHJ16617 / 9467 2079	25,002	25,742	200	\$4.56	Tone of this lime.
1,000,000 / 10/2015	0	0	0	\$0.00000	
Black Network Printer / KMBS				\$0.00	
Room C308					
Konica Minolta BHC3350i / 35 PPM	34,576	72,936	38,360	\$0.00401	None at this time.
A93E0II001270 /	04,010	12,700	30,000	\$153.82	rene ar and anne.
750,000 / 04/2019	21,560	38,015	16,455	\$0.04388	
Color Laser MFP / KMBS	,	,	,	\$722.05	
		Subtotal Black	457,396	\$1,784.71	
		Subtotal Color	70,253	\$2,945.65	
		Subidial Coloi	10,233	42174J.UJ	

Make-Model / Speed					11110710 10 111	· · · · · · · · · · · · · · · · · · ·
Serial Number / Vendor ID			FY2I			
Life Expectancy / Model Intro Date	07/01/2020	06/30/2021	Annual	Cost/Copy		
Equipment Type / Vendor	07/01/2020 Meter	00/30/2021 Meter	Volume	Annual Cost	Recommendations	
Equipment Type / Vendor	rielei	rielei	Volume	Allitudi Cosi	Recommendations	
SAU 45 District Office						
Copy Room						
Konica Minolta BHC558 / 55 PPM	57,308	120,808	63,500	\$0.00321	None at this time.	
A79K011022506 / 9494 4476				\$203.84		
3,000,000 / 02/2017	8,495	15,825	7,330	\$0.03897		
Color Photocopier/KMBS				\$285.65		
Hallway						
Konica Minolta BH3602P / 35 PPM	3,933	8,494	4,561	\$0.00615	None at this time.	
AAFK011000247 / 9499 5735	3,933	0,494	4,501	\$28.05	None di inis lime.	
500,000 / 08/2018	0	0	0	\$0.00000		
Black Network Printer / KMBS	O	O	O	\$0.00		
bidek Network Hilliet / Ki ibb				Ψ0.00		
Secretary						
Konica Minolta BH4702P / 50 PPM	9,704	31,769	22,065	\$0.00615	None at this time.	
AAFH011007780 / 9502 7647			·	\$135.70		
2,000,000 / 08/2018	0	0	0	\$0.00000		
Black Network Printer / KMBS				\$0.00		
SPED Assistant						
HP Color Laser Jet M452dn / 28 PPM	6,339	13,387	7,048	\$0.01630	None at this time.	
VNB3M24376 / 9467 2080	0,007	10,001	1,040	\$114.88	Tone of this lime.	
500,000 / 10/2015	7,069	13,612	6,543	\$0.12537		
Color Network Printer / KMBS	1,007	10/012	0,040	\$820.30		
				<del>+020.00</del>		
		Subtotal Black	97,174	\$482.47		
		Subtotal Color	13,873	\$1,105 <i>.</i> 95		
			/	1-7		

#### NHSAU 45 - Moultonborough

·		FY21 Annual Volume	Cost/Copy Annual Cost	
	District Wide Black Totals District Wide Color Totals	953,846 133,377	\$3,886.88 \$5,998.17	Your Avg Color CPC is \$0.0450

Estimated color cost savings with your next bid: \$7,856.94 over five years. Our bids are coming in at an average of \$0.03319, with our compensation included.

### SPC SERVICE & SUPPLY COST SAVINGS

These tables compare your equipment cost per copy for service and supplies (black prints or copies only) before becoming an SPC client on 07/01/2019 with your projected cost per copy for the new fiscal year through SPC. Annual Volume represents actual FY 21 black print usage. The second table represents your annual and five-year cost savings compared to your previous cost per copy rate.

#### BEFORE SPC

Current Volume	Prior CPC	Average Annual Cost
953,846	\$0.00732	\$6,982.15

#### **CURRENTLY WITH SPC**

Current Volume	Current CPC*	Current Cost	Cost Savings	5 Year Savings
953,846	\$0.00407	\$3,882.15	\$3,100.00	\$15,500.00

<sup>\*</sup>This CPC is an average of your copiers and printers together. Your copier cpc is substantially lower than this average.

Today the Cooperative Buying of SPC has netted annual cost savings, on average, of \$3,100.00 x 2 years as a Client = \$6,200.00 Cost Savings!

### PROJECTED EQUIPMENT COSTS BY BUILDING - BLACK

This table represents PROJECTED expenses for BLACK prints or copies by building based on recent activity. Approximate current paper case costs and averaged current annual lease payments are figured in to provide budget information for the upcoming fiscal year.

Building	Projected Black Volume	Projected Black Usage Cost	Approximate Paper Cost	Average Annual Equipment Cost	Total Proj Black Usage Cost
Moultonborough Academy	399,276	\$1,660.35	\$2,156.09	\$8,580.53	\$12,396.97
Moultonborough Central School	457,396	\$1,829.44	\$2,469.94	\$9,829.55	\$14,128.92
SAU 45 District Office	97,174	\$494.77	\$524.74	\$2,088.29	\$3,107.80
TOTALS	953,846	\$3,984.56	\$5,150.77	\$20,498.37	\$29,633.70

#### SPC EQUIPMENT BIDS:

During FY21, our cooperative bids achieved significant cost savings. Despite seeing inflation in almost all markets, with a 5.7% increase on the price index, our bids dropped about 7% for existing clients! So compared to inflation from one year to the next, we achieved a 12% drop! Therefore, based on our results this past year, we feel we can save you another \$7,960.65 if you did an upgrade.

Current bids are coming in between 12% to 17% of Retail compared with the current Salesman's Cost of 50% of Retail.

For Example: A 90-copy-per-minute Ricoh IM9000 black photocopier with RADF, Duplexing, Finisher, 3-Hole Punch, CIF-Print-Color Scan-Hard Drive for Secure Print with a Retail Cost of \$44,743 can be purchased for \$6,453... That's I4% of Retail Our prices are negotiated with and supported directly by the manufacturer.

## PROJECTED EQUIPMENT COSTS BY BUILDING - COLOR

This table represents PROJECTED expenses for COLOR prints or copies by building based on recent activity. Current paper case costs and averaged annual lease payments are NOT figured in to this table, as they are covered in the black prints report.

Building	Projected Color Volume	Service & Supply Cost
Moultonborough Academy	49,251	\$1,997.04
Moultonborough Central School	70,253	\$3,022.05
SAU 45 District Office	13,873	\$1,134.68
TOTALS	133,377	\$6,153.77

### SERVICE & SUPPLY USAGE PROFILE BY VENDOR - BLACK

This table represents ACTUAL and PROJECTED Service & Supply expenses for BLACK usage broken down by equipment type and vendor. Under SPC's Simplified Billing Program, SPC will invoice you directly for 50% of the Projected Annual Volume in July and January, and then reconcile based on actual usage in June. Cost per copy typically increases by 5% or CPI annually, whichever is less. FY22 increase is 2.6%.

Vendor	Equipment Type	FY21 Black Volume	FY21Color Cost/Copy	FY21 Black S & S Costs	FY22 Black Cost/Copy	FY22 Projected Black S & S Costs
Konica-Minolta Business Solutions	Black Laser MFP	16,546	\$0.00615	\$101.76	\$0.00631	\$104.41
Konica-Minolta Business Solutions	Black Network Printer	68,474	\$0.00615	\$421.12	\$0.00631	\$432.07
Konica-Minolta Business Solutions	Black Network Printer	7,283	\$0.01630	\$118.71	\$0.01672	\$121.77
Konica-Minolta Business Solutions	Black Photocopier	433,184	\$0.00401	\$1,737.07	\$0.00411	\$1,780.39
Konica-Minolta Business Solutions	Color Laser MFP	43,729	\$0.00401	\$175.35	\$0.00411	\$179.73
Konica-Minolta Business Solutions	Color Network Printer	7,503	\$0.01630	\$122.30	\$0.01672	\$125.45
Konica-Minolta Business Solutions	Color Photocopier	377,127	\$0.00321	\$1,210.58	\$0.00329	\$1,240.75
TOTALS AND AVERAGES		953,846	\$0.00407	\$3,886.88	\$0.00418	\$3,984.56

### SERVICE & SUPPLY USAGE PROFILE BY VENDOR - COLOR

This table represents ACTUAL and PROJECTED Service & Supply expenses for COLOR usage broken down by equipment type and vendor. Under SPC's Simplified Billing Program, SPC will invoice you directly for 50% of the Projected Annual Volume in July and January, and then reconcile based on actual usage in June. Cost per copy typically increases by 5% or CPI annually, whichever is less. FY22 increase is 2.6%.

Vendor	Equipment Type	FY21 Color Volume	FY21 Color Cost/Copy	FY21 Color S & S Costs	FY22 Color Cost/Copy	FY22 Projected Color S & S Costs
Konica-Minolta Business Solutions	Color Laser MFP	22,008	\$0.04388	\$965.71	\$0.04502	\$990.80
Konica-Minolta Business Solutions	Color Network Printer	8,014	\$0.12537	\$1,004.72	\$0.12863	\$1,030.84
Konica-Minolta Business Solutions	Color Photocopier	103,355	\$0.03897	\$4,027.74	\$0.03998	\$4,132.13
TOTALS AND AVERAGES		133,377	\$0.04497	\$5,998.17	\$0.04614	\$6,153.77

## LEASED/OWNED EQUIPMENT DETAILS

Total Number of Machines Under Contract	26
Number of Machines on Lease	0
Number of Machines Owned	0
Number of Rental/Loaner Machines	0
Lease Company	Franklin Savings Bank
Term	5 Annual
Annual Payment usually due on 8/1	\$20,498.37
Lease Start Date	07/01/2019
Lease End Date	08/01/2023
Remaining Payments	2

<sup>\*</sup>The Lease End Date has no bearing on Service & Supply and Warranty Contracts.

# STARDoc USER NAMES

Name	User Name
Amanda Bergquist	abergquist@sau45.org
Etienne Vallee	evallee@sau45.org
Kerri Porusta	kporusta@sau45.org
Todd Clifford	tclifford@sau45.org



## Benefits of partnering with SPC

### Top Benefits to our CLIENTS:

### 1. Cooperative Buying

- By definition, is a model that allows a group of buyers with a common interest to pool their buying power
  in order to negotiate more favorable pricing and better service. SPC's model allows you to pick your
  preferred vendor!
- SPC's pricing is so strong we pay for our own fee by acquiring prices lower than what you can do on your own.
- We will <u>save you money</u> benefiting from the combined purchasing power of more than 70 clients with over 4,500 devices doing 265 million copies and prints per year (pre-COVID). We purchase approximately 1,200 units annually with 72 million prints out to bid.
- We will <u>save you time</u> by preparing your bid, negotiating with vendors/manufacturers, presenting a total bid analysis, and managing the implementation.
- We will *save you frustration*. We manage your contracts for up to five years from the date of installation.

#### 2. Exclusive STARDoc Software

- STARDoc: System for Tracking And Reporting Documents.
- Maps all devices and sets up 'Interactive Live Floor Plans' of all printing devices, showing you a Before and After Upgrade look; provides a visual for all decision makers over the next five years.
- STARDoc studies your printing habits and is able to predict your year-end cost months in advance, before you receive your year-end reconciliation invoice.
- Sets up your next year's budget at the click of a mouse.

### 3. Simplified Billing Program

- · Removes the confusion out of billing.
- Eliminates variety of invoices from multiple vendors that come monthly and/or quarterly.
- THREE detailed, easy-to-read invoices are sent each year from ONE billing source.
- Reconciles all of your devices at the end of the year; you pay only for what you use; no minimums.

### 4. Five-Year Equipment Replacement Schedule

- SPC's staff surveys key locations that determine life of existing equipment.
- Specs out new equipment needed: Does not allow vendors to undersize during the bidding process.
- Manages the entire bid process down to the install.

### 5. Annual Report

- A crucial document that extends the life of your equipment, often getting 8 to 10 years of guaranteed performance! Flags copying trends within your organization such as overusage.
- You get an overview of your current equipment situation, reports associated with copying and printing costs and, if needed, recommendations for addressing situations posing a problem.

#### 6. Vendor Neutral

- SPC does not recommend just one brand; we suggest what's best for you with serviceability in mind.
- We present you with the bid results and offer recommendations, yet the decision is yours to make.

SPC has been serving their clients since 1988, saving millions of dollars along the way.

Based on current actual volumes and CPCs, SPC has generated Annual Savings of \$2 million for all of our clients. That translates into Savings of more than \$10 million over five years!



### **SPC Values Our Vendors**

#### Overall Benefits to Our Vendors

- Opportunities brought to vendor Over 1,200 units purchased in FY21 running over 72 million prints
- SPC is well respected in the industry
- SPC values our vendors and speaks highly of them to our clients
- National Contracts that are all negotiated with the manufacturers at your disposal

### Vendor Benefits Pre-Bid & During the Bid Process:

- Sharing of previous bid results that help you to negotiate with your manufacturers
- On-Site Survey of client requirements including mapping all devices
- Writing of the Five-Year Equipment Replacement Schedule (Bid Specs)
- Vendor Bid Portal: Greatly reduces bid input time; reduces time from bid submission to bid presentation to the clients in our cooperative
- Control of Bid Specs (Not allowing any vendor to underbid or offer discontinued equipment)
- Selling of vendors' 'Value Add' directly to our clients after the bids are in; Client has the right to pay more than low bid, if desired

### Vendor Benefits Before & During Installation

- Digital Needs Analysis: Matching up the machine to installation site
- Schedule and coordinate Vendor meeting with Client
- Cover the cost of ESP surge protectors, electrical wiring, computer interface and any unexpected costs
- Manage and audit installation
- Capture final meter reads and close books on old devices & contracts

### Vendor Ongoing Support

- · Yearly meter reads
- Simplified Billing: SPC manages billing and payment directly with Client and Vendor
- STARDoc: System for Tracking And Reporting Documents... Manages the budget
- · Annual Reports that flag machines that are being overused and underused thus improving reliability
- Mediating warranty issues in sensitive locations

### Why do some vendors hesitate to bid?

- Vendors worry that bidding will reduce their margins
- If word gets out on pricing, they feel that their other customers will call and ask for similar prices
- Lose control of their account as winning bidder may beat their pricing
- SPC bids are designed to keep specs equal for all, no chance of providing a lesser piece of equipment

SPC manages over 4,500 Photocopiers and Printers
Our relationship with our vendors has never been stronger!



### STARDoc Features

### Cost Projection by Department or Building

- Allows you to formulate next year's budget as early as December
- Allows you to see the projected usage bill in advance
- Tabulate total budgets and total costs district-wide
- Volume or cost pages allow you to pinpoint specific machines on the floorplans
- Timeline allows you to track historical volume and costs to compare current budget with past years

### Map your devices on Floorplans

- Identifies detailed information (IP address, serial number, vendor ID, CPC, consumed volume, toner and service alerts)
- Device Information tab allows easy access to the printer/copier web interface
- Asset Management (Servers, Wireless Access Points, IP Cameras, Projectors, Apple TVs)

### Floorplan Administration

- Allows IT and Business Manager to move devices around on floorplan
- Paper trail of device locations after summer break
- Shows Previous Devices, Present Equipment, and Proposed Equipment

### Contacts Page

- Control Access and Permissions to STARDoc
- Toggle Email All (Toner Alerts, Service Alerts, Monthly Audits)

### Device Listing Page

- Centralized location for detailed information of District's assets
- Exportable device listing to Excel or PDF
- Non-Reporting Device listing for devices that haven't reported for more than two weeks
- Tracks additional non-contracted devices
- IP Addresses and MAC addresses imported automatically
- Strikethrough on machines that have been removed

### Monthly Audits

- Monthly Cost Snapshot
- Shows number of devices not reporting to help improve projections accuracy

### Last Sync Date

• Shows the last time FM Audit synced for equipment

## Over-Budget Report

- Request service history on any machine right through STARDoc.
- Catch overused equipment early, before equipment begins to break down due to overuse.

### Five-Year Fleet Management (FYFM)

• Projects out five-year costs for all equipment based on current and past usage

### **NEW VENDOR CATEGORIES**

In the past we had two vendor categories: Cooperative and Uncooperative. In 2021 we added a third category:

### Premier: defined as consistently providing ...

- Quality bids to SPC
- Quality service with a four-hour or less average response time
- · Reliable equipment and competitive pricing
- Support to SPC and our mutual clients to resolve concerns
- Current Premier Vendors
  - Budget Document Technologies
  - Konica Minolta Business Solutions
  - National 1927
  - Ricoh USA
  - SymQuest Group

### Cooperative: defined as ...

 Providing bids as required but lacking in one or more areas listed above, or they have yet to provide a history of strong support

### Uncooperative: defined as ...

- Rarely submitting bids to SPC
- Encourages SPC clients to breach existing contracts and uindermines SPC's bid process

### WARRANTY RELIEF FUND

#### Why is it Needed?

With the recent pandemic, schools and businesses shut down. In FY20 credits owed were around \$389,000. However, your contracts stipulate that any unused service and supplies are to be refunded. While this may seem like good news, what if the vendor is unable or unwilling to repay those funds? Many companies outside of the copier industry are already filing for bankruptcy. SPC's legitimate concern is, what if this hits the copier industry and we can no longer access the funds owed to the client?

#### Other Concerns:

- Vendor refuses to honor a Warranty
- Equipment is no longer under a vendor Warranty
- Vendor refuses to honor a Service-and-Supply Contract at the agreed-upon pricing.
- Vendor gets sold to a venture capitalist entity or to a risky new owner with limited cash reserves

#### Purpose:

Since 1989, SPC's goal is to shelter our clients from Industry upheavals. This fund is to set aside monies that can be used by any client, if a need arises.

Funding Source: Initially, \$200,000 no-interest personal loan. To be paid back from two sources...

- Wholesale Trades... For over 10 years these funds have been set aside for warranty replacement units since the industry
  would provide the same cash price with or without the trade.
- Equipment Purchases... 2% of the gross will be set aside with each upgrade.

#### Who Benefits?

All SPC clients...like any insurance fund, by pooling funds from SPC's entire client base, any losses are eliminated.

### WARRANTY RELIEF EQUIPMENT BASE

#### Why is it Needed?

As with credits owed to clients for unused copies, sometimes equipment needs to be replaced or added but there are no funds in the budget. Rather than relying solely on the Warranty Relief Fund, SPC will have an inventory of high-quality, low-meter copiers and printers to use as replacements or additional equipment as needed at a lower cost to the client than a new machine.

#### Other Concerns:

- Equipment is no longer under a vendor Warranty
- Vendor refuses to honor a Warranty
- Equipment is damaged by user and not covered under the Warranty

#### Purpose:

• To replace or add a machine when needed

#### Who Benefits?

 All SPC clients...by pooling high-quality equipment from past client upgrades, equipment can be replaced with minimal impact on the client