Specialized Purchasing Consultants

1491 East Side River Road Dummer, NH 03588 (800)750-1538



FY21 Annual Report

With FY22 Projections

Bob Bradford RSU 20 - Searsport 6 Mortland Road Searsport, ME 04974



Specialized Purchasing Consultants Inc.Serving Maine, New Hampshire & Vermont since 1988

September 2021

Bob Bradford RSU 20 - Searsport 6 Mortland Road Searsport, ME 04974

Skip Tilton President

Corporate Office: 1491 East Side River Road Dummer, NH 03588 (800) 750-1538

VISIT US ON THE WEB: www.spccopypro.com

Dear Bob:

We at Specialized Purchasing Consultants wish to thank you for your continued confidence in us for the past 25 years. We hope we can continue this relationship for many years to come.

This year's Annual Report provides an overview of last year's reprographic equipment usage and status. We recognize that this was an unusual year and that accurate usage may not be fully reflected. However, it is still good to compare and review to see just how the pandemic has impacted usage. Recommendations have still been made to address any potential problem areas and help to avoid needless down time and improve equipment reliability.

Every year we strive to improve or enhance our services to save our clients time, money, and effort. Hopefully you have been able to benefit from these services, and we hope to continue to offer new services. In fact, one new service is the Client Warranty and Relief Fund. A description of this valuable service is provided in this year's report. We are pleased to continue offering all of our services to you at no additional charge.

We appreciate the opportunity to provide you with the best possible pricing, service, and equipment. We look forward to our meeting. Feel free to share your thoughts and feelings concerning your overall experience with SPC.

Sincerely,

Skip Tilton President

"Protecting Your Copier Interests"

TABLE OF CONTENTS

Meet Your Team	٠			•	•		٠	٠	•	•	•	•		٠	٠	٠	٠	٠	•	. 1
SPC Timeline							•								٠					. 2
Equipment Health Status			•												٠					. 4
Compare Present vs. Proposed																				. 6
Five-Year Fleet Management (FYFM)																				. 5
Bar Chart - Annual Black Volume By Location .																				. 7
Bar Chart - Annual Black Volume Overall															٠					. 8
Average Student to Copy Usage - Black			•												٠					. 9
Industry Average Copies per Student - Black																				10
Bar Chart - Annual Color Volume By Location .																				11
Bar Chart - Annual Color Volume Overall			•												٠					12
Average Student to Copy Usage - Color			•												٠					13
Industry Average Copies per Student - Color			•												٠					14
Color-to-Total Volume Comparison			•												٠					15
Equipment Usage & Recommendations			•												٠					16
SPC Service & Supply Cost Savings			•												٠					25
Projected Equipment Cost by Building Black																				26
Projected Equipment Cost by Building Color																				27
Service & Supply Usage Profile by Vendor Black																				28
Service & Supply Usage Profile by Vendor Color															٠					29
Leased/Owned Equipment Details															٠					30
Leased Equipment			•												٠					31
Owned Equipment			•												٠					32
STARDoc User Names			•												٠					33
Benefits of Partnering With SPC - Clients																				34
Benefits of Partnering With SPC - Vendors			•												٠					36
STARDoc Features								٠												38
New Vendor Categories.								٠												40
Warranty & Relief Fund																				41

MEET YOUR TEAM



Skip Tilton, President Billie Jo Tilton, Vice President

As co-founders of SPC, we are very proud of our team of professionals. The concept of group purchasing to save millions has grown since 1988 into providing over 16 different managerial services that increase reliability and extend the life of your equipment. However, none of this would have been possible without the loyalty of our clients, many of whom we have assisted for more than 20 years! Together, we have realized the lowest prices possible while improving the quality of your service and equipment. We have also been able to find ways to increase your equipment reliability, monitor and track usage variations throughout the year, and keep your costs under control.





Alex Webster Operations, Marketing & IT Manager

Alex is involved in every aspect of SPC. He actively seeks to improve the cooperative bidding process and is continually seeking to improve the buying power in New England. Alex organizes and prepares the bids for new and existing clients, tabulates the bid results and presents them to our clients. He also presents our Annual Reports each year. He keeps our office equipment up to date, ensuring we are always online and using the latest technology to maintain STARDoc and FM Audit so our clients have access to valuable information on their equipment.

Pam Weed Client-Vendor Relations

Pam helps maintain a good relationship between clients and vendors, overseeing warranty complaints and replacements, equipment upgrades and changes, end-of-year meter collection and billing, and Annual Reports. Pam also assists with marketing SPC services.





Kelly Fortier
Office Support

Our newest team member, Kelly creates and maintains Service & Supply contracts and Warranties, equipment additions and upgrades, lease documentation, bookkeeping, and other office support.

Heidi Tilton Accounting Support

Heidi assists with bookkeeping and billing for both clients and vendors, processing payments, contact information updates, and other office support.





Sue Penney Accounting Coordinator

Sue rejoins our team to oversee billing, leases, and purchase transactions.

Robert Dutil Information Technology

Bob keeps SPC running by maintaining and updating database processes as well as assisting in updates to SPC's STARDoc website and the creation of code to create the many reports SPC generates to give you the accurate information of your usage.





Jamin Tilton Operations Support

Jamin plays a vital role in performing onsite and virtual equipment surveys and installation audits. He assists with STARDoc and FM Audit updates as well.

SPC TIMELINE

1988 Specialized Purchasing Consultants opens its doors

• Began offering equipment at the sales representative's cost with continued cooperative buying power obtaining competitive rates on leases, equipment, and Service & Supply contracts.

1999 Improved Annual Report

- Revised Annual Report format to include new charts and tables for more expansive usage and budget detail.
- · Established Student Ratios.

2001 Meter Collection

• Began collecting meter reads directly from client and submitting to vendors via spreadsheet, providing more accurate and consistent billing.

2002 Bond Counsel Review

 Added Bond Counsel Review to ensure any and all funding sources provided legal documentation to meet State statutes and regulations.

2003 Bond Counsel Review of Contracts and Warranties

- Service & Supply Contracts revised to reflect SPC's commitment to managing a client's account for five years while allowing the client a 30-day cancel option.
- Warranty revised to protect equipment, guaranteeing service or replacement at no charge, even if a vendor goes out of business.

2012 STARDoc and Simplified Billing Developed and Implemented

- Live Floor Plans: Allows IT administrators to move devices around on their own floor plans.
- STARDoc: Helps project out the end-of-year costs and potential overages.
- Simplified Billing: Designed to eliminate hundreds of invoices and condenses it down to 2 or 3 a year.

2013 STARDoc - Daily Tracking

• Meters gathered daily to track usage

2014 STARDoc - Monthly Audits

Users can see a monthly snapshot of current usage and estimated projections

2015 STARDoc - Mapping Options and Asset Management

- Allows mapping of other IT devices (Wireless Access Points, IP Cameras, Projectors, VolP Phones, etc.)
- IT Asset Management tracks all IT purchases, warranty expirations, etc.

SPC TIMELINE (Continued)

2018 STARDoc - Improved Pinpointing of Budget and Communications

- · Improved pinpointing of machines projected to go over budget
- Facilitate communication with your vendor's service manager
- · Request service history on any given printer or copier

2019 STARDoc – Service Histories, Chromebook Bid

- Mandatory annual fleet service history: Provides data on the overall reliability of the fleet.
- SPC's Chromebook bid allowed organizations to piggyback off our cooperative pricing. Many schools like SAU 67 Bow and SAU 57 - Salem benefited from this pricing.
- Five-Year Fleet Management (FYFM): Projecting out five-year costs for all equipment based on current and past usage.

2020 Mock Bids - Warranty and Relief Fund

- Mock Bids: allows us to show where a client's pricing would come in without having to go out to bid. This allows them to buy off an existing bid, thus saving time and money.
- Warranty and Relief Fund: Due to the pandemic, there are serious upheavals in the industry. In an effort to cushion our clients, this fund was established. For more information, see the last page of the Annual Report.

2020 Chromebook Bid

- Third year in a row, awarding primarily to Y & S Technologies for Lenovo
- Sold 3,379 units to 17 clients for just under \$815k in sales

2021 Vendor Services and Warranty Relief Equipment

- Vendor Bid Portal allows vendors to electronically submit bids, ensuring accuracy and saving time when calculating bid
 results for presentation.
- Premier Vendors Classification notes which vendors are not only cooperative to SPC bids but who demonstrate willingness to support SPC's processes before, during, and after the bid.
- Warranty Relief Equipment Base: Premier Vendors will have access to SPC-traded high-quality, low-meter machines. For more information, see the last page of the Annual Report.

2022 SPC Roadmap

- STARDoc Upgrade: Plans are being made to give STARDoc a more modern facelift.
- Internal restructuring to ensure our clients receive the best possible service from SPC.

FIVE-YEAR FLEET MANAGEMENT (FYFM)

We have all heard the saying that Information is Power! Beginning with your next upgrade, FYFM will put you in the driver's seat.

Purpose of FYFM:

Interactive Tool you can alter with your printing habits. With the click of one button, it will incorporate both past, present and future usage, flagging any potential problematic areas. 'Right-Sized Print Management' will help to eliminate overused color copiers.

Setting up Future Budgets:

Projecting out your cost is crucial in setting up your budgets. With FYFM you will be able to take control of your future cost for the entire life of your fleet of copiers, MFP's and printers. STARDoc currently studies your printing habits and projects out for about eight months. FYFM will be able to project out your cost and volume for the entire life of your fleet, usually five years out.

Problematic Machines:

How would you know if your equipment is truly malfunctioning and needs to be replaced under warranty? FYFM will compare your service calls to all SPC's clients for like models and speeds. It will provide you with the number of service calls in a fiscal year and the average copies between calls so that you will know if your equipment is running efficiently and/or needs to be replaced under warranty at no charge. In awarding future bids, you will be able to see which company and which manufacturer is operating the best in your geographic area.

EQUIPMENT HEALTH STATUS

Total Number of Machines		27
Total Black Photocopiers & MFPs:	1	
Total Color Photocopiers & MFPs:	10	
Total Black Network Printers:	16	
Total Color Network Printers:	0	
Total Removed From Service:	0	
# of Units Not in Use for FY2I		0
# of Units OFF Warranty**		0
# of Units Approaching End of Warranty		0
# of Units Overused		0
# of Units Underused		0
Contract Commencement Date	07/01/2020	
All Warranties and Service Contracts Expire	06/30/2025	
# of Annual Payments Left on Lease	3	
SPC's FM Audit Print Management Software Loaded	Yes	
Printer Contract Signed	Yes	

^{**}NOTE: When a machine goes off warranty, it does not mean that the service contract expires. It simply means that if a replacement machine becomes necessary, it may not be at "no charge."

Dear 5bU

Client budgets have been significantly impacted for the past two years because of the COVID-19 restrictions. Black usage dropped again by a significant average because of the change to working remotely most of the year. Black pre-COVID usage averaged 2,291 copies per student but this year is down to 1,284 copies per student ... your average is 1,576. Color pre-COVID usage averaged 216 copies per student but this year is down to 182 copies per student ... your average is 398!

Your vendor seems to be taking good care of your fleet (see Service History Report), and your machines seem to be running well, which is to be expected with new equipment. If you do have any questions or concerns, we can discuss this at our meeting.

Sincerely, Skip

RSU 20

Bob Bradford

6 Mortland Road, Searsport ME, 04974 Five-Year Basis beginning with the 2020/2021 Fiscal Year

Copies-per-Year: 1,369,056

Present vs. Proposed Recommendations as of 7/1/2020

PRESENT SITUATION

Guarantees on Photocopiers: 6-30-2020
 Annual Price Ceilings Left: 6-30-2020

3) Console Copiers with 3 million plus: 2

4) Units to be Traded: 31

5) Photocopiers: 12

6) Color Photocopiers: 10

7) MFPs: **0**

8) Printers: 229) Duplexers: 34

10) Finishers: 12

Total number of Units: 34

PROPOSED SITUATION

1) Guarantees for both New, Recons & Used Machines: Five + Years

2) 5% or CPI Annual Ceilings, whichever is less: Five + Years

3) Console Copiers with 3 Million plus: 9

4) Replaced: 30 New

5) Photocopiers: 11 with Secure Print/Confidential Mailbox

6) Color Photocopiers: 97) MFPs: 1 with 1 Color

8) Printers: 21 with 0 Color & 1 MICR

9) Duplexers: 3310) Finishers: 11

Total number of Units: 33 (Closing out 1 to right size equipment)

Overall Description of Equipment Fleet:

Presently, you have three different manufacturers & seven different models of copiers and printers. The new arrangement will shift to one manufacturer with one vendor servicing everything. This will greatly reduce cost and improve reliability. Budget did not get their bid in on time and only submitted prices after they saw the bid results. In light of this, plus the fact that Symquest offered one manufacturer and their service is unmatched, we recommend going with Symquest's bid.

Print Management: STARDoc for all devices. Additionally, 1 OCR Module will be purchased for the Superintendent's office to allow scanning of documents that are searchable. The pricing below does not include that 1 module, but we estimate at around \$400 or less one time cost.

Board Vote Date: May 12th, 2020.

Capital:

Presently, you have one municipal lease that is paid off as of August 1st, 2019. With the new arrangement, you will again have one municipal master lease at 3.34% interest. Your first of five annual lease payments will be due on August 1st, 2020.

Service & Supplies:

Considering all of your consumable cost centers including service you are averaging \$0.004777 for black and \$0.049338 for Color. The new contract will come in at a CPC of \$0.003770 for Black and \$0.038128 for Color.

Vendor Packages:

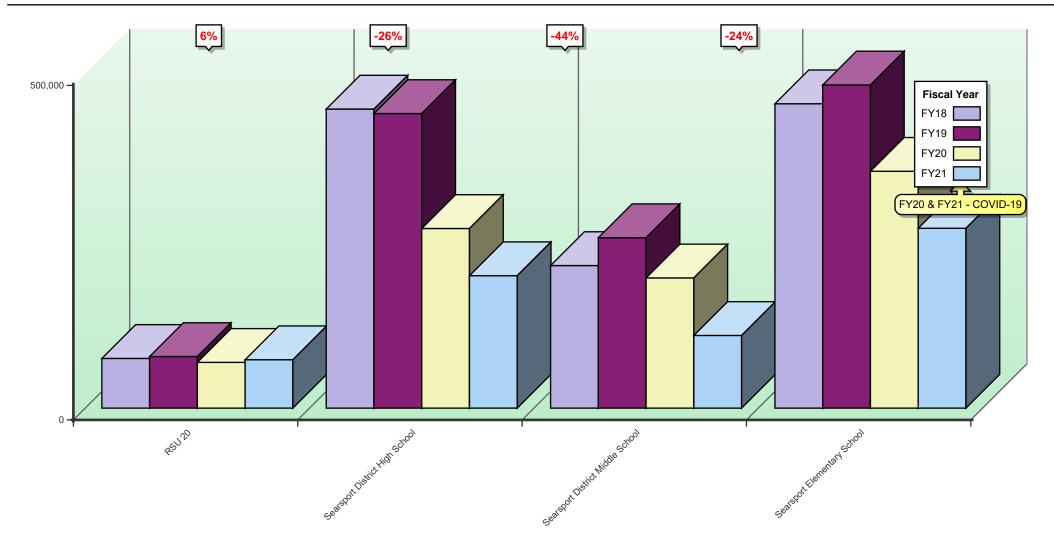
SPC will bring you multiple different vendor combinations, matching up the best technology available to meet your needs. We would like to highlight the most qualified bids combination for your School District:

Symquest (Konica Minolta) Cost Center Present 1. **Service & Supplies Color Photo only:** \$5,612.99 \$4,337.62 2. **Service & Supplies Black Photo only:** \$5,996.40 \$4,732.27 3. **Annual Muni Lease:** \$26,614.77 \$20,461.30 **Forced Upgrades:** \$00.00 \$00.00 **Totals:** \$38,224.16 \$29,531.19

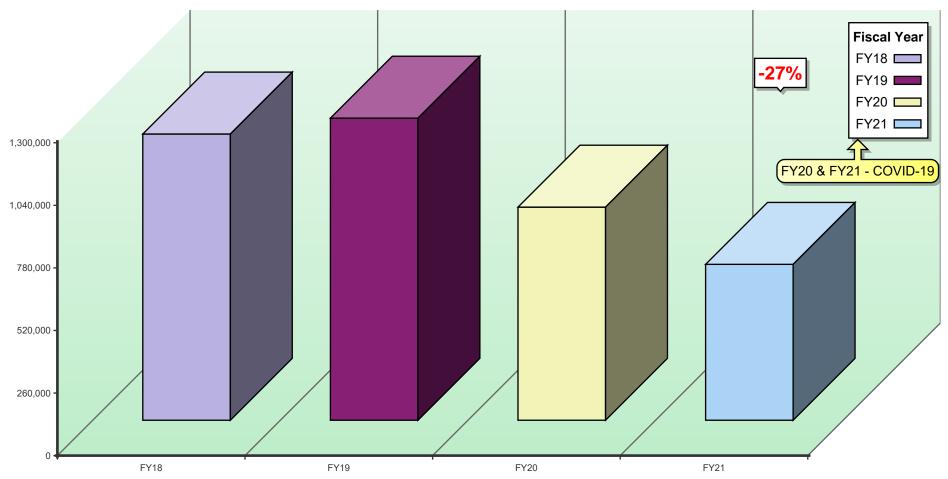
The successful bidders will have a blanket servicing contract that includes all consumables excluding only staples and paper for all the equipment that is under their factory authorized ability to service. They will provide one easy CPC billing plan done twice a year in July & January with a reconciliation invoice in June. Your service contract will be fixed through June 30th, 2021. A contract extension has been negotiated for four more years, which will have an annual price ceiling of five percent or CPI, whichever is less. You however, only commit funds for one-year at a time to the servicing vendor. And even this scenario allows you to upgrade, lowering the service costs, if it is to your advantage to go out to bid at any time. SPC will set up both the service- supply contracts and the warranty cards with the successful bidding vendors.

Security package: Hard Drive Wipes are included in these prices.

ANNUAL BLACK VOLUME BY LOCATION



ANNUAL BLACK VOLUME OVERALL



% amount equals the overall increase or decrease between Previous Year & Current Year

AVERAGE STUDENT-TO-COPY USAGE - BLACK

Using the projected costs by building as the basis, this table represents the projected average usage and cost per student for each building.

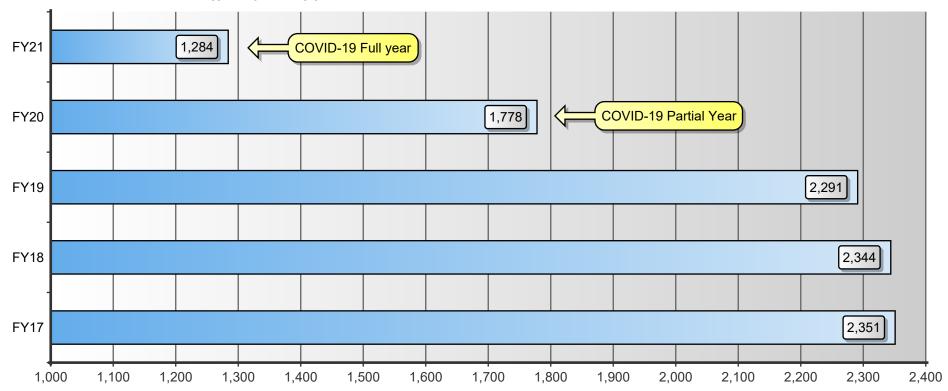
Building	Student Population	Annual Black Volume	Total School Cost*	Average Annual Black Prints Per Student	Average Annual Black Cost Per Student
RSU 20	0	72,328	\$3,028.33	0	\$0.00
Searsport District High School	122	197,967	\$8,101.09	1,623	\$66.40
Searsport District Middle School	93	108,641	\$4,452.50	1,168	\$47.88
Searsport Elementary School	196	268,808	\$11,101.89	1,371	\$56.64
Totals	411	647,744	\$26,683.80	1,576	\$64.92

^{*}Total School Cost refers to the cost of Service & Supplies, Paper, and Equipment. See Projected Equipment Costs by Building table later in this report.

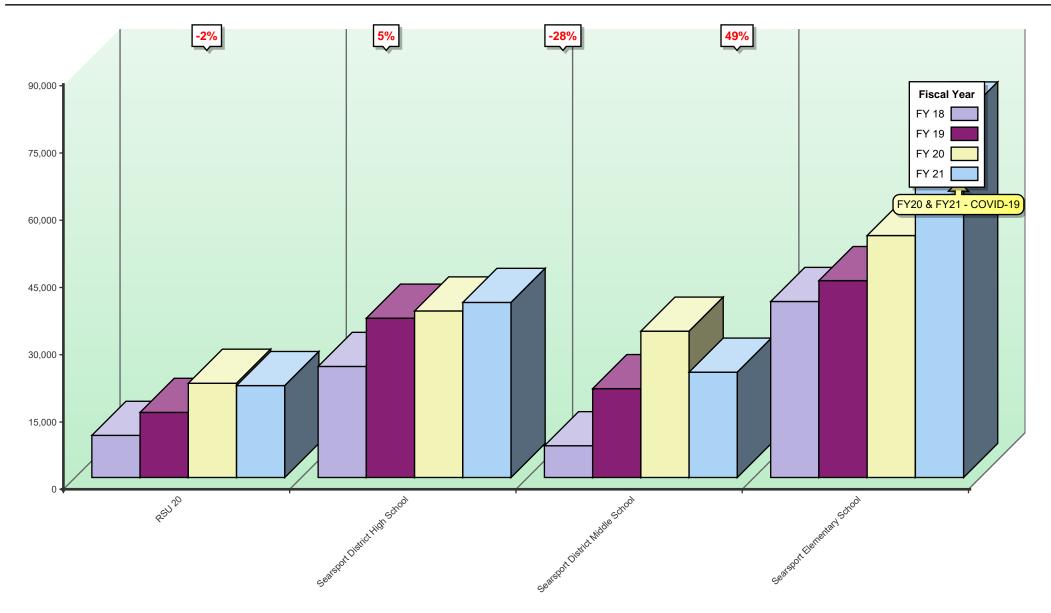
This is an SPC comparison contrasting your district with other client school districts throughout the states of Maine, New Hampshire, and Vermont. By comparing to the Average Student to Copy Usage, this will help you to set up future budgets if student populations increase or decrease within the district or if you plan to build an addition or a new school.

	Total Student Population	Total Annual Volume	Total District Cost*	Annual Copies Per Student	Annual Cost Per Student
All Schools w/Student Populations	74,829	96,111,166	\$2,941,043.66	1,284	\$39.30

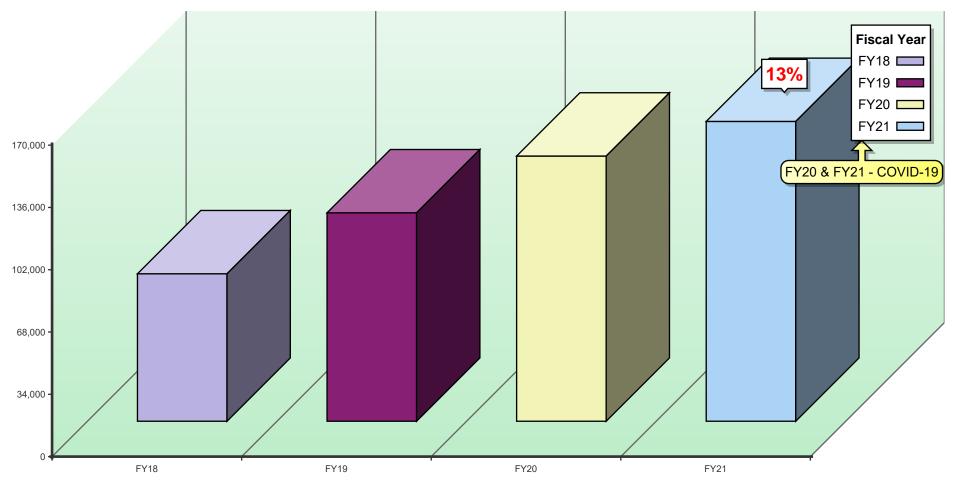
*Total District Cost refers to the cost of Service, Supplies, Paper, and Equipment.



ANNUAL COLOR VOLUME BY LOCATION



ANNUAL COLOR VOLUME OVERALL



% amount equals the overall increase or decrease between Previous Year & Current Year

AVERAGE STUDENT-TO-COPY USAGE - COLOR

Using the projected costs by building as the basis, this table represents the projected average usage and cost per student for each building.

Building	Student Population	Annual Color Volume	Total School Cost*	Average Annual Color Prints Per Student	Average Annual Color Cost Per Student
RSU 20	0	20,498	\$811.83	0	\$0.00
Searsport District High School	122	39,041	\$1,525.33	320	\$12.50
Searsport District Middle School	93	23,486	\$917.60	253	\$9.87
Searsport Elementary School	196	80,621	\$3,149.86	411	\$16.07
Totals	411	163,646	\$6,404.62	398	\$15.58

^{*}Total School Cost refers only to Service & Supplies as Paper and Equipment are included in the previous table for black prints.

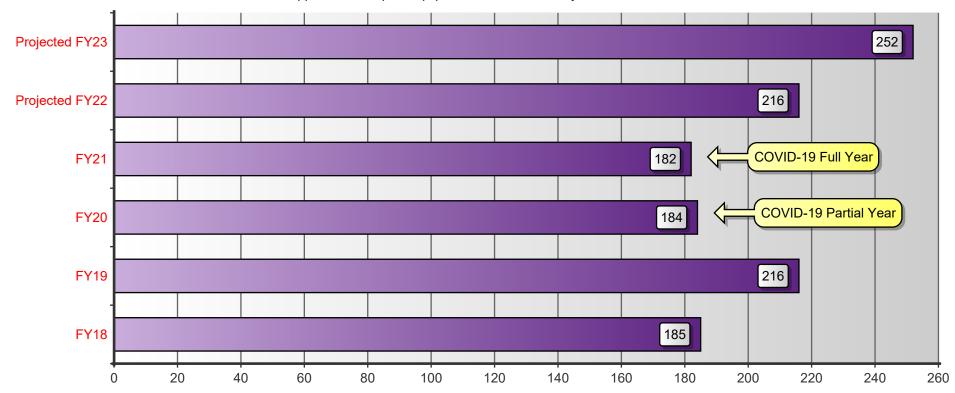
Note: STARDoc tool will flag any future high color usage. See page 84 of STARDoc Features. Current industry ratio averages 182 color prints per student per year. Your color volume this year averages 398 per student. Please contact our SPC technical team to provide training to your staff if your usage is too high.

INDUSTRY AVERAGE COPIES PER STUDENT - COLOR

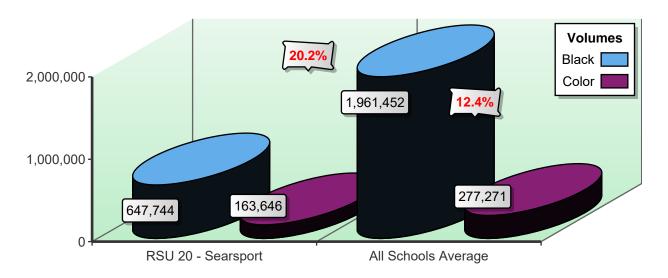
This is an SPC comparison contrasting your district with other client school districts throughout the states of Maine, New Hampshire, and Vermont. By comparing to the Average Student to Copy Usage, this will help you to set up future budgets if student populations increase or decrease within the district or if you plan to build an addition or a new school.

	Total Student Population	Total Annual Volume	Total District Cost*	Annual Copies Per Student	Annual Cost Per Student
All Schools w/Student Populations	74,829	13,586,276	\$651,358.83	182	\$8.70

^{*}Total District Cost refers to the cost of Service, Supplies, and Paper. Equipment is calculated only into the Black Volume.



COLOR-TO-TOTAL VOLUME COMPARISON



SPC Analysis

COLOR printing plummeted from FY19 to FY20 by 20%, but overall it only dropped by just over 2% between FY20 and FY21, even though COVID restrictions affected only three months of FY20 while it affected all of FY21. This indicates that once restrictions are lifted, color usage will again significantly increase. Obviously some color printing is necessary, but if it is not monitored properly, it could blow up your entire printing budget. The best time to financially achieve the color control goal is when you do your next upgrade. For that recommendation, please review the Health Status page.

SOLUTION: SPC has incorporated into our bids Right-Sized Print Management software that pinpoints the problematic locations and implements tailor-made software that controls your color printing. Instead of forcing the entire organization to change all printing habits, SPC focuses only on problematic locations.

EQUIPMENT USAGE & RECOMMENDATIONS

The usage analysis shown here provides an overview of the usage of each piece of equipment currently under contract and monitored by SPC.

Date of Last Upgrade: 08/02/2015

M 1 M 11/C 1					13
Make-Model / Speed Serial Number / Vendor ID	07/01/2020	04 /20 /2021	FY2I	$C \sim VC$	
Life Expectancy / Model Intro Date	07/01/2020 Meter	06/30/2021 Meter	Annual Volume	Cost/Copy Annual Cost	Recommendations
Equipment Type / Vendor	rieiei	rieier	volume	Annual Cost	Recommendations
RSU 20					
Bus Garage Office					
Konica Minolta BHC3320i / 35 PPM	0	3,810	3,810	\$0.00588	None at this time.
AAJP011000354 / 215273				\$22.40	
750,000 / 05/2019	0	516	516	\$0.05880	
Color Laser MFP / 1829				\$30.34	
Business Manager's Office (Main Office)					
HP Laser Jet 600 M604 / 52 PPM	44,020	48,751	4,731	\$0.01020	None at this time.
CNBCH760BX / 141814	44,020	40,131	4,101	\$48.26	Tone at this lime.
2,000,000 / 04/2015	0	0	0	\$0.00000	
Black Network Printer / 1829	· ·	v	Č	\$0.00	
Main Office					
Konica Minolta BHC650i / 65 PPM	0	53,872	53,872	\$0.00320	None at this time.
AA7N011000263 / 214142				\$172.39	
4,000,000 / 02/2020	0	19,982	19,982	\$0.03808	
Color Photocopier / 1829				\$760.91	

Make-Model / Speed Serial Number / Vendor ID Life Expectancy / Model Intro Date Equipment Type / Vendor	07/01/2020 Meter	06/30/2021 Meter	FY21 Annual Volume	Cost/Copy Annual Cost	Recommendations	K3U 2U - 30
Main Office						
Konica Minolta BH4402 / 46 PPM AAFJ011003009 / 138064	0	9,915	9,915	\$0.01020 \$101.13	None at this time.	
750,000 / 08/2018 Black Network Printer / 1829	0	0	0	\$0.00000 \$0.00		
		Subtotal Black	72,328	\$344.18		
		Subtotal Color	20,498	\$791.26		

Make-Model / Speed Serial Number / Vendor ID Life Expectancy / Model Intro Date Equipment Type / Vendor	07/01/2020 Meter	06/30/2021 Meter	FY21 Annual Volume	Cost/Copy Annual Cost	Recommendations	
Searsport District High School						
Guidance Office Konica Minolta BHC650i / 65 PPM AA7N011000278 / 215240	0	25,817	25,817	\$0.00320 \$82.61	None at this time.	
4,000,000 / 02/2020 Color Photocopier/1829	0	14,625	14,625	\$0.03808 \$556.92		
Kitchen Office Konica Minolta BH4402 / 46 PPM AAFJ011003037 / 138059	0	5,757	5,757	\$0.01020 \$58.72	None at this time.	
750,000 / 08/2018 Black Network Printer / 1829	0	0	0	\$0.00000 \$0.00		
Library	2	0.012	0.012	ta 22222	N. ole a	
Konica Minolta BHC450i / 45 PPM AA7R011004231 / 215270	0	8,912	8,912	\$0.00320 \$28.52	None at this time.	
1,000,000 / 09/2020 Color Photocopier / 1829	0	8,588	8,588	\$0.03808 \$327.03		
Main Office Konica Minolta BHC650i / 65 PPM	0	37,262	37,262	\$0.00320	None at this time.	
AA7N011000050 / 215272 4,000,000 / 02/2020 Color Photocopier / 1829	0	15,828	15,828	\$119.24 \$0.03808 \$602.73		

					100 20 - 00
		FY2I			
07/01/2020	06/30/2021	Annual	Cost/Copy		
Meter	Meter	Volume	Annual Cost	Recommendations	
0	87	87	\$0.01020	None at this time.	
			\$0.89		
0	0	0	\$0.00000		
			\$0.00		
71,432	78,738	7,306	\$0.01020	None at this time.	
			\$74.52		
0	0	0	\$0.00000		
			\$0.00		
0	413	413	\$0.01020	None at this time.	
			\$4.21		
0	0	0	\$0.00000		
			\$0.00		
0	4,412	4,412	\$0.01020	None at this time.	
			\$45.00		
0	0	0	\$0.00000		
			\$0.00		
	0 0 0 71,432 0	Meter Meter 0 87 0 0 71,432 78,738 0 0 0 413 0 0 0 4,412	07/01/2020 Meter 06/30/2021 Meter Annual Volume 0 87 87 0 0 0 71/432 78,738 7,306 0 0 0 0 413 413 0 0 0 0 4/412 4/412	07/01/2020 Meter 06/30/2021 Meter Annual Volume Cost/Copy Annual Cost 0 87 87 \$0.01020 \$0.89 0 0 0 \$0.00000 \$0.00 \$0.00000 \$0.00 71,432 78,738 7,306 \$0.01020 \$74.52 0 0 0 \$0.00000 0 413 413 \$0.01020 \$4.21 0 0 \$0.00000 \$0.00 \$0.00000 0 4,412 \$0.01020 \$45.00 0 0 \$0.00000	07/01/2020 Meter 06/30/2021 Meter Annual Volume Cost/Copy Annual Cost Recommendations 0 87 87 \$0.01020 \$0.89 None at this time. 0 0 \$0.00000 \$0.00 None at this time. 71,432 78,738 7,306 \$0.01020 \$74.52 None at this time. 0 0 \$0.00000 \$0.00 None at this time. 0 413 413 \$0.01020 \$0.00000 None at this time. 0 0 \$0.000000 \$0.00 None at this time. 0 4,412 4,412 \$0.01020 \$45.00 None at this time. 0 0 \$0.000000 \$0.00000 None at this time.

Make-Model / Speed Serial Number / Vendor ID Life Expectancy / Model Intro Date Equipment Type / Vendor	07/01/2020 Meter	06/30/2021 Meter	FY21 Annual Volume	Cost/Copy Annual Cost	Recommendations	K30 20 - 3
Teachers' Room						
Konica Minolta BH658 / 65 PPM AA6R011007090 / 215241	0	108,001	108,001	\$0.00320 \$345.60	None at this time.	
4,000,000 / 05/2017 Black Photocopier / 1829	0	0	0	\$0.00000 \$0.00		
		Subtotal Black	197,967	\$759.32		
		Subtotal Color	39,041	\$1,486,68		

Life Expectancy / Model Intro Date	Make-Model / Speed Serial Number / Vendor ID	07 (0) (2020	0//20/2021	FY2I	Q(Q		
Hallway	* *				A *	Recommendations	
Hallway	Equipment Type / Vendor	1 ICICI	TICICI	Volume	Aimudi Cosi	Recommendations	
HP Laser Jet 600 M604 / 52 PPM 20,835 27,954 7,119 \$0,01020 None at this time. CNBCH760BM / I41821 \$72.61 2,000,000 / 04/2015 0 0 0 0 \$0,00000 Black Network Printer/1829 \$0 0 0 0 \$0,00000 Room 10 Teachers' Room Konica Minolua BHC6501 / 65 PPM 0 64,864 64,864 \$0,00320 None at this time. AA7N011000084 / 215274 \$207.56 4,000,000 / 02/2020 0 11,276 11,276 \$0,03808 Color Photocopier / 1829 \$1,276 \$2,375 Room II Konica Minolua BH4402 / 46 PPM 0 3,685 3,685 \$0,01020 None at this time. AAF-J011003020 / 138062 \$0 0 0 \$0 \$0,00000 Black Network Printer / 1829 \$0,000 Special Ed Office Konica Minolua BHC6501 / 65 PPM 0 32,973 32,973 \$0,00320 None at this time. Konica Minolua BHC6501 / 65 PPM 0 32,973 32,973 \$0,00320 None at this time. AAT-N011000015 / 215239 \$10,000 Special Ed Office Konica Minolua BHC6501 / 65 PPM 0 32,973 32,973 \$0,00320 None at this time. AAT-N011000015 / 215239 \$10,000 Color Photocopier / 1829 \$4464.96 Subtotal Black 108,641 \$423.28	Searsport District Middle School						
HP Laser Jet 600 M604 / 52 PPM 20,835 27,954 7,119 \$0,01020 None at this time. CNBCH760BM / I41821 \$72.61 2,000,000 / 04/2015 0 0 0 0 \$0,00000 Black Network Printer/1829 \$0 0 0 0 \$0,00000 Room 10 Teachers' Room Konica Minolua BHC6501 / 65 PPM 0 64,864 64,864 \$0,00320 None at this time. AA7N011000084 / 215274 \$207.56 4,000,000 / 02/2020 0 11,276 11,276 \$0,03808 Color Photocopier / 1829 \$1,276 \$2,375 Room II Konica Minolua BH4402 / 46 PPM 0 3,685 3,685 \$0,01020 None at this time. AAF-J011003020 / 138062 \$0 0 0 \$0 \$0,00000 Black Network Printer / 1829 \$0,000 Special Ed Office Konica Minolua BHC6501 / 65 PPM 0 32,973 32,973 \$0,00320 None at this time. Konica Minolua BHC6501 / 65 PPM 0 32,973 32,973 \$0,00320 None at this time. AAT-N011000015 / 215239 \$10,000 Special Ed Office Konica Minolua BHC6501 / 65 PPM 0 32,973 32,973 \$0,00320 None at this time. AAT-N011000015 / 215239 \$10,000 Color Photocopier / 1829 \$4464.96 Subtotal Black 108,641 \$423.28	Hallway						
2,000,000 / 04/2015 0 0 0 0 \$0,000000 Black Network Printer/1829	HP Laser Jet 600 M604 / 52 PPM	20,835	27,954	7,119	•	None at this time.	
Room 10 Teachers' Room	•	0	0	0	•		
Konica Minolta BHC650i / 65 PPM	Black Network Printer/1829				\$0.00		
AA7N011000084 / 215274 4,000,000 / 02/2020 Color Photocopier / 1829 Room II Konica Minolta BH4402 / 46 PPM 0 3,685 AAFJ011003020 / 138062 750,000 / 08/2018 Black Network Printer / 1829 None at this time. Special Ed Office Konica Minolta BHC650i / 65 PPM 0 32,973 4,000,000 / 02/2020 Color Photocopier / 1829 Subtotal Black 108,641 \$423.28	Room 10 Teachers' Room						
## ## ## ## ## ## ## ## ## ## ## ## ##		0	64,864	64,864	•	None at this time.	
Room I Konica Minolta BH4402 / 46 PPM O 3,685 3,685 \$0,01020 None at this time.		0	11 27/	11.27/	•		
Room II Konica Minolta BH4402 / 46 PPM 0 3,685 3,685 \$0.01020 None at this time. AAFJ011003020 / 138062 \$37.59 750,000 / 08/2018 0 0 0 \$0.00000 Black Network Printer / 1829 \$0.00 Special Ed Office Konica Minolta BHC650i / 65 PPM 0 32,973 32,973 \$0.00320 None at this time. AA7N011000015 / 215239 \$105.51 4,000,000 / 02/2020 0 12,210 \$0.03808 Color Photocopier / 1829 Subtotal Black 108,641 \$423.28	• •	Ü	11,270	11,270	•		
Konica Minolta BH4402 / 46 PPM 0 3,685 3,685 \$0.01020 None at this time. AAFJ01003020 / 138062 \$37.59 750,000 / 08/2018 0 0 0 0 \$0.00000 Black Network Printer / 1829 \$0.00 Special Ed Office Konica Minolta BHC650i / 65 PPM 0 32,973 32,973 \$0.00320 None at this time. AA7N011000015 / 215239 \$105.51 4,000,000 / 02/2020 0 12,210 12,210 \$0.03808 Color Photocopier / 1829 \$464.96	Color Holocopier / 1027				Ψ427.57		
AAFJOII003020 / 138062 750,000 / 08/2018 0 0 0 \$0,00000 Black Network Printer / 1829 Special Ed Office Konica Minolta BHC650i / 65 PPM 0 32,973 32,973 \$0,00320 None at this time. AA7N0II000015 / 215239 4,000,000 / 02/2020 0 12,210 12,210 \$0,03808 Color Photocopier / 1829 Subtotal Black 108,641 \$423.28	Room II						
750,000 / 08/2018 0 0 0 \$0.00000 Black Network Printer / 1829 \$0.00 Special Ed Office Konica Minolta BHC650i / 65 PPM 0 32,973 32,973 \$0.00320 None at this time. AA7N011000015 / 215239 \$105.51 4,000,000 / 02/2020 0 12,210 12,210 \$0.03808 Color Photocopier / 1829 \$ubtotal Black 108,641 \$423.28		0	3,685	3,685		None at this time.	
Special Ed Office South State Subtotal Black Subt	The state of the s				•		
Special Ed Office Konica Minolta BHC650i / 65 PPM	•	0	0	0	•		
Konica Minolta BHC650i / 65 PPM 0 32,973 32,973 \$0.00320 None at this time. AA7N0II000015 / 215239 \$105.51 4,000,000 / 02/2020 0 12,210 \$0.03808 Color Photocopier / 1829 Subtotal Black 108,641 \$423.28	DIGCK NETWORK FIINIEF / 1029				Ф О.ОО		
Konica Minolta BHC650i / 65 PPM 0 32,973 32,973 \$0.00320 None at this time. AA7N0II000015 / 215239 \$105.51 4,000,000 / 02/2020 0 12,210 \$0.03808 Color Photocopier / 1829 Subtotal Black 108,641 \$423.28	Special Ed Office						
4,000,000 / 02/2020 0 12,210 \$0.03808 Color Photocopier / 1829 \$464.96 Subtotal Black 108,641 \$423.28	*	0	32,973	32,973	\$0.00320	None at this time.	
Color Photocopier / 1829 \$464.96 Subtotal Black 108,641 \$423.28	•				•		
Subtotal Black 108,641 \$423.28		0	12,210	12,210	•		
•	Color Photocopier / 1829				\$464.96		
Subtotal Color 23.486 \$894.35			Subtotal Black	108,641	\$423.28		
Outside Oto: 20/100 40/100			Subtotal Color	23,486	\$894.35		

Make-Model / Speed			EVal			
Serial Number / Vendor ID Life Expectancy / Model Intro Date	07/01/2020	06/30/2021	FY21 Annual	Cost/Copy		
Equipment Type / Vendor	Meter	Meter	Volume	Annual Cost	Recommendations	
Searsport Elementary School						
Cape Of Dreams						
Konica Minolta BH4402 / 46 PPM AAFJ011003047 / 138057	0	24,258	24,258	\$0.01020 \$247.43	None at this time.	
750,000 / 08/2018	0	0	0	\$0.00000		
Black Network Printer/1829				\$0.00		
Kids' Cove						
Konica Minolta BH4402 / 46 PPM	0	775	775	\$0.01020	None at this time.	
AAFJ011003052 / 138058	2	2	0	\$7.9I		
750,000 / 08/2018 Black Network Printer / 1829	0	0	0	\$0.00000 \$0.00		
bluck Network i filler / 1027				φο.οο		
Kitchen						
Konica Minolta BH4402 / 46 PPM	0	1,078	1,078	\$0.01020	None at this time.	
AAFJ011003045 / 138060	2	2	2	\$11.00		
750,000 / 08/2018 Black Network Printer / 1829	0	0	0	\$0.00000 \$0.00		
DIGCK INEIWORK I TIME! / 1029				φ0.00		
Main Office						
Konica Minolta BHC650i / 65 PPM	0	56,605	56,605	\$0.00320	None at this time.	
AA7N011000048 / 214147				\$181.14		
4,000,000 / 02/2020	0	23,140	23,140	\$0.03808		
Color Photocopier / 1829				\$881.17		

Make-Model / Speed						
Serial Number / Vendor ID			FY2I			
Life Expectancy / Model Intro Date	07/01/2020	06/30/2021	Annual	Cost/Copy		
Equipment Type / Vendor	Meter	Meter	Volume	Annual Cost	Recommendations	
V 1: 6						
Media Center						
Konica Minolta BH4402 / 46 PPM	0	2,949	2,949	\$0.01020	None at this time.	
AAFJ011003015 / 138063				\$30.08		
750,000 / 08/2018	0	0	0	\$0.00000		
Black Network Printer / 1829				\$0.00		
B 15 10%						
Psych Examiner's Office						
Konica Minolta BH4402 / 46 PPM	0	2,954	2,954	\$0.01020	None at this time.	
AAFJ011003011 / 138054				\$30.13		
750,000 / 08/2018	0	0	0	\$0.00000		
Black Network Printer / 1829				\$0.00		
PT/OT Office						
-	2	12/0	12/0	¢0.01000	M odere	
Konica Minolta BH4402 / 46 PPM	0	1,260	1,260	\$0.01020	None at this time.	
AAFJ011002984 / 138061	•			\$12.85		
750,000 / 08/2018	0	0	0	\$0.00000		
Black Network Printer / 1829				\$0.00		
Resource Room						
	0	5 205	5 205	¢0.01020	None at this time.	
Konica Minolta BH4402 / 46 PPM	0	5,305	5,305	\$0.01020	inone ai inis iime.	
AAFJ011003019 / 138066	0	0	0	\$54.II		
750,000 / 08/2018	0	0	0	\$0.00000		
Black Network Printer / 1829				\$0.00		

Make-Model / Speed					
Serial Number / Vendor ID			FY2I		
Life Expectancy / Model Intro Date	07/01/2020	06/30/2021	Annual	Cost/Copy	
Equipment Type / Vendor	Meter	Meter	Volume	Annual Cost	Recommendations
Teacher's Room Upstairs					
Konica Minolta BHC650i / 65 PPM	0	107,125	107,125	\$0.00320	None at this time.
AA7N011000273 / 215250				\$342.80	
4,000,000 / 02/2020	0	30,033	30,033	\$0.03808	
Color Photocopier / 1829				\$1,143.66	
Teachers' Room 1st Floor					
Konica Minolta BHC650i / 65 PPM	0	66,499	66,499	\$0.00320	None at this time.
AA7N011000063 / 214146		·		\$212.80	
4,000,000 / 02/2020	0	27,448	27,448	\$0.03808	
Color Photocopier / 1829				\$1,045.22	
		Subtotal Black	268,808	\$1,130.24	
		Subtotal Color	•		
		Subioidi Color	80,621	\$3,070.05	
	District Wid	le Black Totals	647,744	\$2,657.02	
	District Wic	le Color Totals	163,646	\$6,242.33	Your Avg Color CPC is \$0.0381

SPC SERVICE & SUPPLY COST SAVINGS

These tables compare your equipment cost per copy for service and supplies (black prints or copies only) before becoming an SPC client on 03/01/1996 with your projected cost per copy for the new fiscal year through SPC. Annual Volume represents actual FY 21 black print usage. The second table represents your annual and five-year cost savings compared to your previous cost per copy rate.

BEFORE SPC

Current Volume	Prior CPC	Average Annual Cost
647,744	\$0.01150	\$7,449.06

CURRENTLY WITH SPC

Current Volume	Current CPC*	Current Cost	Cost Savings	5 Year Savings
647,744	\$0.00410	\$2,655.75	\$4,793.31	\$23,966.53

^{*}This CPC is an average of your copiers and printers together. Your copier cpc is substantially lower than this average.

Today the Cooperative Buying of SPC has netted annual cost savings, on average, of $$4,793.31 \times 25$$ years as a Client = \$119,832.64 Cost Savings!

T. . . . 1 D. . . .

PROJECTED EQUIPMENT COSTS BY BUILDING - BLACK

This table represents PROJECTED expenses for BLACK prints or copies by building based on recent activity. Approximate current paper case costs and averaged current annual lease payments are figured in to provide budget information for the upcoming fiscal year.

Building	Projected Black Volume	Projected Black Usage Cost	Approximate Paper Cost	Average Annual Equipment Cost	Black Usage Cost
RSU 20	72,328	\$353.02	\$390.57	\$2,284.74	\$3,028.33
Searsport District High School	197,967	\$778.57	\$1,069.02	\$6,253.49	\$8,101.09
Searsport District Middle School	108,641	\$434.02	\$586.66	\$3,431.81	\$4,452.50
Searsport Elementary School	268,808	\$1,159.07	\$1,451.56	\$8,491.26	\$11,101.89
TOTALS	647,744	\$2,724.69	\$3,497.82	\$20,461.30	\$26,683.80

SPC EQUIPMENT BIDS:

During FY21, our cooperative bids achieved significant cost savings. Despite seeing inflation in almost all markets, with a 5.7% increase on the price index, our bids dropped about 7% for existing clients! So compared to inflation from one year to the next, we achieved a 12% drop!

Current bids are coming in between 12% to 17% of Retail compared with the current Salesman's Cost of 50% of Retail.

For Example: A 90-copy-per-minute Ricoh IM9000 black photocopier with RADF, Duplexing, Finisher, 3-Hole Punch, CIF-Print-Color Scan-Hard Drive for Secure Print with a Retail Cost of \$44,743 can be purchased for \$6,453... That's 14% of Retail! Our prices are negotiated with and supported directly by the manufacturer.

PROJECTED EQUIPMENT COSTS BY BUILDING - COLOR

This table represents PROJECTED expenses for COLOR prints or copies by building based on recent activity. Current paper case costs and averaged annual lease payments are NOT figured in to this table, as they are covered in the black prints report.

Building	Projected Color Volume	Service & Supply Cost
RSU 20	20,498	\$811.83
Searsport District High School	39,041	\$1,525.33
Searsport District Middle School	23,486	\$917.60
Searsport Elementary School	80,621	\$3,149.86
TOTALS	163,646	\$6,404.62

SERVICE & SUPPLY USAGE PROFILE BY VENDOR - BLACK

This table represents ACTUAL and PROJECTED Service & Supply expenses for BLACK usage broken down by equipment type and vendor. Under SPC's Simplified Billing Program, SPC will invoice you directly for 50% of the Projected Annual Volume in July and January, and then reconcile based on actual usage in June. Cost per copy typically increases by 5% or CPI annually, whichever is less. FY22 increase is 2.6%.

Vendor	Equipment Type	FY21 Black Volume	FY21 Black Cost/Copy	FY21 Black S & S Costs	FY22 Black Cost/Copy	FY22 Projected Black S & S Costs
SymQuest Group, Inc.	Black Network Printer	82,004	\$0.01020	\$836.44	\$0.01047	\$858.58
SymQuest Group, Inc.	Black Photocopier	108,001	\$0.00320	\$345.60	\$0.00328	\$354.24
SymQuest Group, Inc.	Color Laser MFP	3,810	\$0.00588	\$22.40	\$0.00603	\$22.97
SymQuest Group, Inc.	Color Photocopier	453,929	\$0.00320	\$1,452.57	\$0.00328	\$1,488.89
TOTALS AND AVERAGES		647,744	\$0.00410	\$2,657.02	\$0.00421	\$2,724.69

SERVICE & SUPPLY USAGE PROFILE BY VENDOR - COLOR

This table represents ACTUAL and PROJECTED Service & Supply expenses for COLOR usage broken down by equipment type and vendor. Under SPC's Simplified Billing Program, SPC will invoice you directly for 50% of the Projected Annual Volume in July and January, and then reconcile based on actual usage in June. Cost per copy typically increases by 5% or CPI annually, whichever is less. FY22 increase is 2.6%.

Vendor	Equipment Type	FY21 Color Volume	FY21 Color Cost/Copy	FY21 Color S & S Costs	FY22 Color Cost/Copy	FY22 Projected Color S & S Costs
SymQuest Group, Inc.	Color Laser MFP	516	\$0.05880	\$30.34	\$0.06033	\$31.13
SymQuest Group, Inc.	Color Photocopier	163,130	\$0.03808	\$6,211.99	\$0.03907	\$6,373.49
TOTALS AND AVERAGES		163,646	\$0.03815	\$6,242.33	\$0.03914	\$6,404.62

LEASED/OWNED EQUIPMENT DETAILS

Total Number of Machines Under Contract	27
Number of Machines on Lease	24
Number of Machines Owned	3
Number of Rental/Loaner Machines	0
Lease Company	Norway Savings Bank
Term	5 Annual
Annual Payment usually due on 8/1	\$20,461.30
Lease Start Date	07/01/2020
Lease End Date	08/01/2024
Remaining Payments	3

^{*}The Lease End Date has no bearing on Service & Supply and Warranty Contracts.

LEASED EQUIPMENT

Building	Room	Make/Model	Serial Number
RSU 20	Bus Garage Office	Konica Minolta BHC3320i	AAJP011000354
RSU 20	Main Office	Konica Minolta BH4402	AAFJ011003009
RSU 20	Main Office	Konica Minolta BHC650i	AA7N011000263
Searsport District High School	Guidance Office	Konica Minolta BHC650i	AA7N011000278
Searsport District High School	Kitchen Office	Konica Minolta BH4402	AAFJ011003037
Searsport District High School	Library	Konica Minolta BHC450i	AA7R011004231
Searsport District High School	Main Office	Konica Minolta BHC650i	AA7N011000050
Searsport District High School	Room 104 Main Office	Konica Minolta BH4402	AAFJ011003016
Searsport District High School	Room 13 Guidance Office	Konica Minolta BH4402	AAFJ011002994
Searsport District High School	Room 16	Konica Minolta BH4402	AAFJ011003027
Searsport District High School	Teachers' Room	Konica Minolta BH658	AA6R011007090
Searsport District Middle School	Room 10 Teachers' Room	Konica Minolta BHC650i	AA7N011000084
Searsport District Middle School	Room II	Konica Minolta BH4402	AAFJ011003020
Searsport District Middle School	Special Ed Office	Konica Minolta BHC650i	AA7N011000015
Searsport Elementary School	Cape Of Dreams	Konica Minolta BH4402	AAFJ011003047
Searsport Elementary School	Kids' Cove	Konica Minolta BH4402	AAFJ011003052
Searsport Elementary School	Kitchen	Konica Minolta BH4402	AAFJ011003045
Searsport Elementary School	Main Office	Konica Minolta BHC650i	AA7N011000048
Searsport Elementary School	Media Center	Konica Minolta BH4402	AAFJ011003015
Searsport Elementary School	Psych Examiner's Office	Konica Minolta BH4402	AAFJ011003011
Searsport Elementary School	PT/OT Office	Konica Minolta BH4402	AAFJ011002984
Searsport Elementary School	Resource Room	Konica Minolta BH4402	AAFJ011003019
Searsport Elementary School	Teacher's Room Upstairs	Konica Minolta BHC650i	AA7N011000273
Searsport Elementary School	Teachers' Room 1st Floor	Konica Minolta BHC650i	AA7N011000063

OWNED EQUIPMENT

Building	Room	Make/Model	Serial Number
RSU 20	Business Manager's Office (Main Office)	HP Laser Jet 600 M604	CNBCH760BX
Searsport District High School	Room 12	HP Laser Jet 600 M604	CNBCH760BI
Searsport District Middle School	Hallway	HP Laser Jet 600 M604	CNBCH760BM

STARDoc USER NAMES

Name	User Name
Bob Bradford	bbradford@rsu20.org
Chris Downing	cdowning@rsu20.org
Christine Guerette	cguerette@rsu20.org
Debbie Dakin	ddakin@rsu20.org
Dhyana Blanchard	dblanchard
Geoff Cyr	gcyr@rsu20.org
Larry Clement	lclementSES
Leana Seekins	lseekins@rsu20.org
Lynn Redman	lredman@rsu20.org
Marianne DeRaps	mderapsSDHS
Mike Fuller	mfuller@rsu20.org
Rusty Grove	rgrove@rsu20.org
Susan Capwell	scapwell@rsu20.org



Benefits of partnering with SPC

Top Benefits to our CLIENTS:

1. Cooperative Buying

- By definition, is a model that allows a group of buyers with a common interest to pool their buying power in order to negotiate more favorable pricing and better service. SPC's model allows you to pick your preferred vendor!
- SPC's pricing is so strong we pay for our own fee by acquiring prices lower than what you can do on your own.
- We will <u>save you money</u> benefiting from the combined purchasing power of more than 70 clients with over 4,500 devices doing 265 million copies and prints per year (pre-COVID). We purchase approximately 1,200 units annually with 72 million prints out to bid.
- We will *save you time* by preparing your bid, negotiating with vendors/manufacturers, presenting a total bid analysis, and managing the implementation.
- We will *save you frustration*. We manage your contracts for up to five years from the date of installation.

2. Exclusive STARDoc Software

- STARDoc: System for Tracking And Reporting Documents.
- Maps all devices and sets up 'Interactive Live Floor Plans' of all printing devices, showing you a Before and After Upgrade look; provides a visual for all decision makers over the next five years.
- STARDoc studies your printing habits and is able to predict your year-end cost months in advance, before you receive your year-end reconciliation invoice.
- Sets up your next year's budget at the click of a mouse.

3. Simplified Billing Program

- · Removes the confusion out of billing.
- Eliminates variety of invoices from multiple vendors that come monthly and/or quarterly.
- THREE detailed, easy-to-read invoices are sent each year from ONE billing source.
- Reconciles all of your devices at the end of the year; you pay only for what you use; no minimums.

4. Five-Year Equipment Replacement Schedule

- SPC's staff surveys key locations that determine life of existing equipment.
- Specs out new equipment needed: Does not allow vendors to undersize during the bidding process.
- Manages the entire bid process down to the install.

5. Annual Report

- A crucial document that extends the life of your equipment, often getting 8 to 10 years of guaranteed performance! Flags copying trends within your organization such as overusage.
- You get an overview of your current equipment situation, reports associated with copying and printing costs and, if needed, recommendations for addressing situations posing a problem.

6. Vendor Neutral

- SPC does not recommend just one brand; we suggest what's best for you with serviceability in mind.
- We present you with the bid results and offer recommendations, yet the decision is yours to make.

SPC has been serving their clients since 1988, saving millions of dollars along the way.

Based on current actual volumes and CPCs, SPC has generated Annual Savings of \$2 million for all of our clients. That translates into Savings of more than \$10 million over five years!



SPC Values Our Vendors

Overall Benefits to Our Vendors

- Opportunities brought to vendor Over 1,200 units purchased in FY21 running over 72 million prints
- SPC is well respected in the industry
- SPC values our vendors and speaks highly of them to our clients
- National Contracts that are all negotiated with the manufacturers at your disposal

Vendor Benefits Pre-Bid & During the Bid Process:

- Sharing of previous bid results that help you to negotiate with your manufacturers
- On-Site Survey of client requirements including mapping all devices
- Writing of the Five-Year Equipment Replacement Schedule (Bid Specs)
- Vendor Bid Portal: Greatly reduces bid input time; reduces time from bid submission to bid presentation to the clients in our cooperative
- Control of Bid Specs (Not allowing any vendor to underbid or offer discontinued equipment)
- Selling of vendors' 'Value Add' directly to our clients after the bids are in; Client has the right to pay more than low bid, if desired

Vendor Benefits Before & During Installation

- Digital Needs Analysis: Matching up the machine to installation site
- Schedule and coordinate Vendor meeting with Client
- Cover the cost of ESP surge protectors, electrical wiring, computer interface and any unexpected costs
- Manage and audit installation
- Capture final meter reads and close books on old devices & contracts

Vendor Ongoing Support

- · Yearly meter reads
- Simplified Billing: SPC manages billing and payment directly with Client and Vendor
- STARDoc: System for Tracking And Reporting Documents... Manages the budget
- · Annual Reports that flag machines that are being overused and underused thus improving reliability
- Mediating warranty issues in sensitive locations

Why do some vendors hesitate to bid?

- Vendors worry that bidding will reduce their margins
- If word gets out on pricing, they feel that their other customers will call and ask for similar prices
- · Lose control of their account as winning bidder may beat their pricing
- SPC bids are designed to keep specs equal for all, no chance of providing a lesser piece of equipment

SPC manages over 4,500 Photocopiers and Printers
Our relationship with our vendors has never been stronger!



STARDoc Features

Cost Projection by Department or Building

- Allows you to formulate next year's budget as early as December
- Allows you to see the projected usage bill in advance
- Tabulate total budgets and total costs district-wide
- Volume or cost pages allow you to pinpoint specific machines on the floorplans
- Timeline allows you to track historical volume and costs to compare current budget with past years

Map your devices on Floorplans

- Identifies detailed information (IP address, serial number, vendor ID, CPC, consumed volume, toner and service alerts)
- Device Information tab allows easy access to the printer/copier web interface
- Asset Management (Servers, Wireless Access Points, IP Cameras, Projectors, Apple TVs)

Floorplan Administration

- Allows IT and Business Manager to move devices around on floorplan
- Paper trail of device locations after summer break
- Shows Previous Devices, Present Equipment, and Proposed Equipment

Contacts Page

- Control Access and Permissions to STARDoc
- Toggle Email All (Toner Alerts, Service Alerts, Monthly Audits)

Device Listing Page

- Centralized location for detailed information of District's assets
- Exportable device listing to Excel or PDF
- Non-Reporting Device listing for devices that haven't reported for more than two weeks
- Tracks additional non-contracted devices
- IP Addresses and MAC addresses imported automatically
- Strikethrough on machines that have been removed

Monthly Audits

- Monthly Cost Snapshot
- Shows number of devices not reporting to help improve projections accuracy

Last Sync Date

• Shows the last time FM Audit synced for equipment

Over-Budget Report

- Request service history on any machine right through STARDoc.
- Catch overused equipment early, before equipment begins to break down due to overuse.

Five-Year Fleet Management (FYFM)

• Projects out five-year costs for all equipment based on current and past usage

NEW VENDOR CATEGORIES

In the past we had two vendor categories: Cooperative and Uncooperative. In 2021 we added a third category:

Premier: defined as consistently providing ...

- Quality bids to SPC
- Quality service with a four-hour or less average response time
- · Reliable equipment and competitive pricing
- Support to SPC and our mutual clients to resolve concerns
- Current Premier Vendors
 - Budget Document Technologies
 - Konica Minolta Business Solutions
 - National 1927
 - Ricoh USA
 - SymQuest Group

Cooperative: defined as ...

 Providing bids as required but lacking in one or more areas listed above, or they have yet to provide a history of strong support

Uncooperative: defined as ...

- Rarely submitting bids to SPC
- Encourages SPC clients to breach existing contracts and uindermines SPC's bid process

WARRANTY RELIEF FUND

Why is it Needed?

With the recent pandemic, schools and businesses shut down. In FY20 credits owed were around \$389,000. However, your contracts stipulate that any unused service and supplies are to be refunded. While this may seem like good news, what if the vendor is unable or unwilling to repay those funds? Many companies outside of the copier industry are already filing for bankruptcy. SPC's legitimate concern is, what if this hits the copier industry and we can no longer access the funds owed to the client?

Other Concerns:

- Vendor refuses to honor a Warranty
- Equipment is no longer under a vendor Warranty
- Vendor refuses to honor a Service-and-Supply Contract at the agreed-upon pricing.
- Vendor gets sold to a venture capitalist entity or to a risky new owner with limited cash reserves

Purpose:

Since 1989, SPC's goal is to shelter our clients from Industry upheavals. This fund is to set aside monies that can be used by any client, if a need arises.

Funding Source: Initially, \$200,000 no-interest personal loan. To be paid back from two sources...

- Wholesale Trades... For over 10 years these funds have been set aside for warranty replacement units since the industry
 would provide the same cash price with or without the trade.
- Equipment Purchases... 2% of the gross will be set aside with each upgrade.

Who Benefits?

All SPC clients...like any insurance fund, by pooling funds from SPC's entire client base, any losses are eliminated.

WARRANTY RELIEF EQUIPMENT BASE

Why is it Needed?

As with credits owed to clients for unused copies, sometimes equipment needs to be replaced or added but there are no funds in the budget. Rather than relying solely on the Warranty Relief Fund, SPC will have an inventory of high-quality, low-meter copiers and printers to use as replacements or additional equipment as needed at a lower cost to the client than a new machine.

Other Concerns:

- Equipment is no longer under a vendor Warranty
- Vendor refuses to honor a Warranty
- Equipment is damaged by user and not covered under the Warranty

Purpose:

• To replace or add a machine when needed

Who Benefits?

 All SPC clients...by pooling high-quality equipment from past client upgrades, equipment can be replaced with minimal impact on the client