

Specialized Purchasing Consultants

1491 East Side River Road Dummer, NH 03588 (800)750-1538

FY20 Annual Report

Year - End Photocopier Analysis

With projected costs for FY21

Ruth Ellen Vaughn NHSAU 61 - Farmington 35 School Street Farmington, NH 03835



Specialized Purchasing Consultants Inc.Serving Maine, New Hampshire & Vermont since 1988

September 2020

Ruth Ellen Vaughn NHSAU 61 - Farmington 35 School Street Farmington, NH 03835

Skip Tilton President

Corporate Office: 1491 East Side River Road Dummer, NH 03588 (800) 750-1538

VISIT US ON THE WEB: www.spccopypro.com

Dear Ruth Ellen:

We at Specialized Purchasing consultants wish to thank you for your continued confidence in us for the past 12 years. We hope we can continue this relationship for many years to come.

This year's Annual Report provides an overview of last year's reprographic equipment usage and status. We recognize that this was an unusual year and that accurate usage may not be fully reflected. However, it is still good to compare and review to see just how the pandemic has impacted usage. Recommendations have still been made to address any potential problem areas and help to avoid needless down time and improve equipment reliability.

Every year we strive to improve or enhance our services to save our clients time, money, and effort. Hopefully you have been able to benefit from these services, and we hope to continue to offer new services. In fact, one new service is the Client Warranty and Relief Fund. A description of this valuable service is provided in this year's report. We are pleased to continue offering all of our services to you at no additional charge.

We appreciate the opportunity to provide you with the best possible pricing, service, and equipment. We look forward to our meeting. Feel free to share your thoughts and feelings concerning your overall experience with SPC.

Sincerely,

Skip Tilton President

"Protecting Your Copier Interests"

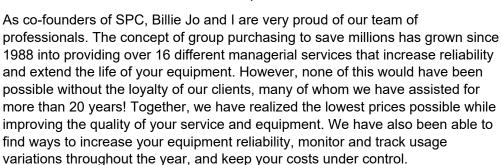
Table Of Contents

Meet Your Team 1
SPC Timeline	. 2
Equipment Health Status	. 4
Aging Equipment Summary	. 5
Non Contracted Devices	
Bar Chart - Annual Black Volume By Location	. 7
Bar Chart - Annual Black Volume Overall	. 8
Average Student to Copy Usage - Black	. 9
Industry Average Copies per Student - Black	10
Bar Chart - Annual Color Volume By Location	11
Bar Chart - Annual Color Volume Overall	12
Average Student to Copy Usage - Color	13
Industry Average Copies per Student - Color	14
Color-to-Total Volume Comparison	15
Usage Profile Service & Supplies	16
Service & Supply Cost Savings	30
Projected Equipment Cost by Building Black	31
Projected Equipment Cost by Building Color	32
Service & Supply Usage Profile by Vendor Black	33
Service & Supply Usage Profile by Vendor Color	34
Reprographic Equipment Assessment	35
Leased Equipment	36
Owned Equipment	38
STARDoc User Names	39
Benefits of Partnering With SPC - Clients	40
Benefits of Partnering With SPC - Vendors	42
STARDoc Features	44
Warranty & Relief Fund	46

Meet Your Team



Skip Tilton, President Billie Jo Tilton, Vice President







Jessica Paradis Accounting Coordinator

Jessica oversees billing, resolving any questions or issues as needed. She is also responsible for setting up lease and purchase transactions.

Alex Webster Operations & Marketing Manager

Alex oversees STARDoc, FM Audit, and equipment upgrades. He also researches and markets current and new SPC tools and services to existing and potential clients.





Pam Weed Client-Vendor Relations

Pam helps to maintain a good working relationship between clients and vendors, especially with regard to equipment reliability. She also oversees equipment upgrades and changes, warranty replacements, endof-year meter collection and billing, and Annual Report scheduling. Pam assists with marketing SPC services to existing and potential clients.

Robert Dutil Information Technology

Bob keeps SPC running by maintaining and updating database processes as well as assisting in updates to SPC's STARDoc website and the creation of code to create the many reports SPC generates to give you the accurate information of your usage.





Jamin Tilton Operations Support

Jamin plays a vital role in performing onsite equipment surveys and installation audits. He assists with contact information updates along with STARDoc and FM Audit updates.

Heidi Tilton Accounting Support

Heidi handles bookkeeping and billing for both clients and vendors, processing payments, and other office support.





Kelly Fortier
Office Support

Our newest team member, Kelly assists with maintaining service & supply contracts, managing equipment trades, and upgrades, bookkeeping and other general office work.



SPC Timeline

1988 Specialized Purchasing Consultants opens its doors

• Began offering equipment at the sales representative's cost with continued cooperative buying power obtaining competitive rates on leases, equipment, and service and supply contracts.

1999 Improved Annual Reports

- Revised Annual Report format to include new charts and tables for more expansive usage and budget detail.
- · Established Student Ratios.

2001 Meter Collection

 Began collecting meter reads directly from client and submitting to vendors via spreadsheet, providing more accurate and consistent billing.

2002 Bond Counsel Review

 Added Bond Counsel Review to ensure any and all funding sources provided legal documentation to meet State statutes and regulations.

2003 Bond Counsel Review of Contracts and Warranties

- Service & Supply Contracts revised to reflect SPC's commitment to managing a client's account for five years
 while allowing the client a 30-day cancel option.
- Warranty revised to protect equipment, guaranteeing service or replacement at no charge, even if a vendor goes out of business.

2012 STARDoc and Simplified Billing Developed and Implemented

- · Live Floor Plans: Allows IT administrators to move devices around on their own floor plans.
- · STARDoc: Helps project out the end of year costs and potential overages.
- Simplified Billing: Designed to eliminate hundreds of invoices and condenses it down to 2 or 3 a year.

2013 STARDoc - Daily Tracking

· Meters gathered daily to track usage

2014 STARDoc - Monthly Audits

· Users can see a monthly snapshot of current usage and estimated projections

2015 STARDoc - Mapping Options and Asset Management

- Allows mapping of other IT devices (Wireless Access Points, IP Cameras, Projectors, VoIP Phones, etc.)
- IT Asset Management tracks all IT purchases, warranty expirations, etc.



SPC Timeline

2018 STARDoc - Improved Pinpointing of Budget and Communications

- · Improved pinpointing of machines projected to go over budget
- · Facilitate communication with your vendor's service manager
- · Request service history on any given printer or copier

2019 STARDoc - Service Histories, Chromebook Bid

- · Mandatory annual fleet service history: Provides data on the overall reliability of the fleet.
- SPC's Chromebook bid allowed organizations to piggyback off our cooperative pricing. Many schools like SAU 67 - Bow and SAU 57 - Salem benefited from this pricing.

2020 Mock Bids - Warranty and Relief Fund

- Mock Bids: allows us to show where a client's pricing would come in without having to go out to bid. This allows them to buy off an existing bid, thus saving time and money.
- Warranty and Relief Fund: Due to the pandemic, there are serious upheavals in the industry. In an effort to cushion our clients, this fund was established. For more information, see the last page of the Annual Report.

2021 SPC Roadmap

- · Major STARDoc facelift. User interface will be more modern.
- · Update Bid Process to simplify bid submission for all of our vendors.
- Five Year Fleet Management (FYFM) Projects out Five Year costs for all equipment based on current and past usage.

Equipment Health Status

Total Number of Machines:	41
Total Black Photocopiers:	18
Total Color Photocopiers:	9
Total Black Network Printers:	9
Total Color Network Printers:	5
Total Removed From Service:	0
# of Units OFF Warranty:	0
# of Units Approaching End of Warranty:	24
# of Units Overused:	0
# of Units Underused:	0
Commencement Date:	08/02/2017
# of Annual Payments Left on Lease:	2
All Warranties and Service Contracts Expire:	06/30/2023
SPC's FM Audit Print Management Software Loaded:	Yes
Printer Contract Signed:	Yes

NOTE: When a machine goes off warranty, it does not mean that the service contract expires. It simply means that if a replacement machine becomes necessary, it may not be at "no charge."

Dear Ruth Ellen,

Because of the change to remote learning in March, COVID-19 had a direct and significant impact on client budgets. Usage was dramatically affected and resulted in a year-end under usage credit of \$2,936.40. While this may seem like a positive – saving money on reprographic expenses – it has actually put a tremendous burden on the vendors as they are starting off the new fiscal year with a deficit. Combine this with other economic strains for the vendors, SPC is concerned, which is why we have developed the Warranty and Relief Fund (see page 46) to protect our clients.

In reviewing the service history report for the district, it looks like KMBS is taking good care of the equipment. The response time is right at the bid requirement of 4 hours. The older machines brought out there and in this report are ones that are owned by the district and were carried forward with the last upgrade done in 2017.

There are substantial cost savings to be incurred with a bid. Based on COVID volume (lower than normal), we estimate \$9,771.74 potential color cost savings with your next upgrade over five years. We can discuss when would be a good time to consider doing your next bid when we meet. Your next upgrade could take place as early as 8-2-2021. We will discuss the pros and cons when we meet.

Sincerely, Skip

Aging Equipment Summary

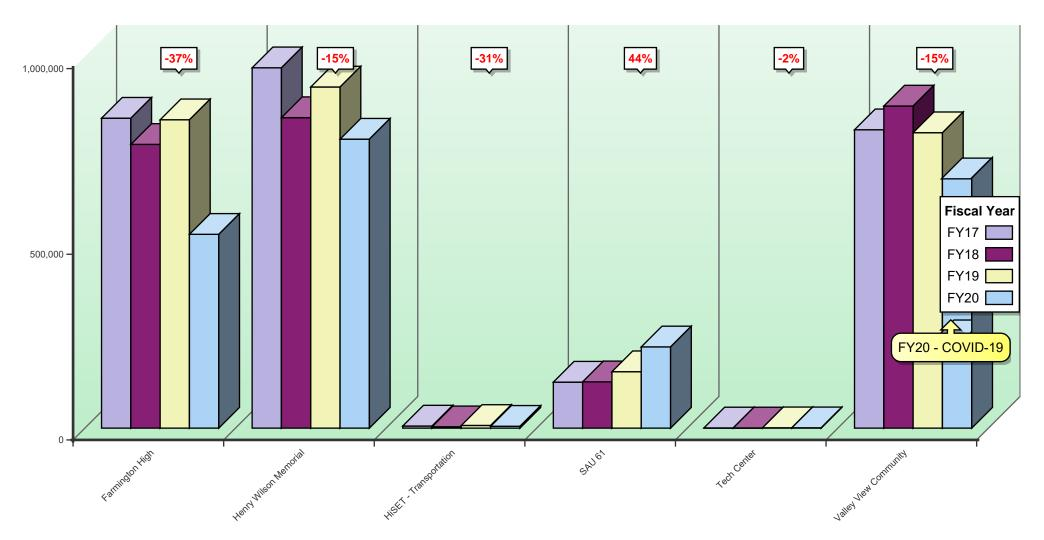
The following equipment is seven or more years from the date they were first offered for sale by the manufacturer. This is a major factor because availability of parts, cost of operation, and warranties all become diminished at 10 years from the Date of Introduction. Usage, age, and service history need to be considered to see if they are due for replacement soon.

				Vendor	
Building	Room	Make/Model	Serial Number	Name	Intro Date
Farmington High	Guidance Office	Konica Minolta BH4700P	A63N011019587	KMBS	04/01/2013
Farmington High	Room 216	Konica Minolta BH4700P	A63N011018552	KMBS	04/01/2013
Farmington High	Special Ed Room 104A	Konica Minolta BHC454	A4FJ011004865	KMBS	07/01/2012
Henry Wilson Memorial	Grades 7-8 Special Ed Room 9	Konica Minolta BHC454	A4FJ011006770	KMBS	07/01/2012
Henry Wilson Memorial	Larry's Office Room 119	Konica Minolta BHC454	A4FJ011007127	KMBS	07/01/2012
Henry Wilson Memorial	Room 127 Library	Konica Minolta BH4700P	A63N011019627	KMBS	04/01/2013
Henry Wilson Memorial	Room 127 Library	Konica Minolta BH4700P	A63N011018550	KMBS	04/01/2013
Henry Wilson Memorial	Room 31 SPED 4-6	Konica Minolta BH454	A61D011002545	KMBS	07/01/2012
SAU 61	Business Office Closet	Konica Minolta BH4700P	A63N011018555	KMBS	04/01/2013
Valley View Community	Guidance	Konica Minolta BH4700P	A63N011019637	KMBS	04/01/2013
Valley View Community	Room 206 Computer Lab	Konica Minolta BH4700P	A63N011018557	KMBS	04/01/2013
Valley View Community	Room 224 Special Ed	Konica Minolta BH754	A55V011000052	KMBS	03/01/2013

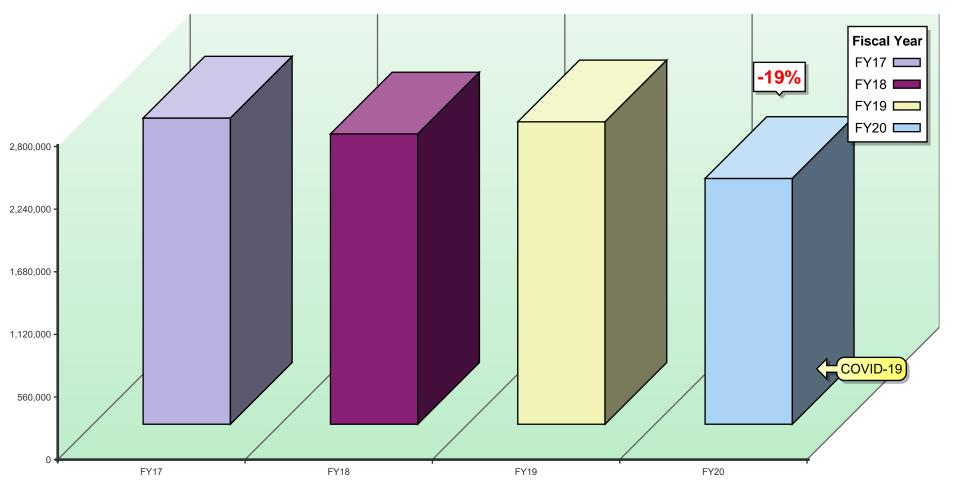
Non-Contracted Devices

	Make - Model	Serial Number	IP Address	Last Update
HP Pro	o 6970	TH74J6Q17C	10.4.0.211	2020-09-08 03:18:18

Annual Black Volume by Location



Annual Black Volume Overall



% amount equals the overall increase or decrease between Previous Year & Current Year

Average Student-to-Copy Usage - Black

Using the projected costs by building as the basis, this table represents the projected average usage and cost per student for each building.

Building Name	Student Population	Annual Volume	Total School Cost*	Annual Copies Per Student	Annual Cost Per Student
Farmington High	249	521,914	\$12,260.93	2,096	\$49.24
Henry Wilson Memorial	294	778,193	\$18,169.41	2,647	\$61.80
HiSET - Transportation	0	4,977	\$131.10	0	\$0.00
SAU 61	0	218,755	\$5,224.33	0	\$0.00
Tech Center	0	904	\$21.78	0	\$0.00
Valley View Community	256	673,562	\$15,692.65	2,631	\$61.30
Totals	799	2,198,305	\$51,500.19	2,751	\$64.46

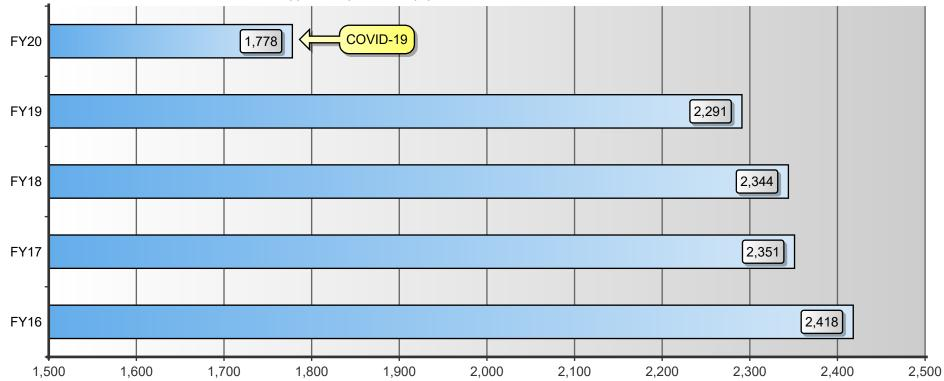
^{*}Total School Cost refers to the cost of Service & Supplies, Paper, and Equipment. See Projected Equipment Costs by Building table later in this report.

Industry Average Copies per Student - Black

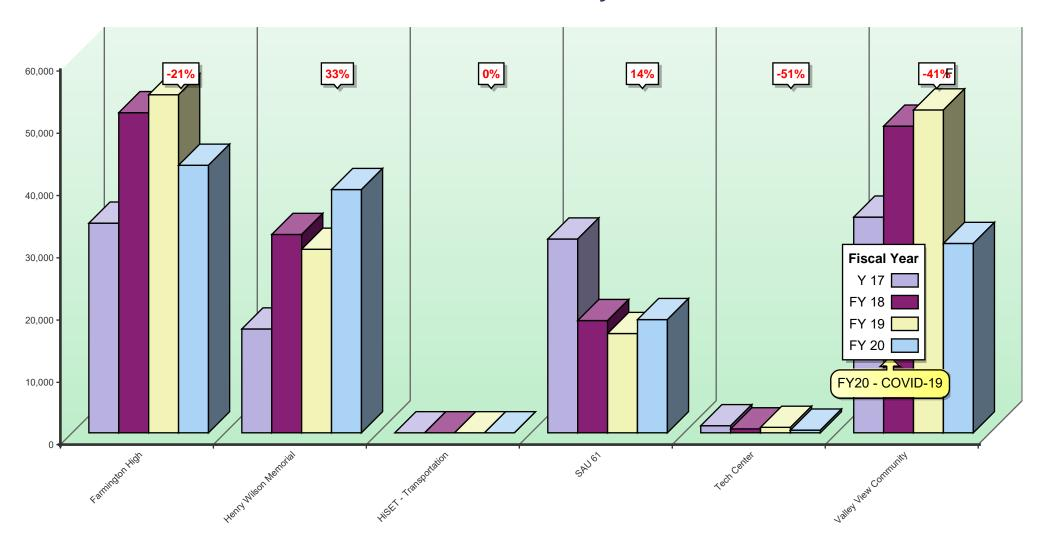
This is an SPC comparison contrasting your district with other client school districts throughout the states of Maine, New Hampshire, and Vermont. By comparing to the Average Student to Copy Usage, this will help you to set up future budgets if student populations increase or decrease within the district or if you plan to build an addition or a new school.

	Total Student	Total Annual	Total	Annual Copies	Annual Cost
	Population	Volume	District Cost*	Per Student	Per Student
All Schools w/Student Populations	74,038	131,634,476	\$3,165,697.18	1,778	\$42.76

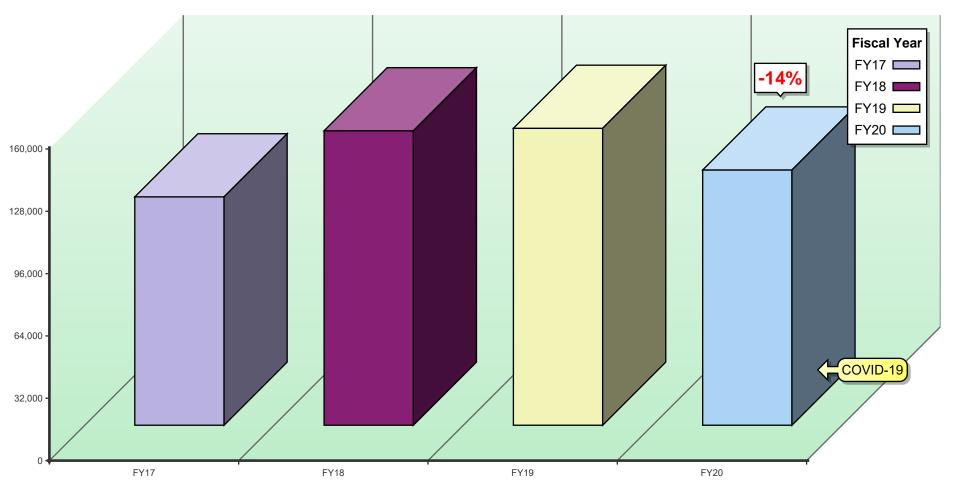
^{*}Total District Cost refers to the cost of Service, Supplies, Paper, and Equipment.



Annual Color Volume by Location



Annual Color Volume Overall



% amount equals the overall increase or decrease between Previous Year & Current Year

Average Student-to-Copy Usage - Color

Using the projected costs by building as the basis, this table represents the projected average usage and cost per student for each building.

Building Name	Student Population	Annual Volume	Total School Cost*	Annual Copies Per Student	Annual Cost Per Student
Farmington High	249	42,967	\$2,274.44	173	\$9.13
Henry Wilson Memorial	294	39,068	\$2,068.69	133	\$7.04
HiSET - Transportation	0	0	\$0.00	0	\$0.00
SAU 61	0	18,183	\$955.33	0	\$0.00
Tech Center	0	428	\$25.32	0	\$0.00
Valley View Community	256	30,407	\$1,597.58	119	\$6.24
Totals	799	131,053	\$6,921.37	164	\$8.66

^{*}Total School Cost refers only to Service & Supplies as Paper and Equipment are included in the previous table for black prints.

Note: STARDoc tool will flag any future high color usage. See page 44 of STARDoc Features. Current industry ratio averages 184 color prints per student per year. Your color volume this year averages 164 per student. Please contact our SPC technical team to provide training to your staff if your usage is too high.

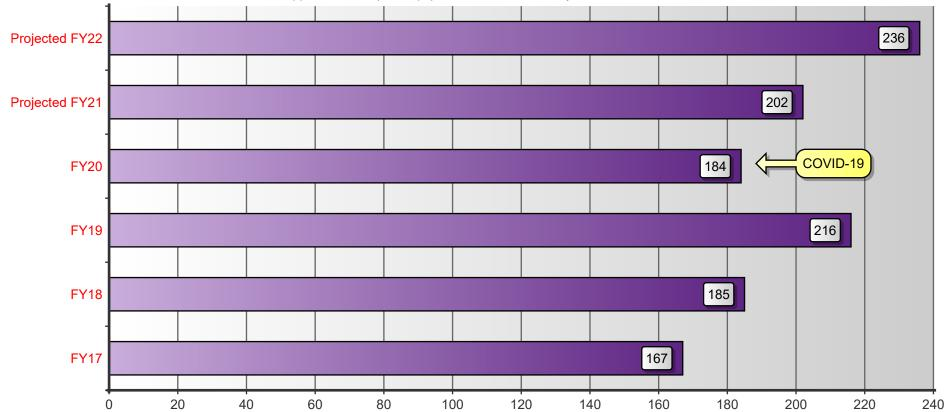
District Wide Black Totals	2,198,305	\$7,751.03
District Wide Color Totals	131,053	\$6,900.29

Industry Average Copies per Student - Color

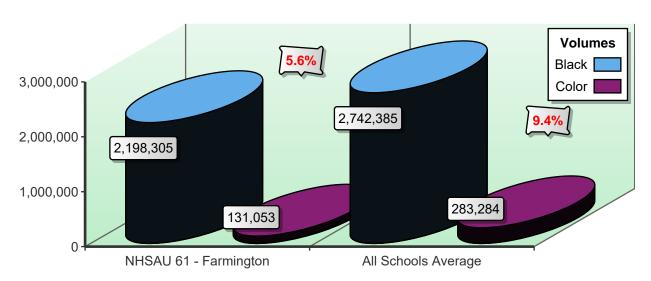
This is an SPC comparison contrasting your district with other client school districts throughout the states of Maine, New Hampshire, and Vermont. By comparing to the Average Student to Copy Usage, this will help you to set up future budgets if student populations increase or decrease within the district or if you plan to build an addition or a new school.

	Total Student Population	Total Annual Volume	Total District Cost*	Annual Copies Per Student	Annual Cost Per Student
All Schools w/Student Populations	74,038	13,597,620	\$725,023.31	184	\$9.79

^{*}Total District Cost refers to the cost of Service, Supplies, and Paper. Equipment is calculated only into the Black Volume.



Color-to-Total Volume Comparison



SPC Analysis

COLOR printing is skyrocketing out of control! A five-year study of 83,000 students across the Tri-State region revealed a rapid increase in the K-12 sector. In fact, in FY19, color printing increased by 19%! Of course FY20 was dramatically different because of COVID-19. Therefore, we should assume that color volume will continue to increase unless the proper controls are put in place. Obviously, some color printing is necessary. However, if color printing is not monitored properly, it could blow up your entire printing budget. The best time to financially achieve the color control goal is when you do your next upgrade. For that recommendation, please review the Health Status page.

SOLUTION: SPC has incorporated into our bids Right-Sized Print Management software that pinpoints the problematic locations and implements tailor-made software that controls your color printing. Instead of forcing the entire organization to change all printing habits, SPC focuses only on problematic locations.

Usage Profile for Service & Supplies

The usage analysis shown here provides an overview of the usage of each piece of equipment currently under contract and monitored by SPC.

Date of Last Upgrade: 08/02/2017

Make-Model/Speed Serial Number/Vendor Machine ID Life / Intro Date Vendor	07/01/2019 Meter	06/30/2020 Meter	FY20 Annual Volume	Cost/Copy Annual Cost	Recommendations
Farmington High					
Admin Main Office					
Konica Minolta BH3301P / 35 PPM A63P015000849 / 9323 8201	5,844	8,182	2,338	\$0.00643 \$15.03	None at this time.
500,000 / 11/2015 Black Network Printer KMBS	0	0	0	\$0.00000 \$0.00	
Admin Main Office					
Konica Minolta BHC458 / 45 PPM A79M011031024 /	36,450	62,808	26,358	\$0.00336 \$88.56	None at this time.
1,000,000 / 08/2016 Color Photocopier	11,505	18,968	7,463	\$0.05238 \$390.91	
KMBS				Ψοσοίο:	
Athletic Office - NOT IN USE					
Konica Minolta BH4020 / 42 PPM A6WD011000701 / 9467 2305	6,988	7,177	189	\$0.00643 \$1.22	None at this time.
1,000,000 / 02/2014 Black Laser MFP KMBS	0	0	0	\$0.00000 \$0.00	

Make-Model/Speed						
Serial Number/Vendor Machine ID			FY20			
Life / Intro Date	07/01/2019	06/30/2020	Annual	Cost/Copy		
Vendor	Meter	Meter	Volume	Annual Cost	Recommendations	
Cafeteria Office						
Konica Minolta BH4020 / 42 PPM A6WD011007250 / 9467 2304	22,793	22,797	4	\$0.00643 \$0.03	None at this time.	
1,000,000 / 02/2014 Black Laser MFP KMBS	0	0	0	\$0.00000 \$0.00		
Guidance Office						
Konica Minolta BH4700P / 50 PPM A63N011019587 / 9323 8213	29,280	39,028	9,748	\$0.00643 \$62.68	7 years from Intro.	
2,000,000 / <mark>04/2013</mark>	0	0	0	\$0.00000		
Black Network Printer KMBS				\$0.00		
Library						
Konica Minolta BH808 / 80 PPM A8KN011003931 / 9479 2395	301,954	397,468	95,514	\$0.00336 \$320.93	None at this time.	
4,000,000 / 06/2016	0	0	0	\$0.00000		
Black Photocopier KMBS				\$0.00		
Library Room 104						
Konica Minolta BHC658 / 65 PPM A79J013000141 / 9479 2398	321,782	419,365	97,583	\$0.00336 \$327.88	None at this time.	
3,000,000 / 05/2017	71,888	104,820	32,932	\$0.05238		
Color Photocopier KMBS				\$1,724.98		

Make-Model/Speed					
Serial Number/Vendor Machine ID			FY20		
Life / Intro Date	07/01/2019	06/30/2020	Annual	Cost/Copy	December dellana
Vendor	Meter	Meter	Volume	Annual Cost	Recommendations
Main Floor Hall South					
Konica Minolta BH3301P / 35 PPM A63P015001458 / 9467 2295	2,335	3,843	1,508	\$0.00643 \$9.70	None at this time.
500,000 / 11/2015 Black Network Printer	0	0	0	\$0.00000 \$0.00	
KMBS				ψ0.00	
Room 106					
Konica Minolta BH4020 / 42 PPM A6WD011007125 / 9467 2292	18,944	32,973	14,029	\$0.00643 \$90.21	None at this time.
1,000,000 / 02/2014	0	0	0	\$0.00000	
Black Laser MFP KMBS				\$0.00	
Room 207 Art					
Konica Minolta BHC3100P / 32 PPM A6DR012104786 / 9467 2293	2,016	2,521	505	\$0.00643 \$3.25	None at this time.
750,000 / 06/2014	1,856	2,421	565	\$0.05898	
Color Network Printer KMBS				\$33.32	
Room 208 Lab					
Konica Minolta BHC3100P / 32 PPM A6DR012104784 / 9467 2291	4,681	5,658	977	\$0.00643 \$6.28	None at this time.
750,000 / 06/2014	3,405	3,819	414	\$0.05898	
Color Network Printer KMBS				\$24.42	

Make-Model/Speed					
Serial Number/Vendor Machine ID			FY20		
Life / Intro Date	07/01/2019	06/30/2020	Annual	Cost/Copy	
Vendor	Meter	Meter	Volume	Annual Cost	Recommendations
Room 210					
Konica Minolta BHC3100P / 32 PPM A6DR012104772 / 9467 2306	17,428	22,668	5,240	\$0.00643 \$33.69	None at this time.
750,000 / 06/2014 Color Network Printer KMBS	2,929	3,720	791	\$0.05898 \$46.65	
Room 212					
Konica Minolta BHC3100P / 32 PPM A6DR012104788 / 9467 2294	9,175	11,398	2,223	\$0.00643 \$14.29	None at this time.
750,000 / 06/2014 Color Network Printer KMBS	1,877	2,668	791	\$0.05898 \$46.65	
Room 216					
Konica Minolta BH4700P / 50 PPM A63N011018552 / 9467 2282	8,420	10,881	2,461	\$0.00643 \$15.82	7 years from Intro.
2,000,000 / <mark>04/2013</mark> Black Network Printer KMBS	0	0	0	\$0.00000 \$0.00	
Special Ed Room 104A					
Konica Minolta BHC454 / 45 PPM A4FJ011004865 / 9342 4563	161,134	164,655	3,521	\$0.00336 \$11.83	8 years from Intro.
1,000,000 / <mark>07/2012</mark> Color Photocopier KMBS	16,558	16,569	11	\$0.05238 \$0.58	

NHSAU 61 - Farmington

Make-Model/Speed Serial Number/Vendor Machine ID Life / Intro Date Vendor	07/01/2019 Meter	06/30/2020 Meter	FY20 Annual Volume	Cost/Copy Annual Cost	Recommendations
Teachers' Room 2nd Floor					
Konica Minolta BH808 / 80 PPM	730,821	990,537	259,716	\$0.00336	None at this time.
A8KN011003836 / 9467 2316				\$872.65	
4,000,000 / 06/2016	0	0	0	\$0.00000	
Black Photocopier				\$0.00	
KMBS					
	Sub	total Black	521,914	\$1,874.04	
	Sub	total Color	42,967	\$2,267.51	

Make-Model/Speed					
Serial Number/Vendor Machine ID			FY20	Cost/Copy	
Life / Intro Date	07/01/2019	06/30/2020	Annual		December della se
Vendor	Meter	Meter	Volume	Annual Cost	Recommendations
Henry Wilson Memorial					
Grades 7-8 Special Ed Room 9					
Konica Minolta BHC454 / 45 PPM A4FJ011006770 / 9342 4566	584,665	602,285	17,620	\$0.00336 \$59.20	8 years from Intro.
1,000,000 / <mark>07/2012</mark>	187,610	189,350	1,740	\$0.05238	
Color Photocopier				\$91.14	
KMBS					
Guidance Office Room 36					
Konica Minolta BHC3100P / 32 PPM	2,413	3,933	1,520	\$0.00643	None at this time.
A6DR012104782 / 9467 6586	5 504	7.040	0.405	\$9.77	
750,000 / 06/2014	5,521	7,946	2,425	\$0.05898	
Color Network Printer KMBS				\$143.03	
KINDS					
Larry's Office Room 119					
Konica Minolta BHC454 / 45 PPM	233,315	235,923	2,608	\$0.00336	8 years from Intro.
A4FJ011007127 / 9342 4898				\$8.76	
1,000,000 / 07/2012	53,009	53,704	695	\$0.05238	
Color Photocopier				\$36.40	
KMBS					
Room 102					
Konica Minolta BHC458 / 45 PPM	129,671	188,836	59,165	\$0.00336	None at this time.
A79M011013976 / 9467 2320				\$198.79	
1,000,000 / 08/2016	50,664	84,872	34,208	\$0.05238	
Color Photocopier				\$1,791.82	
KMBS					

Make-Model/Speed					
Serial Number/Vendor Machine ID			FY20		
Life / Intro Date	07/01/2019	06/30/2020	Annual	Cost/Copy	5
Vendor	Meter	Meter	Volume	Annual Cost	Recommendations
Room 105					
Konica Minolta BH808 / 80 PPM A8KN011003817 / 9479 2399	641,572	957,743	316,171	\$0.00336 \$1,062.33	None at this time.
4,000,000 / 06/2016 Black Photocopier KMBS	0	0	0	\$0.00000 \$0.00	
Room 127 Library					
Konica Minolta BH4700P / 50 PPM A63N011019627 / 9467 2259	13,928	17,981	4,053	\$0.00643 \$26.06	7 years from Intro.
2,000,000 / <mark>04/2013</mark> Black Network Printer KMBS	0	0	0	\$0.00000 \$0.00	
Room 127 Library					
Konica Minolta BH4700P / 50 PPM A63N011018550 / 9467 2260	48,085	64,602	16,517	\$0.00643 \$106.20	7 years from Intro.
2,000,000 / <mark>04/2013</mark> Black Network Printer KMBS	0	0	0	\$0.00000 \$0.00	
Room 128 Copy Center					
Konica Minolta BH808 / 80 PPM A8KN011004174 / 9467 2338	239,704	330,483	90,779	\$0.00336 \$305.02	None at this time.
4,000,000 / 06/2016 Black Photocopier KMBS	0	0	0	\$0.00000 \$0.00	

NHSAU 61 - Farmington

Make-Model/Speed Serial Number/Vendor Machine ID Life / Intro Date Vendor	07/01/2019 Meter	06/30/2020 Meter	FY20 Annual Volume	Cost/Copy Annual Cost	Recommendations	
Room 128 Copy Center						
Konica Minolta BH808 / 80 PPM A8KN011004128 / 9467 2340	558,018	772,510	214,492	\$0.00336 \$720.69	None at this time.	
4,000,000 / 06/2016 Black Photocopier KMBS	0	0	0	\$0.00000 \$0.00		
Room 31 SPED 4-6						
Konica Minolta BH454 / 45 PPM A61D011002545 / 9322 0453	187,250	242,518	55,268	\$0.00336 \$185.70	8 years from Intro.	
1,000,000 / <mark>07/2012</mark> Black Photocopier KMBS	0	0	0	\$0.00000 \$0.00		
	Suk	ototal Black	778,193	\$2,682.54		
	Suk	ototal Color	39,068	\$2,062.39		

Serial Number/Vendor Machine ID Life / Intro Date Vendor	07/01/2019 Meter	06/30/2020 Meter	FY20 Annual Volume	Cost/Copy Annual Cost	Recommendations
HiSET - Transportation	meter	Meter	Volume	Annual Cost	Recommendations
Office					
Konica Minolta BH4020 / 42 PPM A6WD011000551 /	10,829	15,806	4,977	\$0.00643 \$32.00	None at this time.
1,000,000 / 02/2014	0	0	0	\$0.00000	
Black Laser MFP				\$0.00	
KMBS					
	Sub	total Black	4,977	\$32.00	
	Sub	total Color	0	\$0.00	

Make-Model/Speed Serial Number/Vendor Machine ID Life / Intro Date	07/01/2019	06/30/2020	FY20 Annual	Cost/Copy	
Vendor	Meter	Meter	Volume	Annual Cost	Recommendations
SAU 61					
Admin Assistant					
Konica Minolta BH4020 / 42 PPM A6WD011007226 / 9467 2258	23,842	38,839	14,997	\$0.00643 \$96.43	None at this time.
1,000,000 / 02/2014 Black Laser MFP	0	0	0	\$0.00000 \$0.00	
KMBS					
Business Office Closet					
Konica Minolta BH4700P / 50 PPM A63N011018555 / 9467 2296	1,610	1,610	0	\$0.00643 \$0.00	7 years from Intro.
2,000,000 / <mark>04/2013</mark> Black Network Printer	0	0	0	\$0.00000 \$0.00	
KMBS					
Business Office Copy Room					
Konica Minolta BHC658 / 65 PPM A79J013000028 / 9479 2394	140,264	240,503	100,239	\$0.00336 \$336.80	None at this time.
3,000,000 / 05/2017	34,039	52,222	18,183	\$0.05238	
Color Photocopier KMBS				\$952.43	
SPED Director's Office					
Konica Minolta BH4020 / 42 PPM	25,104	54,235	29,131	\$0.00643	None at this time.
A6WD011007225 / 9467 2257	0	0	0	\$187.31	
1,000,000 / 02/2014 Black Laser MFP	0	0	0	\$0.00000 \$0.00	
KMBS				,	

NHSAU 61 - Farmington

Make-Model/Speed Serial Number/Vendor Machine ID Life / Intro Date Vendor	07/01/2019 Meter	06/30/2020 Meter	FY20 Annual Volume	Cost/Copy Annual Cost	Recommendations	
Superintendent's Office						
Konica Minolta BH558 / 55 PPM	86,088	160,476	74,388	\$0.00336	None at this time.	
A9HG011004334 / 9479 2402				\$249.94		
3,000,000 / 02/2017	0	0	0	\$0.00000		
Black Photocopier				\$0.00		
KMBS						
	Sub	total Black	218,755	\$870.49		
	Sub	total Color	18,183	\$952.43		

Serial Number/Vendor Machine ID Life / Intro Date Vendor	07/01/2019 Meter	06/30/2020 Meter	FY20 Annual Volume	Cost/Copy Annual Cost	Recommendations
Tech Center	ineter	meter	volume	Annual Cost	Recommendations
Tech Office Second Floor					
Konica Minolta BHC3110 / 32 PPM	1,375	2,279	904	\$0.00419	None at this time.
A6DT012103553 / 9467 2301				\$3.79	
750,000 / 06/2014	1,507	1,935	428	\$0.05898	
Color Laser MFP				\$25.24	
KMBS					
	Sub	total Black	904	\$3.79	
	Sub	total Color	428	\$25.24	

Make-Model/Speed Serial Number/Vendor Machine ID			FY20			
Life / Intro Date Vendor	07/01/2019 Meter	06/30/2020 Meter	Annual Volume	Cost/Copy Annual Cost	Recommendations	
Valley View Community						
Guidance						
Konica Minolta BH4700P / 50 PPM A63N011019637 / 9323 8202	3,730	5,104	1,374	\$0.00643 \$8.83	7 years from Intro.	
2,000,000 / <mark>04/2013</mark> Black Network Printer KMBS	0	0	0	\$0.0000 \$0.00		
Library						
Konica Minolta BH4020 / 42 PPM A6WD011007248 / 9467 2302	22,641	27,959	5,318	\$0.00643 \$34.19	None at this time.	
1,000,000 / 02/2014 Black Laser MFP KMBS	0	0	0	\$0.00000 \$0.00		
Room 102 Main Office						
Konica Minolta BHC458 / 45 PPM A79M011013525 / 9467 2322	115,868	188,547	72,679	\$0.00336 \$244.20	None at this time.	
1,000,000 / 08/2016 Color Photocopier KMBS	101,129	131,536	30,407	\$0.05238 \$1,592.72		
Room 116						
Konica Minolta BH4020 / 42 PPM A6WD011000695 / 9467 2303	4,110	4,110	0	\$0.00643 \$0.00	None at this time.	
1,000,000 / 02/2014 Black Laser MFP KMBS	0	0	0	\$0.00000 \$0.00		

Make-Model/Speed Serial Number/Vendor Machine ID			FY20		
Life / Intro Date	07/01/2019	06/30/2020	Annual	Cost/Copy	
Vendor	Meter	Meter	Volume	Annual Cost	Recommendations
Room 119 Copy Center					
Konica Minolta BH808 / 80 PPM A8KN011004208 / 9467 2343	510,269	700,227	189,958	\$0.00336 \$638.26	None at this time.
4,000,000 / 06/2016	0	0	0	\$0.00000	
Black Photocopier KMBS	· ·	Ü	· ·	\$0.00	
Room 206 Computer Lab					
Konica Minolta BH4700P / 50 PPM A63N011018557 / 9467 2283	10,657	12,106	1,449	\$0.00643 \$9.32	7 years from Intro.
2,000,000 / <mark>04/2013</mark>	0	0	0	\$0.00000	
Black Network Printer				\$0.00	
KMBS					
Room 224 Special Ed					
Konica Minolta BH754 / 75 PPM	586,288	650,367	64,079	\$0.00336	7 years from Intro.
A55V011000052 / 9342 4253				\$215.31	
4,000,000 / <mark>03/2013</mark>	0	0	0	\$0.00000	
Black Photocopier KMBS				\$0.00	
Taraharal Basin Garand Flags					
Teachers' Room Second Floor Konica Minolta BH808 / 80 PPM	795,876	1,134,581	338,705	\$0.00336	None at this time.
A8KN011004213 / 9467 2342	793,670	1,134,361	330,703	\$1,138.05	None at this time.
4,000,000 / 06/2016	0	0	0	\$0.00000	
Black Photocopier				\$0.00	
KMBS					
	Su	btotal Black	673,562	\$2,288.16	
		btotal Color	30,407	\$1,592.72	
	District Wide		2,198,305	\$7,751.03	
	District Wide				Your Ava Color CBC is \$0.0527
	DISTRICT WIDE	COIDI TOLAIS	131,053	\$6,900.29	Your Avg Color CPC is \$0.0527

Estimated cost savings with your next bid: \$9771.74 over 5 years. Our bids are coming in at an average of \$.03774 with our compensation included.

SPC Service & Supply Cost Savings

These tables compare your equipment cost per copy for service and supplies (black prints or copies only) before becoming an SPC client on 09/01/2008 with your projected cost per copy for the new fiscal year through SPC. Annual Volume represents actual FY 20 black print usage. The second table represents your annual and five-year cost savings compared to your previous cost per copy rate.

BEFORE SPC

Current Volume	Prior CPC	Average Annual Cost
2,198,305	\$0.01761	\$38,712.15

CURRENTLY WITH SPC

Current Volume	Current CPC*	Current Cost	Cost Savings	5 Year Savings
2,198,305	\$0.00353	\$7,760.02	\$30,952.13	\$154,760.67

*This CPC is an average of your copiers and printers together. Your copier cpc is substantially lower than this average.

Today the Cooperative Buying of SPC has netted annual cost savings, on average, of \$30,952.13 x 12 years as a Client = \$371,425.61 Cost Savings!

Projected Equipment Costs by Building - Black

This table represents projected expenses for BLACK prints or copies by building based on recent activity. Approximate current paper case costs and averaged current annual lease payment are figured in to provide budget information for the <u>upcoming fiscal year</u>.

Building	Projected Black Volume	Projected Black Usage Cost	Approximate Paper Cost	Average Annual Equipment Cost	Total Proj Black Usage Cost
Farmington High	521,914	\$1,879.65	\$2,818.34	\$7,562.94	\$12,260.93
Henry Wilson Memorial	778,193	\$2,690.55	\$4,202.24	\$11,276.62	\$18,169.41
HiSET - Transportation	4,977	\$32.10	\$26.88	\$72.12	\$131.10
SAU 61	218,755	\$873.12	\$1,181.28	\$3,169.93	\$5,224.33
Tech Center	904	\$3.80	\$4.88	\$13.10	\$21.78
Valley View Community	673,562	\$2,294.98	\$3,637.23	\$9,760.44	\$15,692.65
Total	2,198,305	\$7,774.20	\$11,870.85	\$31,855.15	\$51,500.19

SPC Equipment Bids:

Presently our bids are coming in between 12% to 17% of Retail, while the current Salesman's Cost is 50% of Retail.

For Example: A 95-CPM Konica Minolta Bizhub 958 RADF Duplex Finisher 3-Hole Punch CIF-Print-Color Scan-Hard Drive for Secure Print with a Retail Cost of \$45,640 is coming in at \$7,342...16% of Retail! Our prices are negotiated with and supported directly by the manufacturer.

Projected Equipment Costs by Building - Color

This table represents projected expenses for COLOR prints or copies by building based on recent activity. Current paper case costs and current annual lease payment are NOT figured in to this table, as they are covered in the Black prints report.

Building	Projected Color Volume	Service & Supply Cost	
Farmington High	42,967	\$2,274.44	
Henry Wilson Memorial	39,068	\$2,068.69	
HiSET - Transportation	0	\$0.00	
SAU 61	18,183	\$955.33	
Tech Center	428	\$25.32	
Valley View Community	30,407	\$1,597.58	
Total	131,053	\$6,921.37	

Service & Supply Usage Profile by Vendor - Black

This table represents actual expenses for BLACK prints or copies by vendor for the current year along with projected service & supply expenses for the upcoming fiscal year. Under SPC's new Simplified Billing Program, SPC will invoice you directly for 50% of the Projected Annual Volume in July and January, and then reconcile based on actual usage in June. Cost per copy typically increases by 5% or CPI annually, whichever is less. Current year's increase is 0.03%.

		Annual	FY20		FY21	Projected
Vendor	Equipment Type	Volume	Cost/Copy	Total Cost	Cost/Copy	Cost
Konica-Minolta Business Solutions	Black Laser MFP	68,645	\$0.00643	\$441.39	\$0.00645	\$442.76
Konica-Minolta Business Solutions	Black Network Printer	39,448	\$0.00643	\$253.65	\$0.00645	\$254.44
Konica-Minolta Business Solutions	Black Photocopier	1,699,070	\$0.00336	\$5,708.88	\$0.00337	\$5,725.87
Konica-Minolta Business Solutions	Color Laser MFP	904	\$0.00419	\$3.79	\$0.00420	\$3.80
Konica-Minolta Business Solutions	Color Network Printer	10,465	\$0.00643	\$67.29	\$0.00645	\$67.50
Konica-Minolta Business Solutions	Color Photocopier	379,773	\$0.00336	\$1,276.04	\$0.00337	\$1,279.84
	Total	2,198,305	\$0.00353	\$7,751.03	\$0.00354	\$7,774.20

Service & Supply Usage Profile by Vendor - Color

This table represents actual and projected expenses for COLOR prints or copies by vendor for the current and next fiscal year. Under SPC's new Simplified Billing Program, SPC will invoice you directly for 50% of the Projected Annual Volume in July and January, and then reconcile based on actual usage in June. Cost per copy typically increases by 5% or CPI annually, whichever is less. Current year's increase is 0.03%.

Vendor	Equipment Type	Annual Volume	FY20 Cost/Copy	Total Cost	FY21 Cost/Copy	Projected Cost
Konica-Minolta Business Solutions	Color Laser MFP	428	\$0.05898	\$25.24	\$0.05916	\$25.32
Konica-Minolta Business Solutions	Color Network Printer	4,986	\$0.05898	\$294.07	\$0.05916	\$294.97
Konica-Minolta Business Solutions	Color Photocopier	125,639	\$0.05238	\$6,580.97	\$0.05254	\$6,601.07
	Total	131,053	\$0.05265	\$6,900.29	\$0.05281	\$6,921.37

Reprographic Equipment Assessment

This chart provides the status of your equipment and details of your current lease, if any.*

Total Number of Units	41
Total Number of Units on Lease	36
Total Number of Units Owned	5
Lease Company	Norway Savings Bank
Lease Start Date	08/02/2017
Lease End Date	08/01/2022
Term	5 years
Annual Payment usually due on 8/1	\$31,855.15
Remaining Payments	2

^{*}The determination on the lease has no bearing on Service & Supply and Warranty Contracts.

Leased Equipment

Building	Make/Model	Serial Number
Farmington High	Konica Minolta BH4700P	A63N011018552
Farmington High	Konica Minolta BH4700P	A63N011019587
Farmington High	Konica Minolta BH3301P	A63P015000849
Farmington High	Konica Minolta BH3301P	A63P015001458
Farmington High	Konica Minolta BHC3100P	A6DR012104772
Farmington High	Konica Minolta BHC3100P	A6DR012104784
Farmington High	Konica Minolta BHC3100P	A6DR012104786
Farmington High	Konica Minolta BHC3100P	A6DR012104788
Farmington High	Konica Minolta BH4020	A6WD011000701
Farmington High	Konica Minolta BH4020	A6WD011007125
Farmington High	Konica Minolta BH4020	A6WD011007250
Farmington High	Konica Minolta BHC658	A79J013000141
Farmington High	Konica Minolta BHC458	A79M011031024
Farmington High	Konica Minolta BH808	A8KN011003836
Farmington High	Konica Minolta BH808	A8KN011003931
Henry Wilson Memorial	Konica Minolta BH4700P	A63N011018550
Henry Wilson Memorial	Konica Minolta BH4700P	A63N011019627
Henry Wilson Memorial	Konica Minolta BHC3100P	A6DR012104782
Henry Wilson Memorial	Konica Minolta BHC458	A79M011013976
Henry Wilson Memorial	Konica Minolta BH808	A8KN011003817
Henry Wilson Memorial	Konica Minolta BH808	A8KN011004128
Henry Wilson Memorial	Konica Minolta BH808	A8KN011004174
HiSET - Transportation	Konica Minolta BH4020	A6WD011000551
SAU 61	Konica Minolta BH4700P	A63N011018555
SAU 61	Konica Minolta BH4020	A6WD011007225
SAU 61	Konica Minolta BH4020	A6WD011007226
SAU 61	Konica Minolta BHC658	A79J013000028
SAU 61	Konica Minolta BH558	A9HG011004334
Tech Center	Konica Minolta BHC3110	A6DT012103553
Valley View Community	Konica Minolta BH4700P	A63N011018557
Valley View Community	Konica Minolta BH4700P	A63N011019637
Valley View Community	Konica Minolta BH4020	A6WD011000695

Building	Make/Model	Serial Number
Valley View Community	Konica Minolta BH4020	A6WD011007248
Valley View Community	Konica Minolta BHC458	A79M011013525
Valley View Community	Konica Minolta BH808	A8KN011004208
Valley View Community	Konica Minolta BH808	A8KN011004213

Owned Equipment

Building	Make/Model	Serial Number
Farmington High	Konica MinoltaBHC454	A4FJ011004865
Henry Wilson Memorial	Konica MinoltaBHC454	A4FJ011006770
Henry Wilson Memorial	Konica MinoltaBHC454	A4FJ011007127
Henry Wilson Memorial	Konica MinoltaBH454	A61D011002545
Valley View Community	Konica MinoltaBH754	A55V011000052

STARDoc User Names

Name	User Name
Barbara Gardner	bgardner@sau61.org
Diana Jansen	djansen@sau61.org
Donald Bansfield	dbansfield@sau61.org
Janna Mellon	jmellon@sau61.org
Jennifer Lowton	jlowton@sau61.org
Matthew Costanguay	mcostanguay@sau61.org
Matthew Johnson	mjohnson@sau61.org
Paul Roberts	proberts@sau61.org
Ruth-Ellen Vaughn	rvaughn@sau61.org
Sharon Langis	slangis@sau61.org
Sheryl Olstad	solstad@sau61.org
Traci Cameron	tcameron@sau61.org



Benefits of partnering with SPC

Top Benefits to our CLIENTS:

1. Cooperative Buying

By definition, is a model that allows a group of buyers with a common interest to pool their buying power in order to negotiate more favorable pricing and better service. SPC's model allows you to pick your preferred vendor!

- SPC's pricing is so strong **we pay for our own fee** by acquiring prices lower than what you can do on your own.
- We will <u>save you money</u> benefiting from the combined purchasing power of more than 63 clients with over 3,700 devices doing more than 155 million copies and prints per year. We purchase approximately 1,100 units annually with 80 million prints out to bid!
- We will <u>save you time</u> by preparing your bid, negotiating with vendors/manufacturers, presenting a total bid analysis, and managing the implementation.
- We will <u>save you frustration</u>. We manage your contracts for up to five years from the date of installation.

2. Exclusive STARDoc Software

- STARDoc: System for Tracking And Reporting Documents.
- Maps all devices and sets up 'Interactive Live Floor Plans' of all printing devices, showing
 you a Before and After Upgrade look; provides a visual for all decision makers over the next
 five years.
- STARDoc studies your printing habits and is able to predict your year-end-cost months in advance before you receive your year-end reconciliation invoice.
- Sets up your next year's budget at the click of a mouse.

3. Simplified Billing Program

- Removes the confusion out of billing.
- Eliminates variety of invoices from multiple vendors that come annually and/or quarterly.
- TWO invoices are sent each year from ONE billing source.
- Reconciles all of your devices at the end of the year: You pay only for what you use; no minimums.



Benefits of partnering with SPC

4. Five-Year Equipment Replacement Schedule

- SPC's staff surveys key locations that determine life of existing equipment.
- Specs out new equipment needed: Does not allow vendors to undersize during the bidding process.
- Manages the entire bid process down to the install.

5.Annual Report

- A crucial document that extends the life of your equipment, often getting 8 to 10 years of guaranteed performance! Flags copying trends within your organization such as over usage.
- You get an overview of your current equipment situation, reports associated with copying and printing costs and, if needed, recommendations for addressing situations posing a problem.

6. Vendor Neutral

- SPC does not recommend just one brand; we suggest what's best for you with serviceability in mind
- We present you with the bid results and offer recommendations, yet the decision is yours to make.

SPC has been serving their clients since 1989, saving millions of dollars along the way.

Based on current actual volumes and CPCs, SPC has generated Annual Savings of more than \$2 million for all of our clients. That translates into Savings of more than \$10 million over five years!



SPC Values Our Vendors

Overall Benefits to our VENDORS

- Opportunities brought to you Over 1,100 units purchased annually running over 80 million prints!
- SPC is well respected in the industry.
- SPC values our vendors and speaks highly of them to our clients.
- National Contracts that are all negotiated with the manufacturers at your disposal

Vendor Benefits Pre-Bid & During the Bid Process

- Sharing of previous bid results that help you to negotiate with your manufacturers.
- On-Site Survey of client requirements including mapping all devices.
- Writing of the Five-Year Equipment Replacement Schedule (Bid Specs).
- Controls the Bid Specs (Not allowing any vendor to underbid or offer discontinued equipment).
- A chance to sell your 'Value Add' directly to our clients after the bids are in. Customer has
 the right to pay more than low bid.

Vendor Benefits Before & During Installation

- Digital Needs Analysis: Matching up the machine to installation site.
- Schedule and coordinate Vendor meeting with Client.
- Cover the cost of ESP surge protectors, electrical wiring, computer interface and any unexpected cost!
- Manage installation.
- · Audit installation.
- · Capture final meter reads for old contracts...
- Close books on old devices & contracts...



SPC Values Our Vendors

Vendor Ongoing Support

- Yearly meter reads.
- Simplified Billing: SPC collects service funds for the Vendor.
- Collection of all meter reads annually and reconciling them with the Client and Vendor.
- STARDoc: System for Tracking And Reporting Documents... Manages the budget.
- Annual Reports that flag machines that are being overused and underused thus improving reliability.
- Mediating warranty issues in sensitive locations.

Why do some vendors hesitate to bid?

- Vendors worry that bidding will reduce their margins.
- If word gets out on pricing, they feel that their other customers will call and ask for similar prices.
- Lose control of their account as winning bidder may beat their pricing.
- SPC bids are designed to keep specs equal for all, no chance of providing a lesser piece of equipment.

SPC manages over 3,700 pieces of equipment;

Our relationship with our vendors has never been stronger!



STARDoc Features

Cost Projection by Department or Building

- Allows you to formulate next year's budgets as early as December
- Allows you to see the projected usage bill in advance
- Tabulate total budgets and trotal costs district wide
- Volume or cost pages allow you to pinpoint specific machines on the floor plans
- Timeline allowing you to go back to see how your budget compares to previous years

Map your devices on Floorplans

Who Benefits? Business Manager, IT

- Identifies detailed information (IP address, serial number, vendor ID, CPC, consumed volume, toner and service alerts)
- Device information tab will allow you to easily access the web interface of the printer/copier
- Identifies detailed information (IP address, serial number, vendor ID, CPC, consumed volume, toner and service alerts)
- Non-reporting device listing for devices that haven't reported for more than 2 weeks
- Asset Management (Servers, Wireless Access Points, IP Cameras, Projectore, Apple TVs

Floorplan Administration

Who Benefits? Business Manager and IT

- Allows IT and Business Manager to move devices around on Floorplan
- Paper trail of device locations after summer break
- Will show Previous Devices, Present Equipment, and Proposed Equipment

Contacts Page

Who Benefits? Business Manager and IT

- Control Access and Permissions to STARDoc
- Toggle Email all (Toner, Service Monthly Audits)



STARDoc Features

Device Listing Page

- · Centralized location for detailed information of District's assets
- Exportable device listing to Excel or PDF
- · Tracks additional non-contract devices
- IP Addresses and MAC addresses automatically imported
- Strikethrough on machines that have been removed

Monthly Audits

Who Benefits? Business Manager and Superintendent

- Monthly Cost Snapshot
- · Shows amount of devices not reporting to help improve accuracy of projections

Timeline

Who Benefits? Business Manager

Track historical volume and cost per building

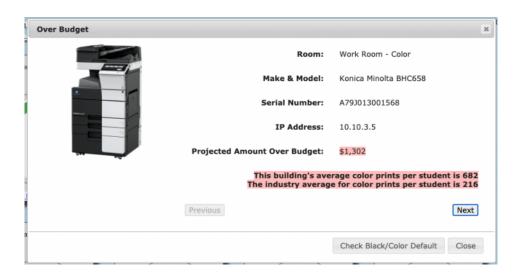
Last Sync Date

Who Benefits? IT Manager

Shows the last time that FMAudit synced for that client

Over-Budget Report

- Request service history on any machine right through STARDoc.
- Catch overused equipment early, before equipment begins to break down due to overuse.



SPC'S CLIENT WARRANTY AND RELIEF INSURANCE FUND

AVAILABLE IMMEDIATELY!

WHY IS IT NEEDED?

With the recent pandemic, schools and businesses shut down. We are now seeing massive credits overall owed in the vicinity of \$389,820.78!* However, your contracts stipulate that any unused service and supplies are to be refunded. While this may seem like good news to our clients, what if the vendor is unable or unwilling to repay those funds? Many companies outside of the copier industry are already filing for bankruptcy. SPC's legitimate concern is, what if this hits the Copier Industry and we can no longer access the funds owed to the client?

OTHER CONCERNS:

- · Vendor refuses to honor a Warranty
- · Equipment is no longer under a vendor Warranty
- Vendor refuses to honor a Service-and-Supply Contract at the agreed-upon pricing.
- Vendor gets sold to a venture capitalist entity or to a risky new owner with limited cash reserves

PURPOSE:

Since 1989, SPC's goal is to shelter our clients from Industry upheavals. This fund is to set aside monies that can be used by any client, if a need arises.

Funding Source: Initially, \$200,000 no-interest personal loan. To be paid back from two sources...

- Wholesale Trades... For over 10 years these funds have been set aside for warranty replacement units since the industry would provide the same cash price with or without the trade.
- Equipment Purchases... 2% of the gross will be set aside with each upgrade.

WHO BENEFITS:

All SPC clients...like any insurance fund, by pooling funds from SPC's entire client base, any losses are eliminated.

*CREDITS ANTICIPATED JUNE 3	0, 2020	
A-COPI (Owned by Visual Edge)		(\$77,605.18)
AXIS		(\$16,858.50)
BUDGET		(\$20,200.73)
CANON		(\$31,240.99)
KMBS		(\$154,659.88)
NATIONAL		(\$38,961.67)
OSV (Owned by Visual Edge)		(\$64,920.06)
RICOH		(\$3,432.44)
SYMQUEST (Owned by KMBS)		(\$11,027.80)
XEROX		(\$913.53)
	TOTAL UNUSED	(\$389,820.78)